UNITED STATES DISTRICT COURT NORTHERN DISTRICT OF FLORIDA TALLAHASSEE DIVISION

Common Cause Florida, FairDistricts
Now, Florida State Conference of the
National Association for the
Advancement of Colored People
Branches, Cassandra Brown, Peter
Butzin, Charlie Clark, Dorothy InmanJohnson, Veatrice Holifield Farrell,
Brenda Holt, Rosemary McCoy, Leo R.
Stoney, Myrna Young, and Nancy
Ratzan,

Plaintiffs,

v.

Cord Byrd, in his official capacity as Florida Secretary of State,

Defendant.

Case No. 4:22-cv-109-AW-MAF

DECLARATION OF ALVIN LI IN SUPPORT OF PLAINTIFFS' PROPOSED DEPOSITION TOPICS AND QUESTION

ALVIN LI hereby declares under penalty of perjury pursuant to 28 U.S.C. § 1746 as follows:

1. I am admitted in this action *pro hac vice* and an attorney at Patterson Belknap Webb & Tyler LLP, attorneys for Plaintiffs in the above-captioned action. I submit this declaration in further support of Plaintiffs' proposed deposition questions and topics.

- 2. Attached as **Exhibit 1** is a true and correct copy of Order 4, *Black Voters Matter Capacity Building Inst., Inc. v. Byrd*, No. 2022-CA-666 (Fla. 2d Cir. Ct. Oct. 27, 2022).
- 3. Attached as **Exhibit 2** is a true and correct copy of excerpts of a transcript of a hearing of the Florida Senate Committee on Reapportionment, from April 19, 2022. The Plaintiffs commissioned transcripts of the public hearings and produced them to the Defendant.
- 4. Attached as **Exhibit 3** is a true and correct copy of excerpts of a transcript of a hearing of the Florida House Committee on Reapportionment, from April 19, 2022. The Plaintiffs commissioned transcripts of the public hearings and produced them to the Defendant.
- 5. Attached as **Exhibit 4** is a true and correct copy of a notarized affidavit signed by a licensed process server stating that he served Plaintiffs' Subpoena to Testify at a Deposition to Adam Foltz on February 24, 2023.
- 6. Attached as **Exhibit 5** is a true and correct copy of a notarized affidavit signed by a licensed process server stating that he served Plaintiffs' Subpoena to Testify at a Deposition to Thomas M. Bryan on April 17, 2023.

- 7. Attached as **Exhibit 6** is a true and correct copy of the Expert Report of Matthew Barreto, Ph.D. and Kassra A.R. Oskooii, Ph.D., dated April 3, 2023. Plaintiffs served a copy of this report on the Defendant on April 3, 2023.
- 8. Attached as **Exhibit 7** is a true and correct copy of excerpts of a transcript of a hearing to the Florida House Redistricting Committee, dated February 25, 2022. The Plaintiffs commissioned transcripts of the public hearings and produced them to the Defendant.
- 9. Attached as **Exhibit 8** is a true and correct copy of email correspondence between Ryan Newman and Robert Popper. Judicial Watch produced this email to the Plaintiffs.
- 10. Attached as **Exhibit 9** is a true and correct copy of a letter from Ryan Newman to Tyler Sirois, dated February 18, 2022. This document was obtained through a public records request made by American Oversight, a nonprofit government oversight organization located in Washington, D.C.
- 11. Attached as **Exhibit 10** is a true and correct copy of a draft of the letter from Ryan Newman to Tyler Sirois, dated February 18, 2022. This document was obtained through a public records request made by American Oversight, a nonprofit government oversight organization located in Washington, D.C.

- 12. Attached as **Exhibit 11** is a true and correct copy of an email that contains a memorandum from Ray Rodrigues regarding the Congressional Map Submission from Governor DeSantis. Defendant produced this document to the Plaintiffs with bates numbering EOG Prod_2900-2901.
- 13. Attached as **Exhibit 12** is a true and correct copy of veto memorandum from general counsel for Executive Office of Gov. DeSantis, Ryan Newman. Defendant produced this document to the Plaintiffs with bates numbering EOG Prod 2732-2738.
- 14. Attached as **Exhibit 13** is a true and correct copy of excerpts of a transcript of a hearing of the Florida Senate Committee on Reapportionment, from September 20, 2021. The Plaintiffs commissioned transcripts of the public hearings and produced them to the Defendant.
- 15. Attached as **Exhibit 14** is a true and correct copy of memorandum from Senate President Wilton Simpson and House Speaker Sprowls, dated March 29, 2022. Defendant produced this document to the Plaintiffs with bates numbering EOG Prod_0749.
- 16. Attached as **Exhibit 15** is a true and correct copy of excerpts of a transcript of a hearing of the House Congressional Redistricting Subcommittee,

dated February 18, 2022. The Plaintiffs commissioned transcripts of the public hearings and produced them to the Defendant.

- 17. Attached as **Exhibit 16** is a true and correct copy of excerpts of a transcript of a hearing of the House Session, dated April 21, 2022. The Plaintiffs commissioned transcripts of the public hearings and produced them to the Defendant.
- 18. Attached as **Exhibit 17** is a true and correct copy of memorandum from House Speaker Sprowls to House, dated February 25, 2022. The Plaintiffs received this document as part of third party production from State Democratic Lawmakers with bates numbering ALEXANDER 000324. Those lawmakers also made the same productions to the Defendant in the state court matter cited above.
- 19. Attached as **Exhibit 18** is a true and correct copy of excerpts of a transcript of a hearing of the House Session, dated April 20, 2022. The Plaintiffs commissioned transcripts of the public hearings and produced them to the Defendant.
- 20. Attached as **Exhibit 19** is a true and correct copy of email correspondence between counsel for the Plaintiffs and counsel for Adam Foltz, confirming that Mr. Foltz's deposition will be governed by the same parameters as J. Alex Kelly's deposition.

21. Attached as **Exhibit 20** is a true and correct copy of email correspondence between counsel for the Plaintiffs and counsel for Thomas Bryan, confirming that Mr. Bryan's deposition will be governed by the same parameters as J. Alex Kelly's deposition.

Dated:

May 19, 2023

New York, New York

Alvin Li

EXHIBIT 1

IN THE CIRCUIT COURT OF THE SECOND JUDICIAL CIRCUIT, IN AND FOR LEON COUNTY, FLORIDA

BLACK VOTERS MATTER CAPACITY BUILDING INSTITUTE, INC., et al.,

Plaintiffs.

Case No. 2022-CA-000666

٧.

CORD BYRD, in his official capacity as Florida Secretary of State, et al.,

Defendants.		

ORDER ON MOTION FOR PROTECTIVE ORDER PREVENTING DEPOSITIONS OF INDIVIDUAL LEGISLATORS AND STAFF

This case came on for hearing on October 20, 2022, on a motion for protective order filed on behalf of six legislators¹ and five current and former legislative staff members² (the "Individual Legislators and Staff"), all non-parties who have been noticed by Plaintiffs for videotaped depositions. Upon consideration of the Motion, responses, replies, and the presentations by counsel, the Court hereby finds as follows:

In this case, Plaintiffs bring constitutional challenges to the congressional district map passed by the Legislature as Senate Bill 2-C on April 21, 2022, and signed by the Governor on April 22, 2022. Ch. 2022-265, Laws of Fla. As part of their discovery, Plaintiffs are seeking to depose the Individual Legislators and Staff to gain insight into the drawing of the

¹ Speaker Chris Sprowls; Representatives Thomas Leek and Tyler Sirois; and Senators Ray Rodrigues, Aaron Bean, and Jennifer Bradley

² Mathew Bahl (Chief of Staff to Speaker Sprowls), Leda Kelly (former Staff Director, House Redistricting Committee), Jason Poreda (Chief Map Drawer, House Redistricting Committee), Jay Ferrin (Staff Director, Senate Committee on Reapportionment), and Thomas Justin Eichermuller (Legislative Analyst, Senate Committee on Reapportionment)

congressional district map. The Individual Legislators and Staff seek a protective order preventing their deposition in this case under the legislative privilege³ and the apex doctrine (Fla. R. Civ. P. 1.280(h)).

Legislative Privilege

In League of Women Voters of Fla. v. Fla. House of Representatives, 132 So. 3d 135, 138 (Fla. 2013) ("Apportionment IV"), the Florida Supreme Court "decide[d] for the first time that Florida should recognize a legislative privilege founded on the constitutional principle of separation of powers" in a case arising from last decade's redistricting. The Court found the privilege exists but is "not absolute and may yield to a compelling, competing interest." Id. at 143. The Court also found that the "compelling interest in [that] case [was] ensuring compliance with article III, section 20(a), which specifically outlaws improper legislative 'intent' in the congressional reapportionment process." Id. at 147. It also held that the case presented "a compelling competing interest against application of an absolute legislative privilege." Id. at 150. Finally, the trial court's balancing approach that the "legislators and legislative staff members may assert a claim of legislative privilege at this stage of the litigation only as to any questions... revealing their thoughts or impressions or the thoughts or impressions shared with legislators by staff or other legislators, but may not refuse to

³ *League of Women Voters of Fla. v. Fla. House of Representatives*, 132 So. 3d 135, 138 (Fla. 2013) ("*Apportionment IV*"). The parties agreed at the hearing that this Court is bound by the majority ruling in *Apportionment IV* (to the extent that it may apply in this case), and that the language used in the Individual Legislators and Staff's motion and argument regarding any alleged errors in that opinion are solely to preserve the issue for appeal.

testify...concerning any other information or communications pertaining to the...reapportionment process" was adopted by the Court. *Id.* at 154.

In this case, Plaintiffs have alleged that the Governor (through his staff) drew the congressional district map that was ultimately enacted into law. Compl. at ¶ 74-76. See also, Pl.'s Opp'n to Third-Parties' Mot. for Protective Order Ex. 6. They have alleged that the map violates the Fair Districts Amendment. See, Fla. Const. art III sect. 20. Accordingly, they seek to depose the Individual Legislators and Staff about the reapportionment mapdrawing process as was done under Apportionment IV. The Individual Legislators and Staff argue that this case differs from the trial posture seen in Apportionment IV in that Plaintiffs have conducted no 3rd party discovery to date.4 This Court will note the only real difference between this case and the trial posture addressed in Apportionment IV is that the Office of the Governor is now alleged to be the conduit through which the alleged partisan political organizations and political consultants are reaching the legislators. See, e.g. Pl.'s Notice of Supplemental Ex. 9., Pl.'s Opp'n to Third-Parties' Mot. for Protective Order Ex. 6., and Compl. at ¶ 77. Any directed sequence of discovery appears to give this Court unfettered discretion in controlling the application of the privilege. While this Court has great concerns about allowing Plaintiffs to intrude into the internal processes of a separate coequal branch of government, the binding precedent of Apportionment IV provides little relief to the Individual Legislators and Staff other than

⁴ Plaintiffs are seeking to depose a member of the Governor's staff which is subject to a separate motion in this case. *See*, Governor and J. Alex Kelly's Mot. to Quash & for Protection from Subpoena Duces Tecum for Dep.

protection from revealing their thoughts or impressions or the thoughts or impressions shared with legislators by staff or other legislators.⁵

Apex Doctrine

Several of the Individual Legislators and Staff have also asserted that the apex doctrine shields them from deposition. See, Fla. R. Civ. P. 1.280(h). These individuals include Speaker of the House Chris Sprowls, President Pro Tempore of the Florida Senate Aaron Bean, Chair of the Select Committee on Congressional Reapportionment Senator Jennifer Bradley, Chair of the House Congressional Redistricting Subcommittee Tyler Sirois, Chair of the House Redistricting Committee Thomas J. Leek, Chair of the Committee on Reapportionment Senator Ray Rodrigues, and Chief of Staff to the Speaker of the House Mathew Bahl. Each of them has submitted an affidavit attesting to the fact that each lack unique, personal knowledge of the issues being litigated. Each generally reiterate that they hold leadership positions within the Legislature and fulfill leadership duties, relying on the expertise of legislative staff and, as it relates to the drawing of the map at issue in this case, the expertise of members of the Governor's staff. During the hearing on this matter, the Court took judicial notice of the fact that Senator Rodrigues actually sponsored Senate Bill 2-C that created the congressional See also, Pl.'s Opp'n to Third-Parties' Mot. for districts in this case. Protective Order Ex. 6.

⁵ The Court notes that *Apportionment IV* allows legislators to be questioned regarding the reapportionment process despite recognition of a legislative privilege. This Court, in fashioning relief in this case, attempts to set "objective rules that can be applied without the suggestion that the coordinate branch's privilege is subject to diminishment or abrogation through the unfettered discretion of judges." *Apportionment IV*, 132 So. 3d at 160 (Canady, J., dissenting).

Apportionment IV does not address the apex doctrine as applied under the common law. The apex doctrine has since been codified as part of Fla Rule of Civ. Pro. 1.280(h). In re Amend. to Fla. Rule of Civ. Pro. 1.280, 324 So. 3d 459, 461 (Fla. 2021). In this case, each of the individuals asserting the apex doctrine, save one, have shown the doctrine applies as to the internal process by which the legislation moved from introduction to enrollment. Senator Rodrigues, by contrast, has shown the apex doctrine to his function as chair of the Committee applies as However, the Court cannot find the apex doctrine to Reapportionment. shield him from guestioning regarding the introduction of the bill. Nor can this Court, in light of the holding of Apportionment IV, find that the apex doctrine shields any individual legislator as to information he or she received prior to voting. Whereas this Court respects the role of each constitutionally elected legislator, it cannot find all 160 legislators to be an apex officer not subject to deposition as to legislation they introduce or vote on. That notion is not supported by the text of the Constitution itself which says that "Each house...shall biennially choose its officers." Fla. Const. art. III sect. 2. The Constitution also specifies that "On the fourteenth day following each general election the legislature shall convene for the exclusive purpose of organization and selection of officers." Fla. Const. art. III sect. 3. There is no requirement that a legislator be an officer to introduce legislation, nor to vote.

The affidavits of each legislator asserting the apex doctrine show a reliance on information provided by staff members and the Governor's Office as to the map drawing. Because this Court is constrained by the holding in *Apportionment IV* as to legislators being deposed regarding map-making, this Court finds that the apex doctrine shields Chief of Staff Bahl and each legislator from questions regarding the process by which the bill moved through each respective chamber. The apex doctrine does not protect any individual legislator or Chief of Staff Bahl from information he or she received related to the drafting of the bill or drawing of the map.

Relief

This Court finds the balancing test applied in *Apportionment IV* not to be directly applicable in this case. In *Apportionment IV*, "the challengers uncovered communications between the Legislature and partisan political organizations and political consultants" and the use of that information in map-drawing. 132 So. 3d at 141. In this case, based on the affidavits already submitted, the information regarding redistricting and map-drawing came from the Governor's office. Therefore, drawing the line between "thoughts or impressions of legislators" and "`objective' information and communications" within the respective chamber is unnecessary and does not strike the proper balance between the privilege and the compelling competing interest. The appropriate line in this case is where the doors to the House and Senate meet the outside world. Accordingly, each legislator and legislative staff member may be questioned regarding any matter

already part of the public record and information received from anyone not elected to the Legislature, their direct staff members, or the staff of the legislative bodies themselves. They may not be questioned as to information internal to each Legislative Body that is not already public record (e.g., their thoughts or opinions or those of other legislators).

Depositions of Individual Legislators and Staff is **GRANTED** in part and **DENIED** in part. The motion for protective order as to all Individual Legislators and Staff is granted to the extent that they may not be questioned as to information internal to each Legislative Body that is not already public record (e.g., their thoughts or opinions or those of other legislators). The motion is denied in that they may be questioned only as to any matter already part of the public record and information received from anyone not elected to the Legislature, their direct staff members, or the staff of the legislative bodies themselves. This includes the identity of or sources of information outside of the groups identified in this paragraph.

DONE AND ORDERED in Tallahassee, Leon County, Florida, this Thursday, October 27, 2022.

2022-CA-000666 10/27/2022 04:20:22

Lee Marsh, Circuit, Judge
37-2022-CA-000666 10/27/2022 04:20:22 PM

J. LEE MARSH CIRCUIT JUDGE Copies furnished to:

All Counsel of Record

EXHIBIT 2

Common Cause, et al. v. Cord Byrd Audio Transcription

		Page 1
Common Cause, et al.)	
)	
V.) 4:22-cv-109	
)	
Cord Byrd)	
)	
TRANSCRIPTION O	F AUDIO RECORDING	
SENATE COMMITTEE	ON REAPPORTIONMENT	
APRIL	19, 2022	
DIGITAL E	VIDENCE GROUP	
1730 M Street	, NW, Suite 812	
	n, D.C. 20036	
	232-0646	
(= 0 =)		

www.DigitalEvidenceGroup.comDigital Evidence Group C'rt 2023

202-232-0646

Common Cause, et al. v. Cord Byrd

Audio Transcription

		Page 2
1	APRIL 19, 2022	
2	CHAIRMAN RODRIGUES: Committee on	
3	Reapportionment will now come to order.	
4	Dana, please call the roll.	
5	THE CLERK: Chair Rodriguez.	
6	CHAIRMAN RODRIGUES: Here.	
7	THE CLERK: Vice Chair Broxson.	
8	Senator Bean.	
9	SENATOR BEAN: Here.	
10	THE CLERK: Senator Bracy.	
11	SENATOR BRACY: Here.	
12	THE CLERK: Senator Bradley.	
13	Senator Brodeur.	
14	SENATOR BRODEUR: Here.	
15	THE CLERK: Senator Burgess.	
16	SENATOR BURGESS: Here.	
17	THE CLERK: Senator Gibson.	
18	Senator Harrell.	
19	SENATOR HARRELL: Here.	
20	THE CLERK: Senator Rodriguez.	
21	Senator Rouson.	
22	SENATOR ROUSON: Here.	
23	THE CLERK: Senator Stargel.	
24	Senator Stewart.	
25	SENATOR STEWART: Here.	

Audio Transcription

```
Page 3
 1
               THE CLERK: A quorum is present, Mr. Chair.
 2
               CHAIRMAN RODRIGUES:
                                    Thank vou.
                                                I'd like
 3
     to ask everyone to silence your electronic devices.
 4
     Anyone wishing to speak before the Committee should
 5
     complete an appearance form and hand it in to a
 6
     member of the Sergeant's Office. Should you select
 7
     to waive your speaking time, your position will be
 8
     included in the Committee meeting records.
 9
               Members, as you know, the Congressional
10
     maps passed by the Legislature in our regular
     session were vetoed. We have been called back into
11
12
     special session to fulfill our constitutional
13
     obligation to reapportion this state.
               On Tuesday, April the 12th, I was briefed
14
15
     by the Governor's Office on a map which has been
16
     published as P000C0109. After a conversation with
17
     our Senate counsel, I determined that this map
18
     reflects standards that the Senate can support and
19
     filed it as Senate Bill 2-C.
20
               I've asked our general counsel, Mr. Dan
21
     Nordby, to prepare a legal analysis of the
22
     Governor's submission, and that legal analysis is
23
     included in today's meeting materials for your
24
     review. The letter that the Governor's Office sent,
25
     along with their map and their analysis the
```

25

Page 4 1 accompanied the veto message, are also included in 2 today's materials. 3 At my request, the Governor's Office is here today to provide members of this committee with 4 5 the same briefing that I received last week and to 6 answer questions about the map. Members earlier today -- all interested Senators were invited to 7 8 attend this meeting. 9 Members of the Committee will be the first 10 to ask questions relating to the proposed map, after 11 which, if time permits, non-Committee members will 12 be allowed to ask questions. Questions should not 13 be framed in the form of debate. Debate is reserved for members of the Committee at the appropriate 14 15 time. 16 We are scheduled to conclude this meeting 17 at 4:30. The Senate will reconvene at 5 o'clock, as 18 required by the earlier recess motion. In order to 19 keep with the special session schedule, the 20 President has indicated that he will not be open to 21 extending today's meeting. 22 If there are no questions about our process 23 for today, then we will proceed to today's agenda. 24 Seeing no questions, we will now move to

the agenda. Take up tab number 1, Senate Bill 2-C

```
Page 5
 1
     on establishing the Congressional districts of the
 2
     state.
 3
               Mr. Alex Kelly is here on behalf of the
 4
     Executive Office of the Governor to walk us through
 5
     the map.
 6
               Mr. Kelly, the floor is yours.
 7
               ALEX KELLY:
                            Thank you, Chair and members.
 8
               Again, my name is Alex Kelly, and I
 9
     appreciate your time and this opportunity today to
10
     present the map proposed by the Executive Office of
11
     the Governor, the third map filed by our office, and
12
     the proposed Congressional Reapportionment Plan and
13
     to discuss our office's contribution to what is a
14
     compromise plan.
15
               And just for a background, I serve as at
16
     the Deputy Chief of Staff for the Governor. A very
17
     brief introduction before I get into the slides.
18
     I'll frequently today refer to improvements in the
19
     plan before you today. Senate Bill 2-C is followed
20
     by the Chair Plan 0109.
21
               Although when I refer to changes in this
22
     map, as you may know, you know, my role in terms of
23
     when I talk about my role in these changes, I'm only
24
     really referring to 18 of the 28 districts in this
25
     map. Ten of the districts are unchanged from Senate
```

```
Page 6
     Bill 102 that you passed during session, so Primary
 1
 2
     Plan 8019. So when I refer to changes and I refer
 3
     to my work on this map, I'm really just referring to
 4
     the 18 districts that I changed.
 5
               For my role in this process and my reason
 6
     for being here today, I am the map drawer of the 18
 7
     changed districts in this plan before you. As for
 8
     my experience, just to give a little context, a
 9
     decade ago I was the Redistricting Committee Staff
10
     Director in the Florida House of Representatives.
11
               Starting in January earlier this year, I
12
     initially served for our office just in a role of
13
     providing general guidance and oversight to our in-
14
     house and contract counsel and also to a contract
15
     map drawer, who we brought on to support this work,
16
     and that contract map drawer supported our work in
17
     the Governor's first map that was submitted back in,
18
     I want to say, maybe late January, early February,
19
     Plan 0079.
20
               For reference, that contract map drawer of
21
     Congressional Plan 0079, his name is Adam Foltz.
22
     He's also previously drawn maps on behalf of the
23
     Texas and Wisconsin Legislatures. He's currently
24
     drawing maps right now on behalf of the Texas
25
     Legislature.
```

Page 7 1 Adam and myself collaborated on our 2 office's second map, map 0094, which was submitted a 3 few weeks later. Much like your professional staff, 4 myself, and our contact map drawer, we've only ever 5 worked on maps for state government -- or I should 6 say much like your professional staff and your 7 Committee. 8 In this map before you today, I alone 9 authored the changes in this plan, 0109, with 10 respect to how this new plan compares to the map 11 that the Legislature passed, the Legislature's 12 primary plan. And generally speaking, today, I'll 13 refer to the Legislature's primary plan, except 14 where I might note otherwise, but generally, I'm 15 referring to Plan 8019. 16 I will also say at the outset some important disclaimers. One, no one directed me to 17 18 favor or disfavor a political party or incumbent in 19 my work, and I did not draw with the intent to favor 20 or disfavor. Two, in drawing any of the districts 21 submitted by our office, I did not consider or even 22 look at political data, including party registration 23 and voting data. In other words, I do not know the 24 voting history or party registration numbers for any 25 of the districts that we've drawn as an office for

Page 8 any of the districts that we'll look at today. 1 2 The only time I did reference political 3 data was early in the process to determine a 4 question that you were having to address, to 5 determine whether or not it was possible to draw a 6 compact African-American performing district in 7 Northeast Florida, essentially a more compact 8 version of the benchmark District 5. 9 I did at that time reference political data 10 to determine if that was possible and determine if 11 there was a way to draw such a district that complied with the U.S. Constitution, the Florida 12 13 Constitution, in particular the Florida Constitution 14 as interpreted by the Florida Supreme Court and 15 implemented by this Legislature. I ultimately determined earlier in this process that it was not 16 17 possible to essentially check all those boxes. 18 Three, in drawing the plan before you today 19 -- in drawing and in really contributing to any of 20 our office's plans and in the totality of our 21 engagement in this process, I have not consulted 22 with any outside -- anyone outside the Executive 23 Office of the Governor, our contract counsel, our 24 contract map drawer, or the Legislature and the 25 Legislature staff and counsel.

Page 9 In other words, I can confirm I've had no 1 2 discussions with any political consultant, partisan 3 operative, or any political party official 4 concerning any plans presented by our office, 5 including the plan that you'll be considering today. 6 In effect, I have engaged in this process, including 7 authoring this proposed comprise plan, in a manner 8 that meets the same high standards that you set for 9 your professional staff. 10 And this proposed plan truly is -- Senate 11 Bill 2-C, Plan 0109, is indeed a compromise. It is 12 the project of -- a product of consultation and 13 collaboration between our office and the leadership 14 in the House and Senate, and it incorporates portions of the plan passed by the Legislature. when 15 16 I noted earlier that 10 of the districts are 17 identical to what the Legislature passed. 18 It incorporates concepts from maps 19 previously discussed and presented by -- or previously submitted to the Legislature by our 20 21 office, 0079 and 0094. It incorporates concepts 22 from the map that was referred out of the House's 23 Congressional Redistricting Subcommittee, Plan 8011, 24 and it aligns in several other ways that I'll 25 describe with the House and Senate's map drawing.

```
Page 10
 1
               I'll jump into the slides. Ten districts
 2
     in the compromised plan, as I noted, Districts 1, 2,
 3
     20-25, 27, and 28 are unchanged by the plan passed
 4
     by the Legislature. The remaining districts, 3-19
 5
     and 26, have been modified in various ways to
 6
     address the federal constitutional concerns raised
 7
     by the Governor and to improve various Tier 2
 8
     metrics.
 9
               In a few minutes, I will walk you through
10
     visually the 18 districts that I changed in this
11
     proposed plan. First though, I'll give you a
12
     general overview on the next slide and then after
13
     that some highlights of the improvements to the Tier
14
     2 metrics.
15
               First, in an effort to create a
16
     collaborative product, I worked off the
17
     Legislature's primary plan, 8019. So while I was
18
     seeking to remedy the Governor's veto message and
19
     make improvements throughout the map, I began my
20
     work by downloading the Legislature's Plan 8019 and
21
     subsequently making changes. And I should note that
22
     I drew Plan 0109 entirely with the Legislature's
23
     publicly available website and data.
               Regarding the proposed plan, the plan
24
25
     maintains the same number of performing
```

Page 11

- 1 minority/majority seats. It retains, as I noted
- 2 before, the Legislature's exact configuration for
- 3 congressional districts in the Florida Panhandle,
- 4 Districts 1-2, and Congressional Districts in the
- 5 southeastern region of the state, essentially St.
- 6 Lucie County down to Monroe County, just as in the
- 7 Legislature's primary plan.
- 8 For the reasons set forth in the detailed
- 9 memorandum that the Chair referenced and is in your
- 10 packets that was prepared by our office's general
- 11 counsel that accompanied the Governor's veto
- 12 message, the compromised proposal eliminates the
- 13 racially gerrymandered versions of Congressional
- 14 District 5, which were included in Senate Bill 102
- in both -- in different ways, the primary plan and
- 16 the secondary plan. Again, members, that legal
- 17 memorandum is in your committee packets.
- In summary, Congressional District 5, in
- 19 both the primary and secondary maps enacted by the
- 20 Legislature, violates the Equal Protection Clause of
- 21 the 14th Amendment of the United States Constitution
- 22 because it assigns voters primarily on the basis of
- 23 race but is not narrowly tailored to achieve a
- 24 compelling state interest.
- 25 That memorandum otherwise fully explains

Page 12 the Governor's legal objections to both versions of 1 2 the district as passed by the Legislature in the 3 primary and secondary maps. I should note, as a map 4 drawer, I'm not an attorney. So I'm not going to 5 play the role of an attorney here today. I'll keep 6 my comments focused on the map itself and do my best 7 to answer your questions, but I just want to note that at the outset, that I'm not legal counsel to 8 9 the Governor. 10 Plan 109 creates in Northeast Florida two 11 new districts, Districts 4 and 5, in the area that 12 are consistent with the other maps previously 13 published by our office with some minor 14 improvements. These two districts are race neutral 15 and overall more compact than District's 4 and 5 in 16 the maps passed by the Legislature. 17 In addition to resolving federal -- the 18 federal constitutional objections raised by the 19 Governor, the compromised plan makes several overall 20 improvements with respect to Tier 2 metrics relative 21 to the maps passed by the Legislature by bringing 22 together some of the best concepts from the 23 Legislature's maps and of our office's maps. Plan 109 adjusts the congressional 24 25 districts in the Tampa Bay area and the larger Gulf

```
Page 13
     Coast region stretching from Citrus down to Lee
 1
 2
     Counties and impacting some inland counties to
 3
     create sort of a hybrid, if you will, of some of the
 4
     Legislature's and our office's maps. These changes
 5
     improve overall visual compactness, have a net
 6
     affect of reducing a county split, and significantly
 7
     increase usage of other Tier 2 political and
 8
     geographic boundary lines.
 9
               In the Central Florida region, the plan
10
     that you have before you today aligns more closely
11
     with the map that was referred out of the House
12
     Congressional Redistricting Subcommittee Plan 8011
13
     with one distinction that I'll describe later that
14
     aligns with Senate Plan 8060 as you passed out of
15
     the Senate.
16
               SENATOR GIBSON: Mister --
17
               ALEX KELLY: With --
18
               SENATOR GIBSON:
                                Sorry.
19
               CHAIRMAN RODRIGUES:
                                    (Indiscernible)
20
               SENATOR GIBSON: Thank you, Mr. Chair.
21
     we're waiting until the entire packet is done to ask
22
     any questions because I didn't hear the explanation
23
     of the -- I think Mr. Kelly said of the Governor's
24
     veto language. I don't see it in the packet.
25
     I'm just -- could he repeat? It was a rational for
```

Common Cause, et al. v. Cord Byrd

Audio Transcription

```
Page 14
1
 2
               CHAIRMAN RODRIGUES:
                                    The veto language was
 3
     in the packet we provided.
 4
               SENATOR GIBSON: And is -- can I have
 5
     clarity if that is the language that Mr. Kelly is
 6
     talking about that's in this thing?
 7
               CHAIRMAN RODRIGUES: Do you understand the
 8
     question?
 9
               ALEX KELLY: Yes, Chair.
10
               Yes, Senator. Yes. I gave a brief
11
     synopsis of that veto message and the accompanying
12
    message from our general counsel that went with the
13
     veto message.
14
               SENATOR GIBSON: I think that's the part I
15
     didn't understand how you put it together. I just
    want to make sure I hear it correctly. That's all
16
17
18
               CHAIRMAN RODRIGUES: Okay.
19
               SENATOR GIBSON: -- Chair. If he could
20
     repeat it?
21
               CHAIRMAN RODRIGUES: Would you repeat that
22
    please?
23
               ALEX KELLY: Thank you, Chair. Happy to.
24
               SENATOR GIBSON:
                                Thank you.
25
               ALEX KELLY: In summary, Congressional
```

```
Page 15
     District 5, in both the primary and secondary maps
 1
 2
     enacted by the Legislature, violates the 14th
 3
     Amendment of the United States Constitution because
 4
     it assigns voters primarily based on race but is not
 5
     tailored to achieve a compelling state interest.
 6
               SENATOR GIBSON: Okay.
                                       Thank vou.
 7
               CHAIRMAN RODRIGUES: Thank you. Please
 8
     proceed.
 9
               ALEX KELLY: Thank you.
10
               So again, in the Central Florida region,
11
     the plan that you're looking at today, Plan 0109,
12
     aligns more closely with the map that was referred
13
     out of the House Congressional Redistricting
14
     Subcommittee Plan 8011 with one distinction that
15
     aligns with Senate Plan 8060.
16
               With respect to similarities with House
17
     Plan 8011, specifically with respect to
18
     Congressional District 10, we accept the position
19
     articulated by the House's professional staff in
20
     their subcommittee, that this district is not
21
     subject to the Florida Constitution's non-
22
     diminishment standard because the benchmark district
23
     does not contain an African American population
24
     sufficiently large enough to realiably elect a
     candidate of their choice.
25
```

EXHIBIT 3

Common Cause, et al. v. Cord Byrd Audio Transcription

Common Cause, et al.) v.) 4:22-cv-109) Cord Byrd) TRANSCRIPTION OF VIDEO RECORDING HOUSE CONGRESSIONAL REDISTRICTING SUBCOMMITTEE APRIL 19, 2022 DIGITAL EVIDENCE GROUP 1730 M Street, NW, Suite 812 Washington, D.C. 20036 (202) 232-0646		Pag
DIGITAL EVIDENCE GROUP 1730 M Street, NW, Suite 812 Washington, D.C. 20036	Common Cause, et al.)
DIGITAL EVIDENCE GROUP 1730 M Street, NW, Suite 812 Washington, D.C. 20036)
TRANSCRIPTION OF VIDEO RECORDING HOUSE CONGRESSIONAL REDISTRICTING SUBCOMMITTEE APRIL 19, 2022 DIGITAL EVIDENCE GROUP 1730 M Street, NW, Suite 812 Washington, D.C. 20036	V .) 4:22-cv-109
TRANSCRIPTION OF VIDEO RECORDING HOUSE CONGRESSIONAL REDISTRICTING SUBCOMMITTEE APRIL 19, 2022 DIGITAL EVIDENCE GROUP 1730 M Street, NW, Suite 812 Washington, D.C. 20036)
HOUSE CONGRESSIONAL REDISTRICTING SUBCOMMITTEE APRIL 19, 2022 DIGITAL EVIDENCE GROUP 1730 M Street, NW, Suite 812 Washington, D.C. 20036	Cord Byrd)
HOUSE CONGRESSIONAL REDISTRICTING SUBCOMMITTEE APRIL 19, 2022 DIGITAL EVIDENCE GROUP 1730 M Street, NW, Suite 812 Washington, D.C. 20036)
HOUSE CONGRESSIONAL REDISTRICTING SUBCOMMITTEE APRIL 19, 2022 DIGITAL EVIDENCE GROUP 1730 M Street, NW, Suite 812 Washington, D.C. 20036		
HOUSE CONGRESSIONAL REDISTRICTING SUBCOMMITTEE APRIL 19, 2022 DIGITAL EVIDENCE GROUP 1730 M Street, NW, Suite 812 Washington, D.C. 20036	TDANGCDIDTION O	E VIDEO DECODDING
DIGITAL EVIDENCE GROUP 1730 M Street, NW, Suite 812 Washington, D.C. 20036		
DIGITAL EVIDENCE GROUP 1730 M Street, NW, Suite 812 Washington, D.C. 20036		
1730 M Street, NW, Suite 812 Washington, D.C. 20036		
1730 M Street, NW, Suite 812 Washington, D.C. 20036		
1730 M Street, NW, Suite 812 Washington, D.C. 20036		
Washington, D.C. 20036		
(202) 232-0646	1730 M Street,	, NW, Suite 812
	1730 M Street, Washington	, NW, Suite 812 n, D.C. 20036

www.DigitalEvidenceGroup.comDigital Evidence Group C'rt 2023

202-232-0646

Common Cause, et al. v. Cord Byrd

Audio Transcription

	Page 2
1 APRIL 19, 2022	
2 CHAIRMAN SIROIS: The Congress	ional
3 Redistricting Subcommittee will come to	order.
4 DJ, please call the roll.	
5 THE CLERK: Chair Sirois.	
6 CHAIRMAN SIROIS: Here.	
7 THE CLERK: Vice Chair Tuck.	
8 VICE CHAIR TUCK: Here.	
9 THE CLERK: Ranking Member Ski	dmore.
10 DEMOCRATIC RANKING MEMBER SKID	MORE: Here.
11 THE CLERK: Representatives Be	njamin.
12 REPRESENTATIVE BENJAMIN: Here	:•
13 THE CLERK: Brown.	
14 REPRESENTATIVE BROWN: Here.	
15 THE CLERK: Fabricio.	
16 REPRESENTATIVE FABRICIO: Here	· •
17 THE CLERK: Fetterhoff.	
18 REPRESENTATIVE FETTERHOFF: He	re.
19 THE CLERK: Harding.	
20 REPRESENTATIVE HARDING: Here.	
21 THE CLERK: Hunschofsky.	
22 REPRESENTATIVE HUNSCHOFSKY: H	ere.
23 THE CLERK: Joseph. Joseph.	
24 Latvala.	
25 REPRESENTATIVE LATVALA: Here.	

Common Cause, et al. v. Cord Byrd

Audio Transcription

	Page 3
1	THE CLERK: Maggard.
2	REPRESENTATIVE MAGGARD: Here.
3	THE CLERK: Massullo. Massullo.
4	McClure.
5	REPRESENTATIVE MCCLURE: I'm here.
6	THE CLERK: Morales.
7	REPRESENTATIVE MORALES: Present.
8	THE CLERK: Perez.
9	REPRESENTATIVE PEREZ: Here.
10	THE CLERK: Plakon.
11	REPRESENTATIVE PLAKON: Here.
12	THE CLERK: Silvers has been excused.
13	Trabulsy.
14	REPRESENTATIVE TRABULSY: Here.
15	THE CLERK: Truenow.
16	REPRESENTATIVE TRUENOW: Here.
17	THE CLERK: Williamson.
18	REPRESENTATIVE WILLIAMSON: Here.
19	THE CLERK: Ex Officio Driskell.
20	REPRESENTATIVE DRISKELL: Here.
21	THE CLERK: Ex Officio Leek.
22	REPRESENTATIVE LEEK: Here.
23	THE CLERK: Quorum is present, Mr. Chair.
24	CHAIRMAN SIROIS: Thank you very much, DJ.
25	Members, a few reminders before we begin.

Page 4

- 1 Please silence all electronic devices, and if you're
- 2 here today to give public testimony, please take
- 3 time now to fill out an appearance form and turn it
- 4 into the Sergeant staff.
- 5 As a reminder for our members and speakers
- 6 today, please turn your microphone on when you are
- 7 speaking and off when you are finished.
- 8 Members, welcome back to special session.
- 9 We have a lot of work ahead of us today. So let's
- 10 jump right in.
- 11 For those of you who may be tuning in for
- 12 the first time and as a refresher for the rest of
- 13 it, I'd like to first take a moment to recap. We
- 14 began our redistricting process back in September of
- 15 2021. Since then, we've debuted a website, a map
- 16 drawing application, and held numerous committee
- 17 meetings.
- 18 On March 4th, the House and Senate both
- 19 passed Committee Substitute for Senate Bill 102.
- 20 Now, from there, unlike what happens in our state
- 21 legislative redistricting maps that receive Florida
- 22 Supreme Court review, our congressional
- 23 redistricting maps do not receive court review and
- 24 instead move like a normal bill, which means they
- 25 are sent to the Governor for approval or veto.

Audio Transcription

	Page 5
1	On March 29th, the bill was sent to the
2	Governor, who vetoed it the same day, citing
3	concerns with the United States Constitution. That
4	same day, he issued a proclamation, calling the
5	Legislature into special session to resolve these
6	concerns and established Florida's 28 congressional
7	districts to be used in the upcoming election cycle.
8	Chair Leek and I received a briefing from
9	the Governor's Office about their proposed map. It
10	is my understanding that the Senator received a
11	similar briefing. I'm glad to inform everyone that
12	the Governor's Office is joining us today to provide
13	that same briefing to all Committee members and the
14	public, as well as be available for questions about
15	the proposed map.
16	As the Speaker, as well as the Senate
17	President, have stated, our goal during special
18	session is to pass a new congressional map that will
19	both earn the Governor's signature and withstand
20	legal scrutiny, if challenged. This elected body is
21	responsible to the citizens of Florida to complete
22	our constitutional obligation to pass a
23	congressional map.
24	Now, let's talk about the flow and the
25	roadmap for today's meeting. We have one bill on

4/19/2022

Common Cause, et al. v. Cord Byrd

Audio Transcription

		Page	14
1	vote.		
2	THE CLERK: Perez.		
3	REPRESENTATIVE PEREZ: No.		
4	THE CLERK: Plakon.		
5	Silvers has been excused.		
6	Skidmore.		
7	DEMOCRATIC RANKING MEMBER SKIDMORE:	Yes.	
8	THE CLERK: Trabulsy.		
9	REPRESENTATIVE TRABULSY: No.		
10	THE CLERK: Truenow.		
11	REPRESENTATIVE TRUENOW: No.		
12	THE CLERK: Tuck.		
13	VICE CHAIR TUCK: No.		
14	THE CLERK: Williamson.		
15	REPRESENTATIVE WILLIAMSON: No.		
16	THE CLERK: Ex Officio Driskell.		
17	REPRESENTATIVE DRISKELL: Yes.		
18	THE CLERK: Ex Officio Leek.		
19	REPRESENTATIVE LEEK: No.		
20	THE CLERK: Six yeas, fifteen nays,		
21	Mr. Chair.		
22	CHAIRMAN SIROIS: Thank you, DJ.		
23	Members, the motion fails.		
24	The Governor's Office is recognized,	and	if
25	you would please identify yourself, sir, for t	che	

```
Page 15
 1
     Committee and the record that would be appreciated.
 2
               ALEX KELLY: Thank you, Mr. Chair.
 3
               I'm Alex Kelly with the Executive Office of
 4
     the Governor, and I'm a deputy chief of staff for
 5
     the Governor. And I should say apologies for the
 6
     PowerPoint. Obviously, I made the PowerPoint before
 7
     House Bill 1-C was filed. So obviously, I'll be
 8
     speaking to House Bill 1-C and I guess obviously the
 9
     identical content of Senate Bill 2-C today.
10
     that's it again. Thank --
11
               CHAIRMAN SIROIS: Mr. Kelly, I'm sorry to
12
     interrupt you. If you could pull that microphone a
13
     little bit closer and just speak up a little bit.
14
               ALEX KELLY: Thank you, my apology.
15
               Again, thank you, member -- thank you --
16
     thank you, Mr. Chair, members, and thank you for
17
     this opportunity to present the views of the
     Executive Office of the Governor on the -- the
18
     proposed congressional reapportionment plan and to
19
20
     discuss our work and our contributions to this
21
     compromise plan.
22
               Just to give you a very brief introduction,
23
     you know. Frequently today, I'll refer to
24
     improvements in the plan, and I think obviously the
25
     Chair and the -- and the sponsor gave a great
```

contributions to those 18 districts.

definitely refers to both.

1

2

3

4

5

6

7

8

9

10

11

12

13

14

15

16

17

25

Audio Transcription

Page 16 introduction to the plan. I'll be really speaking to just the 18 districts that are different, although sometimes I'll very generically refer to the plan as a whole. But I really am really referring to our specific and my specific And oftentimes throughout the presentation, I will compare very specifically this plan, Plan 0109, to the primary plan the Legislature passed, Plan 8019. Although there are some instances where I'll refer to both, and I'll try to remember to identify both when I'm making a comment that

18 give you just a little bit of background of myself, 19 10 years ago, I was the staff director of the House 20 Redistricting Committee here in the Florida House of 21 Representatives. 22 Starting in January this year, I initially served for our office in a role of just providing 23 24 guidance and oversight to our in-house counsel and

our contract counsel and also a contract map drawer

am the map drawer of the 18 districts in this plan.

Obviously, I assumed that context would be helpful.

So I am the map drawer of these districts, and to

So for the purpose of my introduction, so I

25

Page 17 that we brought on board to help initially start our 1 2 engagement in this process. 3 For reference, that contract map drawer 4 that we brought on board -- his name is Adam Foltz 5 -- the initial map that we submitted on behalf of 6 our office, map 0079, was drawn by -- was authored by Mr. Foltz. For just a little context for his 7 8 background, he has been a map drawer for state 9 Legislatures in Wisconsin and Texas, and actually currently he's drawing maps for the state of Texas 10 11 at this present time. Much like your professional staff, myself, 12 13 our map drawer who drew our original map, map 0079, 14 we've only drawn maps on behalf of state government. 15 Adam Foltz and I collaborated on our office's second 16 contribution, map 0094, and, again, I alone authored 17 the 18 changes -- the 18 districts that are changed 18 in the map before you today and as to how they 19 compare to map 8019. 20 Some additional notes I'll point out at the 21 outset that will be helpful for today, one, no one 22 directed me to favor or disfavor a political party 23 or incumbent throughout this process, and I did not 24 draw any districts or make any districts or make any

contributions with the intent of favoring or

Page 18 disfavoring a political party or an incumbent. 1 2 Two, in drawing any of the districts submitted by our office, I did not consider or even 3 4 look at political data, including party 5 registration, voter data. In other words, I do not 6 know the voting history or party registration 7 numbers for any of the districts that I have drawn. 8 With that said, the only time I did 9 reference political data in my work was early in the 10 process. I did -- I did reference pollical data 11 early in the process when we were observing the work 12 of the Legislature and we were identifying whether 13 or not it was possible to draw a compact African 14 American performing district in Northeast -- in 15 Northeast Florida to both try to comply with the 16 U.S. Constitution and the State Constitution and 17 apply -- comply with the State Constitution in the 18 way that the Florida Supreme Court has interpreted it and the way this Legislature has implemented it. 19 20 So essentially, I took a look at whether or 21 not it was possible to sort of check all the boxes, 22 so to speak, with complying with the U.S. 23 Constitution and the State Constitution in drawing a 24 more compact minority performing district. 25 Ultimately, I determined it was not possible to do

Audio Transcription

Page 19 1 so. 2 Three, in drawing the compromised plan that 3 you -- that you have before you here today in this legislation and contributing to office's two prior 4 5 proposals and in the totality of our office's engagement in this process, I have not in any way 6 consulted with anyone outside the Executive Office 7 8 of the Governor, our contract counsel, our contract 9 map drawer, the Legislature, and its counsel. I've only worked within the parties here in the 10 11 House, Senate, and our office and our contract 12 counsel. 13 In other words, I can confirm -- said 14 differently, I can confirm that I've had no 15 discussions with any political consultant, no 16 partisan operative, no political party official 17 concerning any plans proposed by our office and 18 plans considered by the Legislature. In effect, I 19 have engaged in this process, including authoring 20 this proposed compromise plan, in a manner that 21 meets the same high standards that you set forth for 22 your professional staff. 23 And this plan that you're considering today 24 in House Bill 1-C, Plan 0109, is indeed a 25 compromise. It is the product of consultation and

Page 20

- 1 collaboration between our office and House and
- 2 Senate leadership, and it incorporates portions of
- 3 the plan passed by the Legislature.
- 4 As Chair Leek noted, Senate Bill 102,
- 5 Primary Plan 8019, concepts, of course, from 10
- 6 districts are included block for block in their
- 7 entirety in this map. This compromise plan also
- 8 includes concepts from our two prior office's
- 9 submissions, Plan 0079 and 0094.
- 10 It also includes concepts from the map that
- 11 was actually referred out of this Subcommittee, map
- 12 -- or Plan 8011 prior to -- or I guess out of this
- 13 Subcommittee on its way to the full committee and
- 14 aligns in several other ways that I'll describe with
- 15 plans considered and the style of the House and
- 16 Senate's map drawing.
- 17 As we noted -- in fact, I think, Chair
- 18 Leek, you did a great job of really summarizing this
- 19 slide. So I can probably just -- probably just skip
- 20 this. But, you know, again, in general, the main
- 21 crux of it is that I'm going to really focus my
- 22 comments today on the 18 districts that did change.
- 23 First, in an effort to create a
- 24 collaborative product, I worked off the
- 25 Legislature's primary plan 8019. So while I was

4/19/2022

Common Cause, et al. v. Cord Byrd

Audio Transcription

```
Page 60
     a seat drawn predominantly based on one criteria,
 1
 2
     based on race. It is a racial gerrymander, and
 3
     there was a failing to demonstrate that compelling
 4
     state interest in doing so.
 5
               The other side of this, I can speak to from
 6
     my time at that time working in the Legislature from
 7
     2009 to 2012. The driving question behind Fair
 8
     Districts was a district -- the poster child
 9
     district was a district that sprawled from
10
     Jacksonville to Orlando. And in the end resolution
11
     a few years later, the court drew a district that
12
     sprawls from Jacksonville to Gadsden County. It
13
     didn't remedy the issue. It just replaced one
14
     gerrymandered district with another.
15
               REPRESENTATIVE BENJAMIN: Mr. Chair?
16
               CHAIRMAN SIROIS: (Indiscernible)
17
               REPRESENTATIVE BENJAMIN: Thank you.
18
               CHAIRMAN SIROIS: Representative Benjamin,
19
     you're recognized.
20
               REPRESENTATIVE BENJAMIN:
                                         Thank you.
               Are you aware that compliance with the
21
22
     Voting Rights Act by the courts has been considered
23
     a compelling state interest?
24
               CHAIRMAN SIROIS: Mr. Kelly.
25
               ALEX KELLY: Thank you, Mr. Chair.
```

21

23

Page 61 1 That's a great question, and, again, you 2 know, I'm not counsel for the Governor. But I'll 3 speak to the extent of my knowledge of the Voting 4 Rights Act. The Voting Rights Act speaks to 5 districts where the minority community is 50 percent 6 or more of the total community in the district, so 7 in other words, if the African American or Hispanic 8 voting age population of the district is 50 percent 9 or more of the voting age population in the 10 district. 11 That's not the end of that analysis, but 12 that is a sort of introduction to that analysis. 13 The district in question does not meet that 14 threshold. So I don't see any scenario in which the 15 Voting Rights Act is implicated by Congressional 16 District 5. 17 CHAIRMAN SIROIS: Representative Benjamin, 18 let's have one follow-up in this round, and then 19 we're going to move to Representative Joseph. Thank 20 you, sir.

22 Mr. Chair.

REPRESENTATIVE BENJAMIN: Okay. Thank you,

In determining that it's not -- it was not

- 24 narrowly tailored to be a compelling state interest,
- 25 was it that it wasn't narrowly tailored or was it

```
Page 62
     that it wasn't a compelling state interest? Which
 1
 2
     14th Amendment or strict scrutiny analysis are we
 3
     looking at?
 4
               CHAIRMAN SIROIS: Mr. Kelly.
 5
               ALEX KELLY: Mr. Chair.
 6
               I'm not sure I could answer that question
 7
     directly. I can just say, in general, the
 8
     obligation to define that compelling state interest
 9
     is an obligation the map drawer has. So I, as
10
     someone who am saying that that district didn't
11
     define that, whoever drew that district has to meet
12
     that obligation, not me.
13
               Counsel could probably elaborate a little
14
     bit further on the question if you want.
15
               REPRESENTATIVE BENJAMIN: I would want.
16
               CHAIRMAN SIROIS: If you have -- if your
17
     counsel is present --
18
               ALEX KELLY: Yeah.
19
               CHAIRMAN SIROIS: -- they can speak to the
20
     remaining portion of Representative Benjamin's
21
     question, and then we'll move on to Representative
22
     Joseph.
23
               ALEX KELLY: Ryan Newman, the Governor's
24
     general counsel will hopefully help answer the
25
     remainder of the question.
```

```
Page 63
1
               CHAIRMAN SIROIS: Mr. Newman, you're
 2
     recognized.
 3
               RYAN NEWMAN:
                             Great. Thank you.
 4
               Sure, I'd be happy to answer that.
 5
               CHAIRMAN SIROIS: Forgive me.
 6
     Representative Benjamin.
 7
               REPRESENTATIVE BENJAMIN: Mr. Chair, can
 8
     you have him go over the how the court got it wrong
 9
    more specifically (Indiscernible)
10
               CHAIRMAN SIROIS: If you would speak into
11
     the microphone and offer that -- offer that question
12
    please.
13
               REPRESENTATIVE BENJAMIN: Can you give us
14
     more of a legal analysis as to the Governor's
15
     constitutional challenge to the -- to the map?
16
               RYAN NEWMAN: Sure. So --
17
               CHAIRMAN SIROIS: Mr. Newman, you're
18
     recognized.
19
               RYAN NEWMAN:
                             Thank you.
20
               Sure. On the issue of the federal
21
     constitutionality of District 5 as it was originally
22
     configured, the Florida Supreme Court never actually
23
     addressed that question. That question has never
24
    been resolved by the federal -- by the -- by the
25
     Florida Supreme Court as to whether or not District
```

23

24

25

Page 64 5, as it was configured, complied or not with the 1 2 federal Constitution. 3 And so the -- so what we did in the memo 4 that we submitted -- and it lays out, I hope, in 5 sufficient detail the legal argument for why 6 compliance with the Florida Constitution in Northern 7 Florida -- and that's complying with the non-8 diminishment standard of the Florida Constitution --9 can't square with the Equal Protection Clause of the 10 United States Constitution. 11 And so just a step back to sort of walk 12 through the analysis, all right. The Supreme Court 13 has made very clear that you cannot draw voting districts based on race unless the state can satisfy 14 15 strict scrutiny. So there must be a compelling 16 interest, and the district must be narrowly tailored 17 to achieve that compelling interest. 18 Now, the only time that the United States 19 Supreme Court has been willing to even countenance a 20 compelling interest in this context is when there is 21 good reason to believe that the district is 22 necessary to comply with either Section 2 or Section

And I need to point out, even on this

point, that is still an open question. The U.S.

5 of the Voting Rights Act.

www.DigitalEvidenceGroup.comDigital Evidence Group C'rt 2023

202-232-0646

Page 65

- 1 Supreme Court has only assumed that compliance with
- 2 the Voting Rights Act is a sufficient compelling
- 3 interest to justify a race-based district. That's
- 4 very narrow, and the Supreme Court has only been
- 5 willing to assume that much. It's never actually
- 6 definitively held that.
- 7 So with respect to compliance with the
- 8 Voting Rights Act, okay, there's two components to
- 9 the Voting Rights Act. There's Section 2 of the
- 10 Voting Rights Act, and there's Section 5 of the
- 11 Voting Rights Act. Section 5 of the Voting Rights
- 12 Act no longer applies in this context because of the
- 13 Shelby County case, right, which wiped out Section
- 14 4.
- So Section 5 is no longer operative, but I
- 16 do want to make an important point here. Section 5
- 17 never applied to the state of Florida as a whole.
- 18 It never has. So there was never -- even back, you
- 19 know, in 1968 or whatever, you know, back when the,
- 20 you know, the evidentiary basis for the Voting
- 21 Rights Act of 1965 was being assembled, there was
- 22 never sufficient evidence to determine that the
- 23 entire state of Florida should be subject to the
- 24 Voting Rights Act. It was only determined that five
- 25 counties, none of which are in Northern Florida,

Page 66 were subject to the Voting Rights Act for Section 5. 1 2 So Section 5 of the Voting Rights Act, I 3 guess my point is, that's just out of the picture, 4 all right. So that just leaves us then with Section 5 2, okay. So does Section 2 of the Voting Rights Act 6 require that District 5 in Northern Florida be 7 drawn? And the answer has to be no. Why? Because 8 of the Gingles preconditions that are required for 9 making out a Section 2 claim. 10 You can't even make out a Section 2 claim 11 unless you satisfy the Gingles precondition. The first precondition -- and this is what Alex was 12 13 trying to get to. The first precondition is, is 14 there a minority population that's reasonably 15 compact, in a reasonably compact geographic location 16 that constitutes a majority of the district? 17 And District 5, notwithstanding the fact 18 that it's gerrymandered. I mean, the district was 19 drawn for the specific purpose of connecting African 20 American populations in Jacksonville with the 21 African American population in Tallahassee and 22 Gadsden Counties. 23 And even then that district is not a majority-minority district. It only got up to 44 24 25 percent or so, 44, 45 percent if my -- if my memory

```
Page 67
 1
            And that's even without respecting
 2
     traditional districting criteria.
 3
               So that district cannot be -- is not
     required by the Voting Rights Act, and because it's
 4
 5
     not required by the Voting Rights Act, it doesn't --
 6
     cannot serve as a compelling interest to justify the
 7
     drawing of a district in Northern Florida based on
 8
     race, okay.
 9
               So the only -- the only question then is
10
     whether or not mere compliance with the Florida
11
     Constitution alone by itself is a compelling
12
     interest to justify a race-based district.
13
               And in this context, where you're having to
14
     ignore all traditional districting criteria, which
15
     is what the federal courts look at to determine
16
     whether or not, you know, the district is necessary,
17
     it cannot be a compelling interest, for the same
18
     reason that we would never say that, if Florida had
19
     a law segregating the schools, that that would
20
     somehow trump the Equal Protection Clause.
21
     Because, you know, the Florida Constitution says so.
22
               The only point -- my only point is mere
23
     reliance on the Florida Constitution cannot by
24
     itself be enough. Now, don't get me wrong. That's
25
     not to say that there are other applications of the
```

```
Page 68
     Florida Constitution's non-diminishment standard
 1
 2
     that could be or that could survive strict scrutiny.
 3
               One example would be if you had a
 4
     sufficiently compact African American community,
 5
     right, in a district. You can't necessarily just
 6
     carve up that district. That perhaps -- that
 7
     perhaps could satisfy strict scrutiny.
 8
               But what does not and cannot satisfy strict
 9
     scrutiny is trying to cobble together disparate
10
     minority communities from across Northern Florida to
11
     cobble together a district that might perform for
12
     the minority community.
13
               And I think that -- that's where District 5
14
     goes wrong because it's clearly cobbled together.
15
     It's clearly a gerrymander, not unlike the preceding
     district that went from Jacksonville down to
16
17
     Orlando, you know, as a salamander-type district
     that went from Jacksonville down to Orlando.
18
19
               But that's the -- that's the fundamental
20
               There's no compelling interest here
21
     because the Voting Rights Act does not require this
     district to be drawn in Northern Florida, and mere
22
23
     compliance alone without more of the non-
     diminishment standard in the Florida Constitution
24
     cannot satisfy strict scrutiny, at least as the
25
```

```
Page 69
 1
     Supreme Court has explained it.
 2
               And just to put a bell on all of this, I
 3
     mean, the Supreme Court just spoke again just a
 4
     matter of weeks ago and slapped down a Wisconsin map
 5
     for containing, you know, improperly racially drawn
 6
     districts because the --
 7
               CHAIRMAN SIROIS: Sir, if you'd -- if you'd
 8
     bring it in for a landing for us, we have members
 9
     with other questions.
10
               RYAN NEWMAN: Thank you. I could go on and
11
          To -- yeah. So the Wisconsin -- the Supreme
     Court came in, sort of struck down the Wisconsin --
12
13
     you know, a summary reversal of the Wisconsin maps
14
     for not satisfying strict scrutiny.
15
               So strict scrutiny is a very, very high --
16
     very high standard, and it just wouldn't satisfy it
17
     in this context.
18
               CHAIRMAN SIROIS: Thank you.
               Representative Benjamin, I've put you on
19
20
     the list for our second --
21
               REPRESENTATIVE BENJAMIN: Well --
22
               CHAIRMAN SIROIS: -- round of questions.
23
               REPRESENTATIVE BENJAMIN: -- I don't -- I
     don't have -- well --
24
25
               CHAIRMAN SIROIS: Let me --
```

```
Page 70
 1
               REPRESENTATIVE BENJAMIN: -- just thank
 2
     you, Mr. Chair, because that's the heart and the
 3
     crux of the changes that were made, and I think that
 4
     analysis was much needed. Thank you.
 5
               CHAIRMAN SIROIS: Thank you, Representative
 6
     Benjamin.
 7
               Representative Joseph, you're recognized.
 8
               REPRESENTATIVE JOSEPH: Thank you,
 9
    Mr. Chair.
10
               Wow, so many questions. Earlier, you were
11
     asked in the Senate to define race neutral in your
12
     approach in drawing these maps. Can you define that
13
     for us please?
14
               CHAIRMAN SIROIS: Mr. Kelly.
15
               ALEX KELLY: Thank you, Mr. Chair.
               Essentially not factoring in race as I'm
16
17
     drawing a district.
18
               CHAIRMAN SIROIS: Representative Joseph.
19
               REPRESENTATIVE JOSEPH: What, if any,
20
     analysis did you do regarding retrogression in
21
     creating these maps to analyze both black
22
     representation and Hispanic representation or Latino
23
     representation?
24
               CHAIRMAN SIROIS: Mr. Kelly.
25
               ALEX KELLY: Thank you, Mr. Chair.
```

```
Page 71
 1
               Great question. And I didn't have a need
 2
     to with the districts that I was drawing.
 3
     didn't do any kind of analysis like that. Like I
 4
     didn't do any kind of functional analysis.
 5
               CHAIRMAN SIROIS:
                                 Representative Joseph.
 6
               REPRESENTATIVE JOSEPH: Thank you,
 7
     Mr. Chair.
 8
               Looking at your version of, I guess, CD 26,
 9
     which spans from the Everglades to Collier County in
10
     Miami all the way to Hialeah, talk to us about your
     premise in drawing that particular map in crossing
11
12
     over the way you did.
13
               CHAIRMAN SIROIS: Mr. Kelly.
14
               ALEX KELLY: Sure.
                                   Thank you, Mr. Chair.
15
               So that district -- if you -- and if you
16
     think about it in the context of the district that
17
     the Legislature drew and where I made changes, the
     eastern boundaries of the district in Miami-Dade
18
19
     County are identical to the boundaries that the
20
     Legislature drew. The western half of the county is
21
     the portions of the -- portions of the district, I
22
     should say, that I drew.
23
               So as I was approaching that area with
24
     District 18, I described earlier that I was in need
25
     of population to complete District 18, and I
```

Page 72 assigned Hendry County, the totality of Hendry 1 2 County as a whole county, to district 18. 3 some major roadways in the unincorporated Immokalee 4 area of northern Collier, I then moved a little bit 5 of Collier County into District 18 as well, again 6 though using those major roadways, not splitting any 7 cities in the process. 8 The result of that, I made changes to 9 District 26 exclusively in the -- in the Hendry 10 County side, pulling that district out of Hendry 11 County in its entirety and moving that district, 12 District 26 then, further east into unincorporated 13 East Naples basically and utilizing the major 14 roadways there. There's a few waterways as well, so 15 trying to utilize some clear, natural boundaries. 16 Overall, as I mentioned earlier in my 17 testimony, the Hispanic voting age population of the 18 district is still quite high. It's a little more 19 than 73 percent Hispanic voting age population. 20 again, I didn't change any of the boundaries in the 21 Miami-Dade County side of the district, just 22 exclusively in the Collier and Hendry side of the 23 district. 24 CHAIRMAN SIROIS: Representative Joseph. 25 Thank you, REPRESENTATIVE JOSEPH:

EXHIBIT 4

PATTERSON BELKNAP WEBB & TYLER LLP 1133 AVENUE OF THE AMERICAS NEW YORK, NY 10036-6710

Client's File No.: <u>Z9999-800433</u>

AFFIDAVIT OF SERVICE

Index Number: 4:22-cv-109-AW/MAF

Date Filed: Court Date:

March 28, 2023

Plaintiff

UNITED STATES DISTRICT COURT FOR THE NORTHERN DISTRICT OF FLORIDA

COMMON CAUSE FLORIDA, et al.,



CORD BYRD, IN HIS OFFICIAL CAPACITY AS FLORIDA SECRETARY OF STATE,

E Large	Pefendant
STATE OF	TEXAS COUNTY OF TRAVIS SS.:
	aned being duly sworn deposes and says: that deponent is not a party to this action, is over 18 years of age and
	e State of Texas
That on the fo	ollowing date: February 24, 2023 , at the following time: 2:30 PM ,
at Subpoens	1219 S. LAMAR BLVD. APT 804, AUSTIN, TX 78704 deponent served the within a to Testify at a Deposition in a Civil Action and Federal Rule of Civil Procedure 45 (c), (d), (e), and (g) (Effective 12/1/13)
X Papers s	so served were properly endorsed with the Index Number.
Upon: A	ADAM FOLTZ
⊠Individual	By delivering a true copy thereof to said recipient personally; deponent knew the person so served to be the individual described therein.
Responsible Person	Maidrainh
	a true copy thereof, a person of suitable age and discretion. Said premises being the defendant / respondent's [] dwelling place [] place of business/employment [] last known address within the State. [] usual place of abode
Mail	A copy thereof was deposited in a postpaid, properly addressed envelope, marked "Personal and Confidential" in a depository maintained by the U. S. P. S. and mailed First Class mail to the above address on
Corporation LLC / LLP	By delivering to and leaving with said individual to be who specifically stated he/she was authorized to accept service on behalf of the Corporation/Government Agency/Entity.
Affixing To Door	By affixing a true copy thereof to the door, being the defendant/respondent's [] dwelling place [] place of business/employment [] last known address within the State. [] usual place of abode
Previous Attempts	Deponent previously attempted to serve the above named defendant/respondent on:
Description of Recipient	Sex: Male Color of skin White Color of hair: Black Age: 36 - 50 Yrs. Height: 5ft 4inch - 5ft 8inch Weight: 131-160 Lbs. Other Features:
WITNESS FEES	Subpoena Fee Tendered in the amount of \$40.00.
MILITARY SERVICE	I asked the person spoken to whether defendant was in active military service of the United States in any capacity whatever and received a negative reply. The source of my information and the grounds of my belief are the conversations and observations above narrated.
Other	
	$-\tau \tau M$
	T 27 2022
Sworn to be	efore me on £3. £1, £3
511	PROCESS SERVER - PRINT NAME BELOW SIGNATURE Thomas Kroll
M	PROCESS SERVER LICENSE # PSC 3012
Couri	r Support, Inc., 265 Post Are #150, West Out. NY 11500 LICENSE #1382542 Work Order # 1469565
	OF TEXE 1040T NO. 1040T NO
	William Landin

STATE OF
TEXAS)
) SS:
COUNTY OF)
The undersigned, Scott L. Thoras, does hereby certify that he/she is a
notary public licensed by the <u>STATE</u> of <u>TEXAS</u> , and that he she witnessed
the signature of Thomas Know, as applied to the foregoing Affidavit of Service,
which was signed on <u>Feb.</u> 27, 20 23. The manner in which same was signed
was and is in conformity with the laws of the <u>STATE</u> of <u>TEXAS</u> ,
which is the place where same was signed.
IN WITNESS OF, I have hereunto set my hand this <u>37</u> day of <u>Fcs</u> , 20 <u>33</u>

Notary Public Commission No.

EXHIBIT 5

Case 4:22-cv-00109-AW-MAF Document 156-5 Filed 05/19/23 Page 2 of 2

PATTERSON BELKNAP WEBB & TYLER LLP 1133 AVENUE OF THE AMERICAS NEW YORK, NY 10036-6710

AFFIDAVIT OF SERVICE

Index Number: 4:22-cv-109-AW/MAF

Client's File No .:

Date Filed:

Court Date: May 18, 2023

UNITED STATES DISTRICT COURT FOR THE NORTHERN DISTRICT OF FLORIDA



Common Cause Florida, et al.,

Cord Byrd, in his official capacity as Florida Secretary of State,

Plaintiff

		nt
STATE OF	VIRGINIA COUNTY OF CHESTERFIELD SS.:	
The undersignesides in the	gned being duly sworn deposes and says: that deponent is not a party to this action, is over 18 years of age and se State of Virginia	
	following date: April 17, 2023 , at the following time: 7:03 PM	
at	12100 DAMANAGOD TERRAGE MIRLOTHIAN	
Subpoena t	to Testify at a Deposition in a Civil Action and Federal Rule of Civil Procedure 45 (c), (d), (e), and (g) (Effective 12/1/13) an Attachment	d
X Papers	so served were properly endorsed with the Index Number.	
Upon: 1	THOMAS M. BRYAN	
⊠Individual	By delivering a true copy thereof to said recipient personally; deponent knew the person so served to be the individual described therein	١.
	By delivering to and leaving with	
Person	a true copy thereof, a person of suitable age and discretion. Said premises being the defendant / respondent's [] dwelling place [] place of business/employment [] last known address within the State. [] usual place of abode	
Mail	A copy thereof was deposited in a postpaid, properly addressed envelope, marked "Personal and Confidential" in a depository maintaine by the U. S. P. S. and mailed First Class mail to the above address	∍d
Corporation LLC / LLP	By delivering to and leaving with said individual to be who specifically stated he/she was authorized to accept service on behalf of the Corporation/Government Agency/Entity.	_
Affixing To Door	By affixing a true copy thereof to the door, being the defendant/respondent's [] dwelling place [] place of business/employment [] last known address within the State. [] usual place of abode	nt
Previous Attempts	Deponent previously attempted to serve the above named defendant/respondent on:	
Description of Recipient	Sex: Male Color of skin White Color of hair: Brown Age: 36 - 50 Yrs. Height: 5ft 9inch - 6ft 0inch Weight: 131-160 Lbs. Other Features:	-
WITNESS FEES	Subpoena Fee Tendered in the amount of \$40.00.	
SERVICE	I asked the person spoken to whether defendant was in active military service of the United States in any capacity whatever and received a negative reply. The source of my information and the grounds of my belief are the conversations and observations above narrated.	
Other	mission exp. 11/30/24 COMMISSION NUMBER 237445 efore me on 4-18-2023 WEALTH OF PROCESS SERVER - PRINT NAME BELOW SIGNATURE David M. Hester, Jr.	
My Com	mission exp. $11/30/24$ COMMISSION NUMBER NUMBER 237445	
Donne	David M. Hester, Jr.	:

PROCESS SERVER LICENSE #

COURT SUPPORT, INC., 265 POST AVE #150, WESTBURY, NY 11590 LICENSE #1382542

Work Order # 1471392

EXHIBIT 6

IN THE UNITED STATES DISTRICT COURT FOR THE NORTHERN DISTRICT OF FLORIDA TALLAHASSEE DIVISION

Common Cause Florida, FairDistricts Now, Florida State Conference of the National Association for the Advancement of Colored People Branches, Dorothy Inman-Johnson, Brenda Holt, Leo R. Stoney, Myrna Young, and Nancy Ratzan,

Plaintiffs,

v.

Cord Byrd, in his official capacity as Florida Secretary of State,

Defendant.

Case No.: 4:22-cv-109-AW-MAF

EXPERT REPORT OF MATTHEW BARRETO, Ph.D. AND KASSRA A.R. OSKOOII, Ph.D. ON BEHALF OF COMMON CAUSE FLORIDA, et al., PLAINTIFFS

April 3, 2023

DECLARATION OF MATTHEW BARRETO, PHD AND KASSRA A.R. OSKOOII, PHD

I. Introduction

- 1. I, Matthew A. Barreto, am over 18 years of age and am competent to testify.
- 2. I am a Professor of Political Science and Chicana/o Studies at the University of California, Los Angeles ("UCLA"). I was appointed to the position of Full Professor with tenure at UCLA in 2015. Prior to that, I was a tenured Full Professor of Political Science at the University of Washington ("UW"), and before that, tenured Associate Professor from 2009 to 2014 and started as Assistant Professor from 2005 to 2009 at UW. At UCLA, I am the faculty director of the Voting Rights Project in the Luskin School of Public Affairs and teach a year-long course on the Voting Rights Act ("VRA"), focusing specifically on social science statistical analysis, demographics, and district mapping analysis that are relevant in redistricting expert reports. I have written expert reports and been qualified as an expert witness more than three-dozen times in federal and state voting rights and civil rights cases. I have published peer-reviewed, social science articles specifically about minority representation, voting patterns and racially polarized voting and have co-authored a software package for use in understanding district performance and racial voting patterns in redistricting cases.
- 3. I have been retained as an expert consultant by counties and states across the country in many matters, advising them on redistricting as it relates to compliance with state and federal requirements. As an expert witness in VRA lawsuits, my testimony has been relied on by courts to find in favor of challenges to maps drawn by both Republicans and Democrats. In March 2022, a federal court relied on my analysis of district boundaries and voting patterns to strike down the defendants' maps that diluted the African American vote, and order a new map in Baltimore, Maryland.

- 4. I hold a Ph.D. in Political Science from University of California at Irvine. I have attached my Curriculum Vitae as **Exhibit 1**.
- 5. In this matter, I have been assisted by Dr. Kassra A. R. Oskooii, tenured Associate professor and Provost teaching fellow of Political Science and International Relations at the University of Delaware. Dr. Oskooii and I have worked on previous voting rights analyses together, including mapping and districting analyses, and we have co-authored peer-reviewed social science articles on racially polarized voting patterns. Dr. Oskooii's research and teaching focuses on American political behavior, political methodology, political psychology, political representation, voting rights, and redistricting. Dr. Oskooii has published numerous peer-reviewed, social science articles in leading journals, including Sociological Methods and Research, Political Behavior, Public Opinion Quarterly, Political Psychology, British Journal of Political Science, Electoral Studies, Perspectives on Politics, Urban Affairs Review, State Politics and Policy Quarterly, and Journal of Public Policy.
- 6. Of relevance to this report, Dr. Oskooii and I have co-authored a 2022 article in the journal Sociological Methods and Research titled "Estimating Candidate Support in Voting Rights Act Cases: Comparing Iterative El & El-RxC Methods." We have also co-developed a software package called "eiCompare," which enables social scientists to use aggregate-level election data to estimate individual-level voting behavior by racial or ethnic group affiliations and evaluate the performance of enacted, proposed, or illustrative electoral maps.
- 7. Dr. Oskooii has been retained as an expert witness in redistricting and voting rights cases such as *Dickenson Bay Area NAACP Branch v. Galveston County*, No. 22-cv-117-JVB (S.D. Tex.), *Baltimore County Branch of the NAACP v. Baltimore County*, No. 21-cv-03232-LKG (D. Md.), and *Reyes v. Chilton*, No. 4:21-cv-05075-MKD (E.D. Wash.). He has also been retained as an expert to advise jurisdictions on redistricting and voting rights compliance,

including by the State of Maryland. Dr. Oskooii holds a Ph.D. in Political Science from the University of Washington with specialization in American politics and political methodology, and his Curriculum Vitae is attached as **Exhibit 2**.

- 8. I am being compensated for my work on this case at my standard rate of \$450 per hour. Dr. Oskooii is being compensated at a rate of \$300 per hour. Our compensation is not contingent upon our findings or on the result of this proceeding.
- 9. References to documents and data we include in this Declaration are meant to provide examples of supporting information but are not intended to be comprehensive or exhaustive lists of all known support. The information in this Declaration is based upon information that has been made available to us or known to us to date. Our work in this matter is ongoing, and we reserve the right to modify or supplement any conclusions as additional information is made available or as we perform further analysis.

A. Scope of Work and Summary Findings

10. We were retained by Plaintiffs' attorneys to assess the enacted Congressional District map passed by the Florida Legislature on April 19, 2022 and signed by Florida Governor Ronald DeSantis. In particular, we analyzed whether or not the adopted map diluted minority voting strength and diminished opportunities to elect their candidates of choice¹, as compared to (i) the benchmark map, as well as (ii) other unenacted maps proposed by the Florida Legislature. We also reviewed voting patterns by race and ethnicity to determine if Black and other racial or ethnic groups were cohesive in support of preferred candidates as compared to white, non-Hispanic voters. Finally, we examined statements by Governor DeSantis and other policy

¹ The preferred candidate of minority voters, regardless of that candidate's race or ethnicity, is called a "candidate of choice."

making officials to evaluate whether their public statements matched actual outcomes in the adopted map.

- 11. We conclude that the enacted map, "C0109," dilutes and diminishes minority voting strength across the state of Florida and the following:
 - a. Florida's population growth over the last decade was driven by non-white populations, which are solely responsible for the population increase that resulted in one additional Congressional seat being apportioned to Florida in 2021.
 - b. Despite minority population growth and white population share decline, the adopted Congressional map dismantles a Black-performing district and diminishes opportunities for minority voters to elect candidates of their choice as compared to the benchmark map and alternative options passed by the Florida Legislature.
 - c. Across Northern Florida, Black voters are cohesive and vote together for their preferred candidates while white voters bloc vote against Black-preferred candidates. The adopted map cracks a Black community of interest and dilutes Black voting strength by eliminating a Black-performing district.
 - d. In Central Florida, the adopted map cracks Black and Hispanic communities and diminishes opportunities for minority voters to elect candidates of choice. In the benchmark map, "FLCD2016," minority voters were large enough in size to influence electoral outcomes and elect minority candidates of choice from Tampa to Orlando in four districts, however in the adopted map, despite gaining an extra seat in apportionment, minority voters have one fewer opportunity district than before.

- e. In South Florida, the adopted map closely adheres to racial neighborhood boundaries well beyond any supposed voting rights justification, including overly packing Black and Hispanic populations. The adopted map makes additional race-centered boundary changes beyond the benchmark or alternative maps with no other justification other than packing Black and Hispanic populations.
- f. Statements made by Florida Governor DeSantis and members of his administration about why the maps passed by the Legislature were vetoed and why the enacted map was preferred are inconsistent with the actual facts and data.

B. Data and Analytical Approach

- 12. For most of our analyses, we rely on the latest redistricting data available in downloadable format from Florida's official 2022 redistricting website, which was created by the Florida House of Representatives and the Florida Senate (https://www.floridaredistricting.gov/pages/resources). The data contains the population demographic, voter registration and turnout, and election data that is also found in the Legislature's Redistricting Portal available here:

 https://web.floridaredistricting.esriemcs.com/redistricting/. This data is made available to Florida Legislature members, staff, and the public, and has been relied upon by the state of Florida to produce reports on population summary and statistics, as well as boundary, district
- 13. We supplement this data by using Dave's Redistricting Application ("DRA") (https://davesredistricting.org/maps#home) to obtain 2020 5-Year American Community Survey ("ACS") Citizen Voting Age Population Data by race and ethnicity for all the Congressional

compactness, and functional/electoral performance analyses.²

² For example, see here: https://www.floridaredistricting.gov/pages/submitted-plans and here: https://www.flsenate.gov/Session/Redistricting/MapsAndStats.

districts ("CD") across the different Congressional maps that we examine herein. Additionally, we rely on DRA to obtain statewide general elections data from 2016-2020 to produce election composites for the partisan scores³ that we report by Congressional districts and maps. In constructing the partisan lean composite scores, we used all the election results available on DRA for the state of Florida, which includes the 2016 and 2020 presidential elections, 2016 and 2018 senatorial elections, 2018 gubernatorial election, and the 2018 election for attorney general. To obtain Congressional election results, we sourced data from the Florida Department of State, Division of Elections website

(https://results.elections.myflorida.com/Index.asp?ElectionDate=11/8/2022&DATAMODE=0.

- 14. We downloaded map boundaries from Florida's redistricting website (https://www.floridaredistricting.gov/). This includes boundaries for the FLCD2016 map ("Benchmark"), the enacted FLCD2022 map ("Adopted", "C0109"), map S035C8060 passed by the Florida Senate on January 19, 2022 ("SC8060"), map H00C8019 passed by both Florida House and Senate on March 4, 2022 ("HC8019"), and map H00C8015 passed by both Florida House and Senate on March 4, 2022 as a secondary map that was intended to be enacted if the primary map (i.e., HC8019) was found to be invalid by the court ("HC8015"). We also downloaded map boundaries for the 2022 State House and Senate maps.
- 15. To produce map boundary comparison figures, we used ArcGIS redistricting application developed by Esri (https://www.esri.com/en-us/arcgis/about-arcgis/overview) and imported block group level 2020 Decennial Census redistricting data (P.L. 94-171) as reported by the U.S. Census Bureau to depict population concentrations by race and ethnicity.

³ For more information on DRA's composite partisan scores, see: https://medium.com/dra-2020/district-statistics-280ea441569b

⁴ The benchmark and enacted Congressional map shapefiles can also be found here: https://www.flsenate.gov/Session/Redistricting/MapsAndStats

- 16. Other population demographic data was obtained from the 2010 and 2020 Decennial Census redistricting data (P.L. 94-171). We also obtained data from the U.S. Census American Community Survey (ACS) for 2021. When the ACS releases the 2022 data, we plan to analyze any changes in population demographics.
- 17. To conduct functional/electoral performance analyses, we used Florida's Esri Redistricting Online Application and associated data made available here: https://web.floridaredistricting.esriemcs.com/redistricting/. For ease of presentation, we produced functional/electoral performance plots by Congressional districts using the ggplot2 package (https://ggplot2.tidyverse.org/reference/ggplot.html) in R, which is a statistical computing and graphics software (https://www.r-project.org).
- 18. To empirically examine racial and ethnic groups' candidates of choice, we conducted racially polarized voting ("RPV") analyses using Ecological Inference ("EI")⁵, which has been deemed the "...benchmark method courts rely upon to evaluate RPV patterns in voting rights lawsuits." More specifically, we estimated candidate vote choice by race and ethnicity using King's Iterative EI ⁷ and EI Rows by Columns ("RxC")⁸ methods available in the "eiCompare" R software package⁹ available on GitHub (https://github.com/RPVote/eiCompare). For all the

⁵ "Ecological inference is the process of using aggregate (i.e., "ecological") data to infer discrete individual-level relationships of interest when individual-level data are not available." (page 2) King, G. and Roberts, M., 2012. EI: a (n R) program for ecological inference. *Harvard University*.

⁶ Barreto, M., Collingwood, L., Garcia-Rios, S. and Oskooii, K.A., 2022. Estimating candidate support in Voting Rights Act cases: Comparing iterative EI and EI-R× C methods. *Sociological Methods & Research*, 51(1), pp.271-304 (quote at p.276).

⁷ King, G., 2013. A solution to the ecological inference problem. In *A Solution to the Ecological Inference Problem*. Princeton University Press.

⁸ Rosen, O., Jiang, W., King, G. and Tanner, M.A., 2001. Bayesian and frequentist inference for ecological inference: The R×C case. *Statistica Neerlandica*, 55(2), pp.134-156.

⁹ Collingwood, L., Oskooii, K., Garcia-Rios, S. and Barreto, M., 2016. eiCompare: Comparing Ecological Inference Estimates across EI and EI: RxC. *R J.*, 8(2), p.92.

RPV analyses, we rely on election data and voter turnout by year and race/ethnicity made available on Florida's official 2022 redistricting website.

- 19. We have reviewed the Fair Districts Amendments to the Florida Constitution, Fla. Const. Art. III, § 20. We understand that Section 20 of the Florida Constitution regulates Congressional reapportionment. This provision includes "Tier 1" standards and "Tier 2" standards. Tier 1 standards require that: (1) no apportionment plan or district shall be drawn with the intent to favor or disfavor a political party or an incumbent; (2) districts shall not be drawn with the intent or result of denying or abridging the equal opportunity of racial or language minorities to participate in the political process or to diminish their ability to elect representatives of their choice; and (3) districts shall consist of contiguous territory. Fla. Const. Art. III, § 20(a). Tier 2 standards, which are subordinate to Tier 1 standards in the event of a conflict, require that: (1) districts shall be as nearly equal in population as is practicable; (2) districts shall be compact; and (3) where feasible, districts shall utilize existing political and geographical boundaries.¹⁰
- 20. We have also reviewed the April 3, 2023 Expert Report by Professor Morgan Kousser and have relied on the information he has presented.

¹⁰ Fla. Const. Art. III, § 20 provides that: "(a) No apportionment plan or individual district shall be drawn with the intent to favor or disfavor a political party or an incumbent; and districts shall not be drawn with the intent or result of denying or abridging the equal opportunity of racial or language minorities to participate in the political process or to diminish their ability to elect representatives of their choice; and districts shall consist of contiguous territory;" "(b) Unless compliance with the standards in this subsection conflicts with the standards in subsection (a)1 or with federal law, districts shall be as nearly equal in population as is practicable; districts shall be compact; and districts shall, where feasible, utilize existing political and geographical boundaries;" and "(c) The order in which the standards within subsections (a) and (b) of this section are set forth shall not be read to establish any priority of one standard over the other within that subsection."

II. Findings

A. Changing Demographics in Florida

21. Examining population changes reported in Table 1 across the 2010 to 2020 decennial Census reveals that Florida's total population grew by about 2.7 million during that decade. This growth resulted in the net gain of one additional Congressional seat for Florida under national apportionment, bringing Florida's total to 28 Congressional districts. However, the growth was not equal across racial and ethnic groups, with white, non-Hispanic population growing the slowest at only about a 2% growth rate. Indeed, Florida's population is considerably less white today than it was ten years ago. According to decennial Census data, Florida was 57.9% white in 2010 and fell to 51.5% white in 2020, a drop of 6.4 percentage points. In direct contrast, the non-white population in Florida grew at a rate 11.7 times more rapidly than the white population. Overall, Florida's white population grew by 215,822 while Florida's non-white population grew by 2,521,114 in ten years. According to the Florida Constitution, these racial and ethnic population changes must be reflected in the adopted redistricting map—"districts shall not be drawn with the intent or result of denying or abridging the equal opportunity of racial or language minorities to participate in the political process or to diminish their ability to elect representatives of their choice." Fla. Const. Art. III, § 20(a).

Table 1: Population Change State of Florida, 2010 – 2020 Decennial Census

	2010 Ce	ensus	2020 Cer	nsus	Char	Diff	
Total Population	18,801,251		21,538,187		2,736,936	14.6%	
Hispanic	4,223,800	22.5%	5,697,240	26.5%	1,473,440	34.9%	4.0%
Non-Hispanic	14,577,451	77.5%	15,840,947	73.6%	1,263,496	8.7%	-4.0%
White	10,884,681	57.9%	11,100,503	51.5%	215,822	2.0%	-6.4%
Black	2,851,091	15.2%	3,127,052	14.5%	275,961	9.7%	-0.6%
American Indian	47,265	0.3%	42,169	0.2%	-5,096	-10.8%	-0.1%
Asian	445,216	2.4%	629,626	2.9%	184,410	41.4%	0.6%
Native Hawaiian PI	9,725	0.1%	11,521	0.1%	1,796	18.5%	0.0%
Other	48,462	0.3%	137,933	0.6%	89,471	184.6%	0.4%
Two or More Races	291,011	1.6%	792,143	3.7%	501,132	172.2%	2.1%

- 22. The population change trends are even more stark when considering the most recent data from the Census Bureau, the 1-year American Community Survey ("ACS"). According to the 2021 ACS data reported in Table 2, the white population's share of the statewide population has continued to shrink, dropping from 51.5% to 51.1% in just one year. Despite the fact that whites only represent 51% of the state population, 20 of 28 Congressional districts (71%) are represented by white voters' candidates of choice.
- 23. Looking closer at the population shifts across ten years of ACS data representing the two redistricting years (2011 to 2021) makes clear that among the four largest racial and ethnic groups in the state, the smallest raw growth, and the smallest growth rate was among white, non-Hispanics. From 2011 to 2021 Florida added 2,511,214 non-whites for a growth rate of 30.9% compared to white growth of only 212,372 for a growth rate of 1.9%.

Table 2: Population Change of the State of Florida, 2011 – 2021 Census 1-year ACS

	2011 A	CS	2021 A	CS	Chan	ige	Diff
Total Population	19,057,542		21,781,128		2,723,586	14.3%	
White NH alone	10,927,459	57.3%	11,139,831	51.1%	212,372	1.9%	-6.2%
Hispanic	4,355,051	22.9%	5,830,915	26.8%	1,475,864	33.9%	3.9%
Black alone or in comb.	3,245,366	17.0%	3,848,174	17.7%	602,808	18.6%	0.6%
Asian alone or in comb.	585,292	3.1%	822,675	3.8%	237,383	40.6%	0.7%
Total non-White	8,130,083	42.7%	10,641,297	48.9%	2,511,214	30.9%	6.2%

B. The Adopted Congressional Plan Cracks and Dilutes Black Voting Strength in Northern Florida

- 24. The benchmark map contains a district in Northern Florida that elects Black voters' preferred candidates of choice to Congress. In elections throughout the decade for 2012, 2014, 2016, 2018, and 2020 African American preferred candidates¹¹ have been able to win election to Congress in what had been numbered Florida's 5th Congressional District.
- 25. The enacted map signed by Governor DeSantis purposefully cracks and dilutes
 African American voting strength in Northern Florida and resulted in no Black-preferred
 candidates elected to office in the Northern Florida region under the new Congressional map,
 C0109. For the first time since 1992, the large and cohesive Black community in Northern
 Florida was not able to elect a candidate of choice to Congress in the 2022 election. African
 American incumbent Alfred Lawson was drawn out of his former district and into a new district

¹¹ Different versions of the minority district in Northern Florida; referred here as "the district." Corrine Brown won the district in 2012 and 2014. In 2016, 2018, 2020 Alfred Lawson won the district.

(CD2) and lost to Neal Dunn by nearly 20 percentage points. Dunn was heavily preferred by white voters, while Lawson was heavily preferred by Black voters.

- 26. As reported in Table A1 in **Appendix A**, Representative Lawson's former district (CD5) was a majority-minority voting age population ("VAP"), and citizen voting age population ("CVAP") district with the largest share of the eligible electorate being Black (46.7%) and represented a clear and cohesive community of interest. Other maps proposed and passed by the Florida Legislature kept, to different degrees, this district intact. In stark contrast, the adopted map split apart and cracked the Black population, separating it within the city of Jacksonville as well as areas connected to Tallahassee.
- 27. We outline these changes in detail, beginning by visually depicting the cracking of the Black population in the benchmark CD5. Figure 1 shows Northern Florida's Congressional benchmark district boundaries in solid black lines with the adopted Congressional district boundaries overlayed on top of the benchmark boundaries with dashed red lines. This graphic, and all the other map Figures presented herein, were produced for illustrative purposes with ArcGIS redistricting application to visualize VAP racial and ethnic group concentration at the Census block group-level based on the 2020 Decennial Census redistricting data (P.L. 94-171). The map Figures are color-coded with dots to depict the VAP concentration of the three largest racial and ethnic groups in the state of Florida: the green dots represent the non-Hispanic Black or African American VAP, the pink dots represent the non-Hispanic white VAP, and the orange dots represent the Hispanic VAP. As this Figure 1 and the zoomed-in Figure 2 illustrate, the adopted map cracks the Black VAP in benchmark CD5, dispersing the population across the newly adopted CDs 2, 3, 4, and 5.

Figure 1: Congressional District boundaries of the 2016 benchmark versus 2022 adopted map, Northern Florida



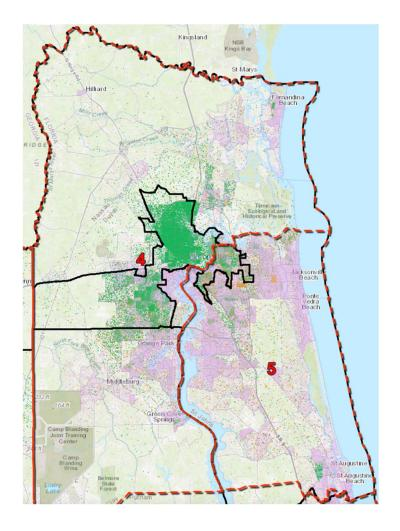
Figure 2: Congressional District boundaries of the 2016 benchmark versus 2022 adopted map, Northern Florida (zoomed-in)



28. The cracking of the Black VAP is clearly visible in two areas of Northern Florida. Within the city of Jacksonville, the adopted boundaries cut through the high-density Black VAP Census block groups, placing the Eastern part of the city in the newly adopted CD5 and the Western part of the city in the adopted CD4 (*see* Figure 3). The division between CD4 and CD5 in Jacksonville is created exactly where the high-density Black VAP Census block groups are located, as illustrated by the heavy concentration of green dots on the map. To accomplish this sort of cracking, the map boundary lines run through the middle of the St. Johns River from

Mathews bridge all the way down to where the boundaries of the adopted CD6 begin, at which point no bridge or roadway connects CD4 to CD5.

Figure 3: Congressional District boundaries of the 2016 benchmark versus 2022 adopted map, Jacksonville Region

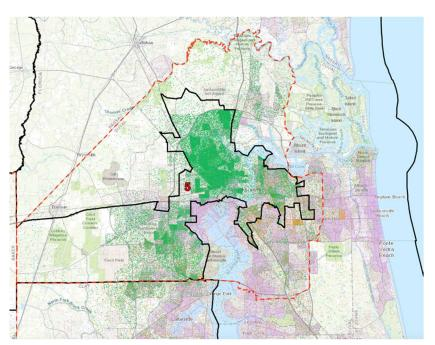


- 29. The adopted boundaries also cuts off all the Black VAP areas outside of Jacksonville that connected the benchmark CD5 to Tallahassee, cracking this population into adopted CDs 2 and 3.
- 30. As illustrated in Figures B1 and B2 in **Appendix B**, maps SC8060 and HC8015 retain much of the CD5 benchmark boundaries. As shown in Figure B3, the HC8019 map boundaries

do not extend to Tallahassee, but the plan makes a reasonable attempt to create a visually compact district that keeps much of the city of Jacksonville intact. In contrast to the adopted map, HC8019 boundaries only cross the St. Johns River through the Henry H. Buchman Bridge so that Northern Florida residents can travel from the East to the West side of Jacksonville and remain in CD5. This cut-off point is also logical because it is where the Southwest boundary line of the city is located.

31. HC8019's CD5 boundaries closely resemble the shape and boundaries of the adopted State Senate Legislative District 5, which also keep much of the city of Jacksonville and the high-density Black population areas intact. While Governor DeSantis rejected HC8019, he did not object, interfere, or comment on the State Senate Legislative District 5 boundaries. Figures 4 and 5 show the similarities between the CD5 and state Senate District 5 boundaries.

Figure 4: Congressional District boundaries of the 2016 benchmark versus HC8019 map, Jacksonville Region



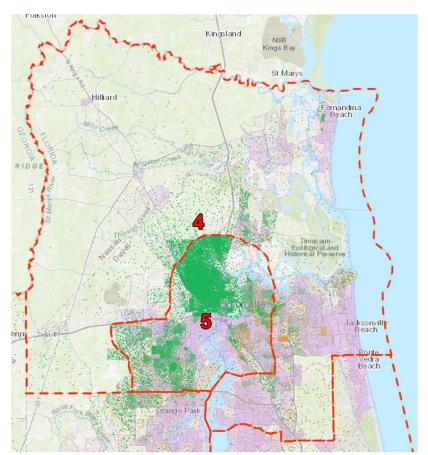


Figure 5: Adopted State Senate District 5 boundaries, Jacksonville Region

- 32. Having visually depicted the patterns of cracking in Northern Florida, we next examine its effects on demographic changes—particularly changes in the Black voting age and citizen voting age population—Black voter registration and voter turnout, and the electoral performance of Black voters' candidates of choice.
- 33. Starting with demographic changes, prior to the 2022 redistricting, benchmark CD5 covered Floridians that tended to be younger, more economically disadvantaged, and less educated than the median Floridian.¹² Floridians in benchmark CD5 had a median age of 35.1 years, compared to the state median of 42.8.¹³ The median household income in benchmark CD5

https://censusreporter.org/profiles/50000US1205-congressional-district-5-fl/ (summarizing American Community Survey 2021 1-year survey data).
 Id.

was \$46,344—about three-quarters of the median income of \$63,062 statewide. 14 22.2% of all persons lived below the poverty line, including 30% of children (under 18 years old), compared to the statewide rate of 13.1% of all persons, and 18% of children. 15 87.3% of Floridians in benchmark CD5 had graduated high school or higher, compared to 89.8% statewide. 16 24.1% of Floridians in benchmark CD5 had a bachelor's degree or higher, compared to 33.2% statewide. 17

34. The 2022 adopted plan cracked the population of benchmark CD5 into CDs 2, 3, 4, and 5. Each of the resulting districts is older, more affluent, and better educated than benchmark CD5, as summarized in Table 3.

Table 3: Demographic Change between Benchmark CD5 and Adopted CDs 2-5, 2021 ACS 1-Year Estimates¹⁸

	Benchmark CD5	Adopted CD2	Adopted CD3	Adopted CD4	Adopted CD5
Median Age	35.1	38.6	40.1	39.1	39.2
Median Household Income	\$46,344	\$56,301	\$52,054	\$61,311	\$77,698
Persons Below the Poverty Line (%)	22.2%	15.8%	17.6%	15.8%	8.7%
Children (under 18) Below the Poverty Line (%)	30.0%	21.1%	19.2%	22.4%	10.5%
High School or Higher Education	87.3%	88.9%	89.9%	90.0%	94.7%
Bachelor's Degree or Higher Education	24.1%	31.5%	28.5%	26.4%	45.0%

35. Table A1 in Appendix A also shows that the benchmark CD5 was a majority-minority VAP and CVAP district composed of 46.2% Black VAP and 46.7% Black CVAP. In CD5,

¹⁴ *Id*.

¹⁵ Id.

¹⁶ Id.

¹⁸ ACS data drawn from https://censusreporter.org/profiles/50000US1205-congressional-district-5-fl/ and https://www.census.gov/mycd/?st=12

Alfred Lawson, the only African American Congressional representative in Northern Florida, won 65.1% of the votes in the 2020 Congressional election. Benchmark CD5 was also the only district in Northern Florida that elected a Black voters' candidate of choice; CDs 1-4 all elected white voters' candidates of choice.

- 36. Contrary to the benchmark map, the enacted 2022 map completely dismantles the only majority-minority district in Northern Florida by cracking the Black population across CDs 2, 3, 4, and 5. As Table A2 in **Appendix A** clearly demonstrates, all five Northern Florida CDs are now majority-white VAP and CVAP districts and elect white candidates of choice.
- 37. Relative to the benchmark CD5, the Black population is significantly reduced in size. In the adopted CD5, African Americans make up only 12.8% of the total VAP and 12.5% of the total CVAP. Analysis of race and voting further shows that the adopted CD5 is now a majority white district which elected John Rutherford, a white candidate of choice, to Congress in an uncontested 2022 contest. In the adopted CD4, African Americans now make up 31.7% of the total VAP and 30.5% of the total CVAP. This district, which is also now majority white, elected white voters' candidate of choice to Congress, Aaron Bean, who defeated Black voters' preferred candidate, LaShonda Holloway, by a wide margin of 21 percentage points. In CD3, where the Black VAP and CVAP are less than 17%, white voters' preferred candidate Kat Cammack easily defeated Danielle Hawk, who was preferred by minority voters, by about 26 percentage points. Finally, the only African American incumbent in Northern Florida lost to incumbent Neal Dunn in the adopted CD2—comprised of less than 24% Black VAP or CVAP—by a wide margin of about 20 percentage points. Dunn was preferred by white voters while Lawson was preferred by Black and other minority voters.
- 38. In contrast to the enacted congressional districts, maps SC8060 and HC8015 retain most of the pre-existing Black population in benchmark CD5. Tables A3 and A4 in **Appendix A**

show that CD5 in both maps are majority-minority districts with about 44% Black VAP and CVAP, which is comparable to about 46% Black VAP and CVAP in the benchmark CD5, and overall over 50% non-white when Black and other minority voters are combined.

- 39. As previously noted, HC8019 makes more changes to the benchmark boundaries of CD5 but retains this district as majority-minority VAP jurisdiction. Since CD5 is retained within the city of Jacksonville, rather than also including Tallahassee, the Black VAP and CVAP population is reduced to 35.3% and 35.5%, respectively, but this district is still over 50% non-white when Black and other minority voters are combined (*see* Table A5 in **Appendix A**).
- 40. In Table 4, we report 2020 general election registered voter statistics for the benchmark CDs. According to Florida's redistricting data, African Americans consist of an estimated 17% (473,653) of registered voters across Northern Florida's five CDs. Of this amount, 81.24% (384,808) are registered Democrats, 15% (71,025) have no party or minor party affiliation, and only 3.72% (17,598) are registered Republicans. The highest concentration of Black registrants is found in CD5, accounting for about 46% (227,599) of total registered voters (494,045).

Table 4: Northern Florida 2020 General Election Registered Voter Statistics by CDs (FLCD 2016 Benchmark Boundaries)

CD	Total	Black	Hispanic	Black	Hispanic	Black	Hispanic	Black	Hispanic
	Registered			Democrats	Democrats	Republicans	Republicans	NPA	NPA
1	598,870	66,369	17,639	50,963	4,945	3,491	6,541	11,913	6,150
2	509,332	48,657	16,128	40,279	5,960	1,958	5,132	6,325	4,905
3	534,101	74,300	35,328	59,040	14,512	3,191	8,630	12,058	12,176
4	637,810	56,728	31,498	42,735	11,244	2,846	9,354	11,079	10,799
5	494,045	227,599	23,604	191,791	10,566	6,112	4,691	29,650	8,240
Total	2,774,158	473,653	124,197	384,808	47,227	17,598	34,348	71,025	42,270

41. In Table 5, we report 2018 general election registration statistics for the benchmark map to illustrate that the Black voter registration patterns detailed above are not unique to the 2020 presidential election year. The 2018 registration statistics show that 209,634 out of 432,034 Black registrants (or 48.5%) in Northern Florida CDs resided in benchmark CD5, with the overwhelming majority (178,222) registered with the Democratic Party.

Table 5: Northern Florida 2018 General Election Registered Voter Statistics by CDs (FLCD 2016 Benchmark Boundaries)

CD	Total	Black	Hispanic	Black	Hispanic	Black	Hispanic	Black	Hispanic
	Registered			Democrats	Democrats	Republicans	Republicans	NPA	NPA
1	539,926	59,290	14,029	46,092	3,870	3,266	5,252	9,928	4,905
2	482,856	45,940	14,286	38,504	5,444	1,845	4,250	5,477	4,469
3	499,011	67,442	31,086	54,088	12,766	2,719	7,407	10,605	10,906
4	578,428	49,728	25,778	37,731	8,974	2,505	7,582	9,434	9,123
5	457,693	209,634	20,083	178,222	9,006	5,457	3,842	25,883	7,128
Total	2,557,914	432,034	105,262	354,637	40,060	15,792	28,333	61,327	36,531

42. In Table 6, we detail changes in the 2020 general election Black voter registration between the enacted and the benchmark map. This analysis provides more nuanced evidence of cracking. The adopted map removed an estimated 168,382 (or about 74%) of Black registrants

from Benchmark CD5, largely adding them to the adopted CD2 and CD4. Of the Black registrants removed from benchmark CD5, 147,240 (or 76.8%) were Black Democrats and 3,168 Black Republicans. The 2018 general registration differences reported in Table 7 are consistent with the 2020 findings: 156,559 Black registrants were moved out of the benchmark CD5 and distributed to other Northern Florida CDs (primarily CD2 and CD4).

Table 6: 2022 Adopted v. 2016 Benchmark Map 2020 General Election Registration Differences by Northern Florida CDs

CD	Total Difference	Black	Hispanic	Black Democrats	Hispanic Democrats	Black Republicans	Hispanic Republicans	Black NPA	Hispanic NPA
1	-27,651	-1,175	-413	-825	-114	-173	-180	-180	-135
2	37,948	66,699	442	58,071	1,323	982	-840	7,729	82
3	-15,781	-5,481	-26	-1,904	1,225	-725	-317	-2,852	-949
4	-91,196	103,241	-5,539	87,529	-1,874	3,020	-2,410	12,757	-1,164
5	45,752	-168,382	8,227	-147,240	1,152	-3,168	4,297	-17,926	2,855

Table 7: 2022 Adopted v. 2016 Benchmark Map 2018 General Election Registration Differences by Northern Florida CDs

CD	Total	Black	Hispanic	Black	Hispanic	Black	Hispanic	Black	Hispanic
	Difference			Democrats	Democrats	Republicans	Republicans	NPA	NPA
1	-24,026	-1,079	-284	-801	-85	-163	-118	-137	-101
2	41,510	63,787	1,192	55,940	1,276	949	-386	7,001	390
3	-16,880	-4,269	-463	-1,133	1,172	-553	-558	-2,574	-1,097
4	-79,799	93,092	-4,305	79,632	-1,265	2,598	-1,926	10,922	-1,024
5	31,631	-156,559	6,100	-138,005	412	-2,891	3,421	-15,609	2,343

43. In Tables A6-A11 in **Appendix A**, we report 2020 and 2018 registration changes between the SC8060, HC8015, and HC819 maps versus the benchmark FLCD2016 map. Consistent with the VAP and CVAP population changes, maps SC8060 and HC8015 did not meaningfully alter the Black voter registration composition across the Northern Florida CDs.

For instance, both maps reduced Black registrants in CD5 by less than 8,700 registered voters. The HC8019 map reduced the 2020 and 2018 Black registrants more noticeably (by 53,060 and 52,962, respectively) by creating a CD contained within the city of Jacksonville which does not extend to Tallahassee.

44. A detailed look at voter turnout (i.e., those who voted) statistics further confirms that the adopted plan completely dismantled CD5 by significantly cracking Black voters. Table 8 provides 2020 general election turnout statistics for each of the five Northern Florida benchmark districts. As the turnout data shows, an estimated 154,247 out of 326,208 Black voters resided in benchmark CD5 (47.3%), which is the highest concentration of African Americans who voted in Northern Florida during the 2020 general election. Of the total Black voter turnout across all five CDs, an estimated 278,390 (85.3%) were registered Democrats, 10,811 (3.3%) were registered Republicans, and the remainder had minor or no party affiliation. These trends are also present in 2018, as reported in Table 9.

Table 8: Northern Florida 2020 General Election Voter Turnout Statistics by CDs (FLCD 2016 Benchmark Boundaries)

CD	Total Turnout	Black	Hispanic	Black Democrats	Hispanic Democrats	Black Republicans	Hispanic Republicans	Black NPA	Hispanic NPA
1	445,898	44,569	11,648	36,353	3,370	2,093	4,782	6,123	3,497
2	394,967	34,797	10,824	30,175	4,027	1,170	3,906	3,330	2,788
3	400,582	50,423	23,262	42,199	9,885	1,973	6,376	6,239	6,983
4	513,077	42,172	22,906	33,360	8,484	2,027	7,460	6,690	6,851
5	346,487	154,247	14,852	136,303	7,044	3,548	3,376	14,292	4,326
Total	2,101,011	326,208	83,492	278,390	32,810	10,811	25,900	36,674	24,445

Table 9: Northern Florida 2018 General Election Voter Turnout Statistics by CDs (FLCD 2016 Benchmark Boundaries)

CD	Total	Black	Hispanic	Black	Hispanic	Black	Hispanic	Black	Hispanic
	Turnout			Democrats	Democrats	Republicans	Republicans	NPA	NPA
1	325,690	34,159	6,498	28,648	1,936	1,645	2,846	3,865	1,717
2	299,928	27,516	6,911	24,452	2,754	808	2,425	2,157	1,644
3	310,785	39,673	15,162	33,973	6,763	1,399	4,155	4,289	4,215
4	386,493	32,309	14,102	26,040	5,290	1,516	4,698	4,702	3,996
5	276,641	128,591	9,159	115,360	4,547	2,725	2,053	10,408	2,470
Total	1,599,537	262,248	51,832	228,473	21,290	8,093	16,177	25,421	14,042

45. In Table 10, we also report changes in the 2020 voter turnout by Northern Florida CDs, directly comparing the adopted map to the benchmark map. Benchmark CD5 experienced a significant reduction in African Americans who voted in the 2020 general election: 112,070 were taken out and distributed to other CDs, primarily CDs 2 and 4. Of these Black voters, 102,971 (or 91.8%) were registered Democrats, and only 1,503 (or 1.5%) were registered Republicans.

Table: 10: 2022 Adopted v. 2016 Benchmark Map 2020 General Election Turnout Differences by Northern Florida CDs

CD	Total	Black	Hispanic	Black	Hispanic	Black	Hispanic	Black	Hispanic
	Difference			Democrats	Democrats	Republicans	Republicans	NPA	NPA
1	-21,111	-745	-267	-569	-84	-108	-137	-87	-74
2	18,289	45,685	538	41,426	1,138	535	-633	3,831	103
3	-5,239	-3,436	153	-1,157	785	-586	-218	-1,689	-426
4	-110,707	67,805	-6,235	60,710	-2,226	1,714	-2,302	5,463	-1,596
5	82,471	-112,070	7,925	-102,971	1,627	-1,503	3,780	-7,534	2,593

46. We find nearly identical results in terms of the percentage reduction in Black voters in benchmark CD5 when examining the 2018 midterm election general voter turnout, as reported in

Table 11. An estimated 95,489 Black voters were removed from benchmark CD5, of which 92.9% were registered Democrats.

Table 11: 2022 Adopted v. 2016 Benchmark Map 2018 General Election Turnout Differences by Northern Florida CDs

CD	Total	Black	Hispanic	Black	Hispanic	Black	Hispanic	Black	Hispanic
	Difference			Democrats	Democrats	Republicans	Republicans	NPA	NPA
1	-14,862	-581	-135	-468	-43	-86	-71	-34	-37
2	23,939	40,376	993	36,961	1,023	471	-257	3,026	296
3	-3,583	-2,238	-116	-649	485	-399	-317	-1,184	-297
4	-79,747	55,451	-4,175	50,501	-1,466	1,285	-1,436	3,713	-1,168
5	46,629	-95,489	4,727	-88,704	834	-1,206	2,381	-5,488	1,572

- 47. Consistent with the registration statistics, we did not find that maps SC8060 or HC8015 meaningfully reduced benchmark CD5's Black voter turnout statistics in 2020 or 2018 (see Tables A12-A15 in **Appendix A**). For example, HC8015 reduced the number of Black registrants who voted in 2020 by only 5,809, which is significantly lower than the reduction of 112,070 under the adopted map. Under the HC8019 plan, 2020 Black voter turnout is reduced by 34,704, which is a significantly lower reduction in Black voter turnout compared to the adopted map (see Tables A16-A17 in **Appendix A**).
- 48. Thus far, we have found clear evidence of cracking in CD5 under the enacted map. We provided evidence of cracking with map visuals, VAP and CVAP statistics, and registration and turnout statistics. There is no question that the adopted map completely dismantled benchmark CD5. Next, we evaluate the extent to which the adopted map diminished Black voting strength in CD5 and other Northern Florida districts.
- 49. Vote "diminishment," sometimes referred to as "retrogression," refers to the elimination of majority-minority districts or the weakening of other historically performing

minority districts "where doing so would actually diminish a minority group's ability to elect its preferred candidates." *In re Senate Joint Resolution of Legislative Apportionment 1176*, 83 So.3d 597, 625 (Fla. 2012) (*Apportionment I*). This is assessed by determining "whether the ability to elect exists in the benchmark plan and whether it continues in the proposed plan." *Id.* We understand that the Florida Supreme Court has also previously held that an evaluation of vote diminishment typically requires "an inquiry into whether a district is likely to perform for minority candidates of choice. This has been termed a 'functional analysis,' requiring consideration not only of the minority population in the districts, or even the minority voting-age population in those but of political data and how a minority population group has voted in the past." *Id.* Courts and scholars sometimes describe this form of analysis as a "performance analysis."

- 50. As explained above, the adopted map eliminated the only majority-minority Congressional district in Northern Florida. To examine diminishment, we conducted functional/performance analyses across all the general elections from 2012-2020 that were made available and could have easily been conducted by Governor DeSantis' office through the state's redistricting application (https://web.floridaredistricting.esriemcs.com/redistricting/).
- 51. Before reporting the functional/performance analysis results, we first report Black voters' preferred candidates ("candidates of choice") across all general elections in the Florida redistricting dataset. Specifically, we conducted racially polarized voting analysis ("RPV") using the iterative and RxC ecological inference ("EI") methods. For each election year, we used voter turnout by race and ethnicity for that election year. ¹⁹ For instance, when examining

¹⁹ In constructing the percent non-Hispanic white voter variable, we first subtracted the total voter count from the Black and Hispanic voter count, and then divided it by the total voters in each unit of analysis. We made this analytical choice because the redistricting data does not provide a stand-alone white voter turnout category. We believe this strategy has merit and captures white vote choice since less than three percent of eligible voters in Northern Florida do not identify as non-Hispanic white, Black, or Hispanic. Additionally, we compared our results with models using VAP by race and ethnicity—for which a standalone non-Hispanic white race category exists in the data—and found substantively identical results. This further suggests that our analytical choice is sound and is indeed capturing white voter candidate preferences.

RPV patterns in the 2020 election, we used 2020 voter turnout data, and when examining the 2018 election, we used 2018 voter turnout data. This method accounts for any differences in voter turnout rates across different election years, particularly differences between midterm and presidential election years, and accounts for changes in the overall voter turnout from 2012 to 2020.

- 52. Figure 6 presents Northern Florida RPV results using the iterative EI method, comparing estimated Black voter and white voter candidate preferences with 95% confidence intervals from 2012 to 2020 election contests. The left side of the Figure lists the name of each contest, the year in which the elections were held, and the associated candidate names. The bars in the plot represent estimated vote percentages and the lines/bands attached to each bar represent 95% confidence intervals ("CIs") around the point estimates. For ease of interpretation, estimated vote percentages are also provided at the tail ends of the CI bands.
- 53. The results clearly demonstrate that Northern Florida's Black voters vote cohesively to support their candidates of choice, while white voters likewise vote as a bloc to disfavor the candidates of choice of Black voters and support their own (different) candidates of choice. For example, in the 2018 election for Governor, an estimated 90.5% of Black voters voted for Andrew Gillum, and only 9.6% voted for Ron DeSantis. In stark contrast, an estimated 69.6% of Northern Florida white voters voted for Ron DeSantis, and only 30.4% voted for the Black-preferred candidate, Andrew Gillum. This pattern of RPV is consistently present in every single election we examined going as far back as 2012.

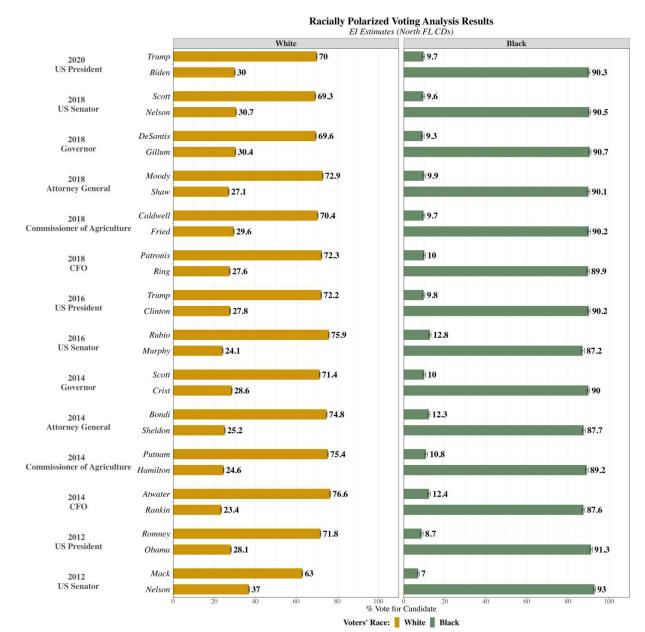


Figure 6: Northern Florida iterative EI Estimates for Candidates by Race

54. The RxC EI estimates in Figure 7 also demonstrate that Black voters in Northern Florida are highly politically cohesive and have different candidate preferences than white voters. Across all the elections, over 87% of Black voters voted for candidates that a clear majority of white voters did not favor.

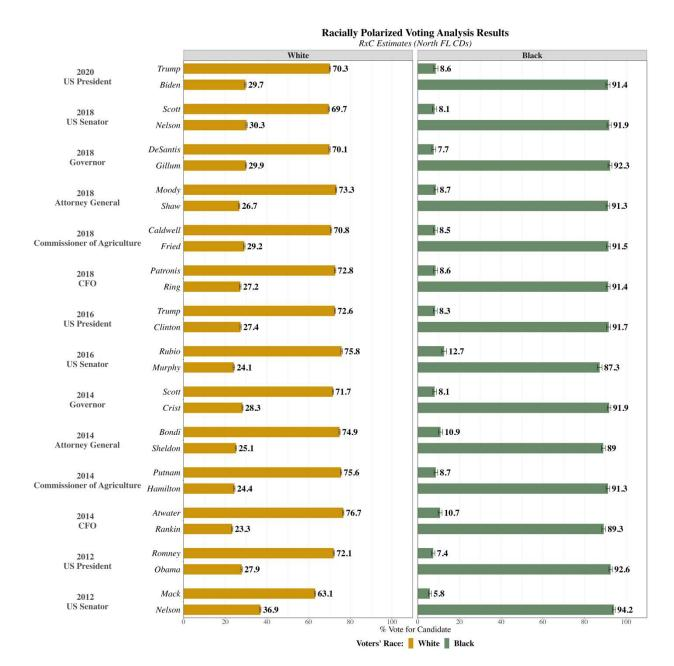


Figure 7: Northern Florida RxC EI Estimates for Candidates by Race

55. The RPV analyses demonstrated that Northern Florida Black voters are politically cohesive and revealed their specific candidate preferences across all the election contests. For instance, based on the RPV analyses, we can conclude that Joe Biden, Bill Nelson, and Andrew Gillum were Black voters' preferred candidates or "candidates of choice." Relying on this information we can examine the "Tier 1" considerations from Article III, Section 20(a): "the

extent to which the adopted map denies, abridges, or diminishes Black voters' ability to elect a representative of their choice."

- 56. To provide evidence of diminishment, we first report function/performance analyses²⁰ results of the benchmark map and then for each of the other maps, particularly the enacted map. This approach effectively demonstrates how alteration to CD boundaries can result in "denying or abridging the equal opportunity of racial or language minorities to participate in the political process or to diminish their ability to elect representatives of their choice."
- 57. Functional/performance analyses results in Figure 8 show that benchmark CD5 consistently performed for Black voters' preferred candidates from election years 2012 to 2020. That is, every single candidate of choice for Black voters received more votes in CD5 than the candidates not preferred by Black voters. For example, according to Florida's redistricting data, Andrew Gillum won 64.9% of the total votes in the 2018 Gubernatorial general election, whereas Ron DeSantis received only 34.2% of the total votes. Outside of CD5, no Black voters' candidate of choice received a plurality or majority of votes in any of the election contests.

²⁰ A functional/performance analysis is a simple, yet effective approach to examining the success (or failure) of different candidates under different map or district boundaries. To conduct such analysis, one does not need to rely on estimation methods. All that is required is to identify the voting tabulated districts that fall inside the electoral jurisdictions of interest and then aggregating the candidate votes in each jurisdiction. The aggregated vote total for each candidate is then divided by the total votes cast in that given election in that jurisdiction to produce vote percentages. For this report, the analysis was performed using Florida's Esri Redistricting Online Application.

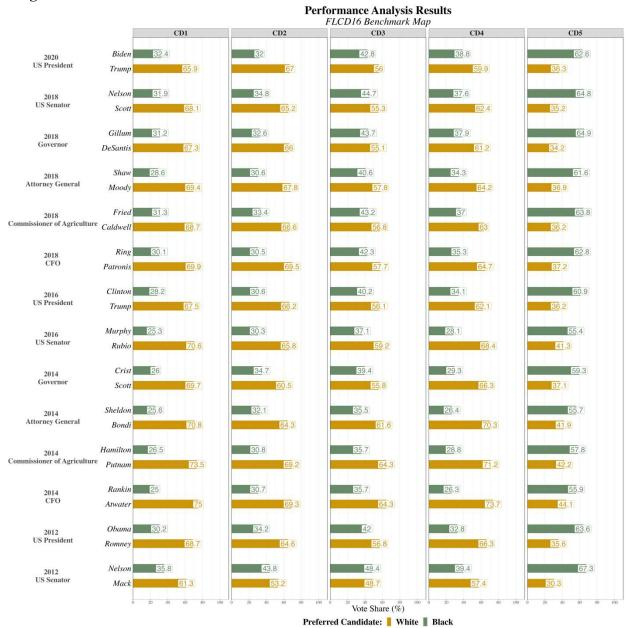
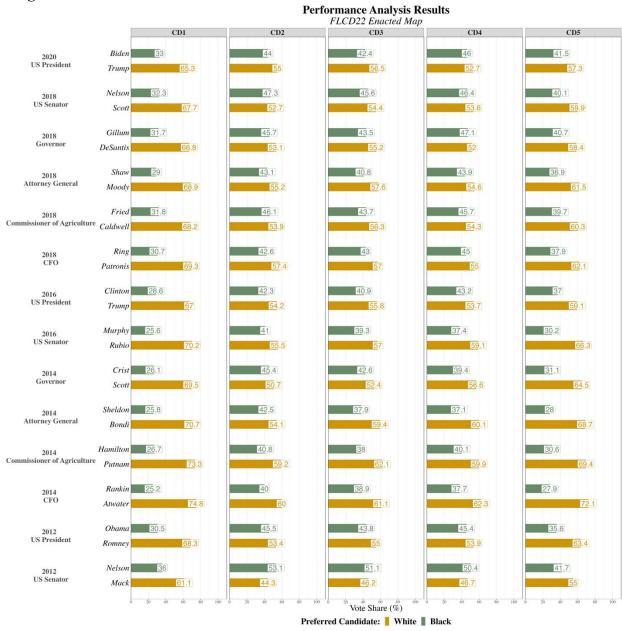


Figure 8: Electoral Performance Results of the Benchmark 2016 Northern Florida Congressional District Boundaries

58. Performance analysis of the adopted map reported in Figure 9 provides clear evidence of diminishment. The results show that none of the CDs perform for Black voter's candidates of choice in any election year or contest except for the 2012 Senatorial election. However, in that same presidential election year, President Obama, another Black candidate of choice, lost in

every single CD under the adopted map. Based on the accumulated evidence, we conclude that the adopted map is retrogressive and diminishes to the point of eliminating, Black voting strength in Northern Florida as a result of cracking the Black population.

Figure 9: Electoral Performance Results of the Adopted 2022 Northern Florida Congressional District Boundaries



59. Performance analysis results of the other maps reported in Figures B13-B15 in **Appendix B** show that these alternative plans maintained CD5 as a performing district for Black voters, particularly SC8060 and HC8015. HC8019 would also have performed in the 2018 and 2020 elections.

C. Minority Influence District is Diminished in St. Petersburg-Tampa Region and Orlando Region

60. In the Bay area region of Tampa-St. Petersburg, population growth resulted entirely due to increases in the Black, Hispanic and Asian communities. In Pinellas and Hillsborough counties combined, the overall population increased by 273,130 from 2010 to 2020. However, the white, non-Hispanic population *declined* from 13,082 while the non-white minority population increased by 286,212, as summarized in Table 12. The region is now 44% minority and 56% white, a significant shift from a region that had been 64% white ten years earlier.

Table 12: Hillsborough and Pinellas Counties combined 2010 – 2020 Population Change²¹

	2010)	2020)	Change		Diff
Total Population	2,145,739		2,418,869		273,130	12.7%	
Hispanic	379,870	17.7%	529,820	21.9%	149,950	39.5%	4.2%
Non-Hispanic	1,765,869	82.3%	1,889,049	78.1%	123,180	7.0%	-4.2%
White	1,365,336	63.6%	1,352,254	55.9%	-13,082	-1.0%	-7.7%
Black	283,174	13.2%	315,910	13.1%	32,736	11.6%	-0.1%
American Indian	5,014	0.2%	4,759	0.2%	-255	-5.1%	0.0%
Asian	68,077	3.2%	103,628	4.3%	35,551	52.2%	1.1%
Native Hawaiian / PI	1,427	0.1%	1,711	0.1%	284	19.9%	0.0%
Other	4,794	0.2%	14,490	0.6%	9,696	202.3%	0.4%
Two or More Races	38,047	1.8%	96,297	4.0%	58,250	153.1%	2.29

²¹ 2010 and 2020 Census PL94 Redistricting data.

- 61. In the benchmark Congressional map, minority voters in Tampa were able to elect candidates of choice in two districts, CD13 and CD14. CD13 was a minority influence district with a 27% minority VAP, and in the 2020 election, elected the minority voters' candidate of choice. CD14 was a 54.8% majority-minority VAP district in 2020 that already performed for minority voters' candidates of choice. The newly enacted map reduces the minority population to 22.8% in CD13, down from 28.2%, resulting in the minority voters' preferred candidate losing in the 2022 election. In particular, the Black population was cracked in St. Petersburg and reduced by almost 5 points.
- 62. As shown in Figure 10, in the benchmark map boundary shown in black lines, CD13 retained the entire southern portion of the Clearwater-St. Petersburg peninsula intact as a community of interest, including the large Black community in the southern portion of St. Petersburg. This configuration was honored in the map passed by the Florida State Legislature (8019), which kept the CD13 boundaries virtually unchanged from the benchmark as a minority influence district. In contrast, the adopted map boundary shown in red lines, cracks a community of interest in St. Petersburg, notably cracking the Black population, which had formerly been in CD13 and moving it into CD14. This creates a CD14 which is not geographically contiguous nor connected by land, connecting the city of Tampa across the bay to portions of St. Petersburg. The adopted map CD13 replaces the heavily Black population of St. Petersburg it discarded by extending its boundary north to Palm Harbor, which has a population that is 84.2% white and only 1.7% Black according to the 2020 Census.

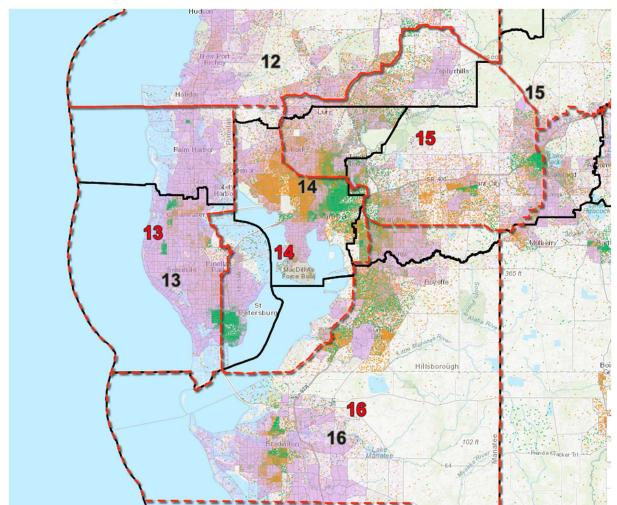


Figure 10: Congressional District boundaries of the 2016 benchmark versus 2022 adopted map, Tampa-St. Petersburg Region

- 63. Figure 11 shows a closer look at the cracking of the Black population in St. Petersburg in the enacted map. The enacted map splits the city of St. Petersburg and shifts it into a disconnected district with part of Tampa in CD14 without justification. The map passed by the Florida State Legislature (8019) demonstrated that it was possible to create a compact and contiguous district in Clearwater and St. Petersburg for CD13 and that the obvious cracking of the Black population was not necessary.
- 64. In addition to the cracking in St. Petersburg, the adopted map cracks the Black and Latino population in North Tampa, which had formerly been entirely contained as a community

of interest within CD14 as depicted by the red line (new boundary) dividing North Tampa in half along Busch Boulevard and shifting that population into CD15. Those Black and Latino residents in North Tampa used to be able to elect minority voters' preferred candidate in CD14 but now are located in CD15, which elects white voters' preferred candidates. This cracking of the minority population in North Tampa was not necessary and only the result of enacted map shifting the St. Petersburg population out of CD13 and into CD14.

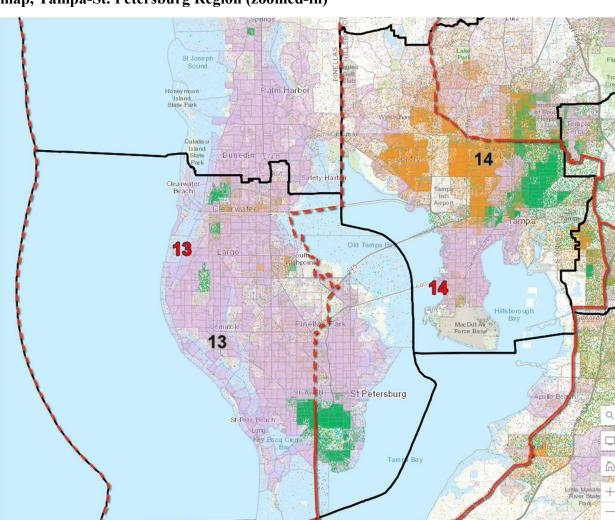


Figure 11: Congressional District boundaries of the 2016 benchmark versus 2022 adopted map, Tampa-St. Petersburg Region (zoomed-in)

65. Analysis of voting patterns reported in Figures B16-B17 in **Appendix B** makes clear there is strong and consistent evidence of racially polarized voting in the Tampa-St. Petersburg

region. Focusing on the region in CD12, CD13, CD14, and CD15, we find that Black voters are cohesive and vote consistently in support for their candidates of choice. Likewise, Hispanic voters in this region are cohesively voting in clear majority support for their candidates of choice, which are the same candidates of choice as Black voters. In direct contrast, white voters are also cohesive in bloc voting against minority-preferred candidates.

66. The same population growth trends of rapid minority growth were documented by the 2020 Census in the Central Florida region of the Orlando-Lakeland I-4 corridor. Examining the population change data from 2010 to 2020 for Orange, Osceola, and Polk counties combined reveals a total population growth of 526,877, of which 513,345 (97.4%) was the result of Hispanic, Black, Asian, and other non-white population growth in the region. In 2010, this three-county region's population was 50.8% white, non-Hispanic. By 2020 it dropped by 10 points to 40.8% white non-Hispanic, and currently, it is a clear majority-minority region in Florida (*see* Table 13).

Table 13: Orange, Osceola, and Polk Counties combined 2010 - 2020 Population Change²²

	2010		2020		Change		Diff
Total Population	2,016,733		2,543,610		526,877	26.1%	
Hispanic	536,922	26.6%	871,809	34.3%	334,887	62.4%	7.7%
Non-Hispanic	1,479,812	73.4%	1,671,801	65.7%	191,989	13.0%	-7.7%
White	1,023,813	50.8%	1,037,345	40.8%	13,532	1.3%	-10.0%
Black	333,039	16.5%	399,719	15.7%	66,680	20.0%	-0.8%
American Indian	4,703	0.2%	4,392	0.2%	-311	-6.6%	0.0%
Asian	72,228	3.6%	101,421	4.0%	29,193	40.4%	0.4%
Native Hawaiian / PI	1,505	0.1%	1,654	0.1%	149	9.9%	0.0%
Other	8,754	0.4%	23,917	0.9%	15,163	173.2%	0.5%
Two or More Races	35,770	1.8%	103,353	4.1%	67,583	188.9%	2.3%

²² 2010 and 2020 Census PL94 Redistricting data

- 67. Despite the entire Florida region from Tampa to Orlando experiencing considerable minority population growth, enough to account for a new and additional Congressional district, the enacted map reduces the number of districts in which minority candidates of choice can be elected. Combined, the region added 800,007 people from 2010 to 2020, with a total net gain of 450 in the white population, and a total net gain of 799,557 in the non-white population. Rather than increasing and adding a district in which minority communities had an opportunity to elect a candidate of choice, the enacted map diluted minority voting strength and resulted in *one fewer* district than the benchmark, when the population growth suggested it should have resulted in *one more* district than the benchmark.
- 68. In particular, both Black and Hispanic voters saw their communities cracked and diminished their opportunities to elect candidates of choice in and around Orlando.

 Congressional District 10, which encompassed large Black and Latino communities from Apopka to Ocoee to Orlando, was cracked along State Road 435/Apopka Vineland Road (see red, dashed line in Figure 12), and significant Black and Latino voting populations were shifted into Congressional District 11, a majority white district that votes against minority-preferred candidates. Congressional District 9 previously contained large Black and Hispanic populations in the southern portion of the district in Davenport, Haines City, Winter Haven, and Lake Wales, which once voted cohesively in support of minority-preferred candidates. The enacted map split these communities away from CD9 and into CD18 (see red, dashed line in Figure 13), a majority-white district where minority-preferred candidates have no chance of winning. Despite large population growth by Blacks and Latinos, these two minority communities in Central Florida were cracked from performing minority districts and find themselves in majority white districts that vote against their candidates of choice.

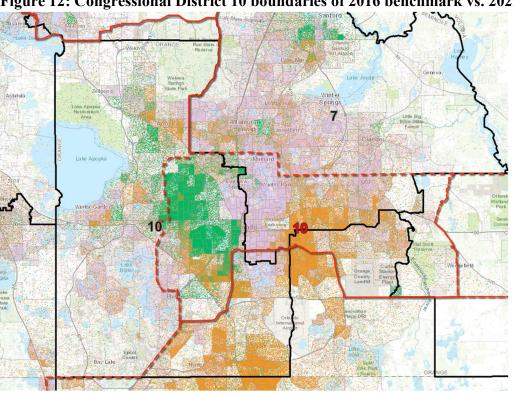
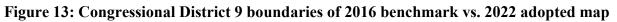
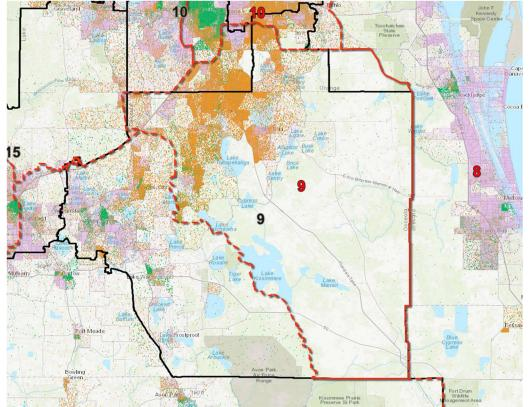


Figure 12: Congressional District 10 boundaries of 2016 benchmark vs. 2022 adopted map





- III. The State of Florida Provides Contradictory and Inconsistent Rationale for its Maps
- A. The Adopted Map Relied on Racial Boundaries for Congressional Districts
- 69. The Governor and the Legislature have repeatedly used race in both State legislative and Congressional maps. First, the Legislature explicitly adhered to the non-diminishment standard of the Fair Districts Amendment in drafting State Legislative districts without any objection from the Governor, and the Secretary of State has implemented those maps after they were approved by the Florida Supreme Court. Second, the Congressional map Governor DeSantis's office submitted, and that the Legislature ultimately adopted as its own, reflects a number of race-based choices not required by the Fair Districts Amendment that can only be explained by a desire to influence positively or negatively the ability of different racial groups to elect candidates of their choosing.
- 70. On January 31, 2022, on the eve of final passage of the State legislative maps, the Supreme Court of Florida ordered the Attorney General to file the legislative apportionment plan, alongside "maps and statistical reports for the existing and new plans, and to specify the software used to create the new plans and the source of the data used in creating the new plans." *In re Senate Joint Resolution of Legislative Apportionment 100*, No. SC22-131 (Jan. 31, 2022). The Florida House and Senate passed the state legislative maps on February 3, 2022, and the Attorney General submitted the requested petition the next day. Briefs and data in support of the maps from the House and Senate followed on February 9, 2022, in line with the Supreme Court's order.
- 71. At the same time that the state legislative maps were undergoing Supreme Court scrutiny, Governor DeSantis submitted a request to the Supreme Court dated February 1, 2022, for an advisory opinion that, notwithstanding the non-diminishment standard of the Fair Districts Amendment, CD5 in the Benchmark Congressional Plan violated the federal constitution

because it was elongated and based on race. He filed no comparable request for an advisory opinion with respect to the state legislative maps and has never suggested that the state legislative maps were unconstitutional because they are based on race and comply with the non-diminishment standard of the Fair Districts Amendment.

- 72. The submissions to the Supreme Court from the House and Senate with respect to the state legislative maps contained extensive data supporting the Legislature's compliance with the non-diminishment standard, suitable for the Court to rely on in judging the map. Although anyone opposing the map was permitted to challenge it pursuant to the Fair Districts

 Amendment, Governor DeSantis did not do so. *See In re Senate Joint Resolution of Legislative Apportionment 100*, 334 So. 3d 1282, 1285 & 1289 n.7 (Fla. 2022) (noting that no party appeared to oppose the State Legislative apportionment and that the opinion expressed no view on the Governor's prior request for an advisory opinion).
- 73. On February 10, 2022, the Supreme Court denied the Governor's request for an advisory opinion on the congressional map because (unlike the submission with respect to the state legislative maps) there was "no record before us setting forth a functional analysis of statistical evidence, such as the voting age of minority populations and election results. A record will assist the judiciary in answering the complex federal and state constitutional issues implicated by the Governor's request." *Advisory Opinion to Governor re: Whether Article III, Section 20(a) of the Florida Constitution Requires the Retention of a District in Northern Florida, Etc.*, 333 So. 3d 1106, 1108 (Fla. 2022).
- 74. The non-diminishment issues the Governor sought to raise by advisory opinion were front and center in the State legislative apportionment decision. *See In re Senate Joint Resolution*, 334 So. 3d at 1289-90. Moreover, the Legislature filed the data in support of the legislative maps on Feb. 9, 2022 (precisely the data whose omission caused the Supreme Court

to deny the Governor's request for an advisory opinion on the congressional map the very next day). The Governor had ample time to file a challenge to the state-legislative maps if he believed that race-based line-drawing in redistricting, pursuant to the Fair Districts Amendment, violated the federal constitution. He did nothing. In approving the State legislative maps on March 3, 2022, the Florida Supreme Court again reaffirmed that Florida's Constitution prohibited retrogression. *Id.* Had the Governor wanted a judicial examination of the constitutional questions he claims prevented him from approving the Congressional map passed by the Legislature, he had the opportunity to present his case to the Florida Supreme Court at the time and to know the answer before the final maps – both legislative and congressional – were enacted into law.

- 75. In short, knowing the standards of the Fair District Amendment (as he stated in his request for an advisory opinion on Feb. 1) and having had those standards reaffirmed by the Florida Supreme Court in approving the legislative maps (on March 3), Governor DeSantis vetoed the Congressional maps submitted by the Legislature on March 29, 2022, because in his opinion ratified by no court they violated the federal constitution. But as he recognized when he was a congressman (as explained below), his duty to enforce the law did not extend to overriding clear expressions of the law because he disagreed with the law. His use of his personal opinion rather than a court ruling was all the more striking because he had the opportunity to obtain a court ruling when the Supreme Court considered the legislative maps.
- 76. While a congressman, DeSantis introduced a "Faithful Execution of the Law Act," which would have required the Attorney General to report to Congress about any federal policy not to enforce a law. He explained that federal officers must enforce the law, even when they believe it to be unconstitutional, saying that the U.S. Attorney General should be "required to report to Congress any time the Department of Justice stops enforcement of a law on the grounds that it is unconstitutional. . . . My hope is that this sunlight will prove to be a disinfectant that

will serve to hinder the President from usurping the authority of Congress. The President is not a king." Testimony of Representative Ron DeSantis, Serial No. 113-63 (House Hearing), "Enforcing the President's Constitutional Duty to Faithfully Execute the Laws," (February 26, 2014).²³

- 77. The Governor is also not a king, yet he ignored what he knew to be the requirements of the Florida constitution in vetoing the congressional maps solely because he said he believed it was unconstitutional. And at the same time, both he and Legislature used inappropriate race-based line-drawing to disadvantage minority voters throughout the congressional map.
- 78. The state of Florida is picking and choosing different and inconsistent standards when deciding which district boundaries to oppose or support. In South Florida, a Congressional map produced by the Florida legislature and supported by Governor DeSantis relied on the Florida non-retrogression standard to keep non-contiguous Black communities together in West Palm Beach and Fort Lauderdale, and then connected to distant and rural Black communities near Lake Okeechobee, resulting in an oddly shaped CD20 (see Figure B4 in Appendix B). Likewise, CD26 stretches the entire span of the Florida peninsula from the Gulf of Mexico to the Biscayne Bay, connecting Immokalee to downtown Miami 115 miles away (see Figure B5 in Appendix B). Map drawers traced explicit racial population boundaries in multiple Cuban-Hispanic districts in South Florida and joined together different Hispanic communities. For example, the majority-Hispanic community in Immokalee voted against the Hispanic Republican congressional candidate by over a 30-point margin, and the majority-Hispanic community in downtown Miami likewise voted against the Hispanic Republican candidate by a 30-point margin. These portions of the district could not have been included to comply with nonretrogression standards due to the different voting patterns of the Cuban-American portion of CD26 in Hialeah. Nearby CD24 shifted boundaries by following census population on Black

²³ https://www.govinfo.gov/content/pkg/CHRG-113hhrg86841/pdf/CHRG-113hhrg86841.pdf

and Hispanic populations to further increase (pack) the Black population in CD24 while shifting different segments of Hispanic voters into CD26 who are not cohesive with the Hispanic voters in the core part of CD26, taking them out of a district in which they had a clear candidate of choice (in CD24), and moving them in to a district where they voted in contrast to the rest of CD26 (see Figure B6 in Appendix B). With respect to CD28 (formerly CD26) the adopted map cracks a Black community in West Perrine (see Figure B7 in Appendix B) that the State Legislative map identifies as a Black community of interest connected to Florida City. In the 2016 benchmark map, and in the adopted 2022 State House map, the Black community is kept whole and was entirely contained in CD26. However, the large Black community in West Perrine is shifted out of CD28 (formerly CD26) and into CD27 (see Figure B7 in Appendix B), diminishing their opportunity to elect a candidate of choice.

- 79. The state legislature and Governor DeSantis recognize CD20 as a protected district where Black voters can elect a candidate of choice as laid out by the Voting Rights Act and Florida state law on non-diminishment. Governor DeSantis did not object to CD20 or to the packing of Black voters in CD24, or the obvious racial boundary changes to CD26, CD27, CD28. Yet the state legislature made the exact same argument in favor of protecting CD5 in Northern Florida, but the Governor objected.
- 80. The office of the Governor of Florida makes a *Gingles* 1 argument in criticizing both congressional maps passed by the State Legislature with respect to CD5, a previously African American performing district. ²⁴ While the state legislature cited the same non-retrogression standards in passing two different versions of CD5 that maintained Black voters ability to elect candidates of choice, the office of the Governor argued that it is unconstitutional to propose a district that cannot meet the *Gingles* 1 threshold of 50.1% Black VAP. However, the Governor's

²⁴ In Section 2 VRA cases, in order to decide whether a redistricting plan has the effect of discrimination, Courts utilize the "Gingles" three factor test from the case *Thornburg v. Gingles*, 478 U.S. 30 (1986). The first factor, *Gingles* 1, requires the minority group in question "is sufficiently large and geographically compact to constitute the majority of a district." *Id.* at 50.

argument is misleading because he did not apply this same *Gingles* 1 standard to multiple other districts that elect Black candidates of choice in maps adopted by the State Legislature. Rather, the Governor accepted, without comment or interference, the application of the non-regression standard of the Fair Districts Amendment in the legislative maps.

The most egregious example is the fact that the Governor did not object to the State 81. Senate map in Jacksonville, which relied on the non-retrogression standard to draw Senate District 5 in Duval County, keeping Jacksonville whole on both sides of the river in creating a 41% Black VAP district that performed to elect Black candidates of choice. This map was submitted to the Florida Supreme Court, and any interested parties were allowed to file comments in support or opposition to the State Senate map. The Governor did not oppose the State Senate map, and ultimately the Secretary of State of Florida implemented this map without objection in the 2022 elections. Senate District 5 also creates the appearance of a so-called "donut district" in that Senate District 4 wraps around SD5 (see Figure B8 in Appendix B). This district was expressly approved by the State Supreme Court as complying with the nondiminishment standard. In contrast, Governor DeSantis rejected the HC8019 because he first claimed it was below 50.1% Black VAP and second, the surrounding donut district was oddly shaped. The State Senate map to which Governor DeSantis did not object to and implemented in the 2022 election, creates essentially the same Black district in Duval County that he rejected at the Congressional level. The Congressional District that was vetoed had a BVAP of 35%, which is greater than other State Legislative districts implementing the non-diminishment standard to which the Governor did not object, and that was approved by the Florida Supreme Court, e.g., SD 16, and HDs 21, 117. Inconsistently, the Governor's veto message rejected CD5 in HC8019 because it "appears to have diminished the ability of [B]lack voters to elect a candidate of their choice" [veto message] compared with CD5 in HC8015 which he rejected because it more clearly assures Black voters of their ability to elect a candidate of choice and is therefore – in the Governor's personal opinion – unconstitutional.

- 82. Likewise, State Senate District 16 was accepted and implemented by the state of Florida for the express purpose of not retrogressing Black voters' ability to elect a candidate of choice. Yet, SD16 has only 33% Black VAP and creates a district that connects non-contiguous Black communities in St. Petersburg and Tampa. In fact, the district is not contiguous or driveable at all as it is separated by Tampa Bay with no bridges (*see* Figure B9 in **Appendix B**). This district does not meet *Gingles 1* but was still advanced as a Black voting rights district that was not opposed by Governor DeSantis. Precisely, such districts are lawful in Florida in order to not retrogress minority voting strength and should be maintained.
- 83. Examining the map enacted for Florida State House reveals similar districts drawn to maintain Black voting strength that fall below the 50.1% *Gingles* 1 threshold, and traces racial boundaries to ensure the districts perform for Black candidates of choice. For example, State House District 21 has only 29% Black VAP, splits counties and cities, and follows racial boundaries in Gainesville and Ocala (*see* Figure B10 in **Appendix B**). Governor DeSantis did not object to this district, which was implemented in 2022.
- 84. State House District 62 was described as a Black non-retrogression district but is only 39% Black VAP and splits cities (*see* Figure B11 in **Appendix B**). Similar to Senate district 16, House District 62 splits St. Petersburg and Tampa to join geographically disconnected Black communities across Tampa Bay from each other and is non-contiguous. Governor DeSantis did not object to this district, which was implemented in 2022.
- 85. In South Florida, State House District 117 is only 29% Black VAP and connects two non-adjacent Black communities in West Perrine and Florida City in a long and non-compact district that also traces racial boundaries for the purpose of maintaining an existing Black performing district (*see* Figure B12 in **Appendix B**). Governor DeSantis did not object to this district, which was implemented in 2022.

86. It is clear that the Office of the Governor for the state of Florida is inconsistent and hypocritical in its supposed reasoning for vetoing the adopted Congressional maps. The exact same standards that they opposed in the Congressional map were in plain sight on the State Senate and State House maps, which Governor DeSantis did not object to and implemented. Moreover, in South Florida, the Congressional maps use similar race-based line drawing standards to maintain Black and Hispanic congressional districts, yet they were not scrutinized by the Governor, instead he welcomed the use of racial boundaries for Congressional districts.

87. The findings and conclusions in this report are based upon information that has been made available to us or known by us to date. We reserve the right to modify, update or supplement the report and analysis as additional information is made available to us.

88. We declare under penalty of perjury that the foregoing is true and correct according to the best of our knowledge, information, and belief.

Matthew A. Barreto, Ph.D.

Agoura Hills, CA

Met a. Bar

April 3, 2023

Kassra A.R. Oskooii, Ph.D.

dr. Oshan

Wilmington, DE

April 3, 2023

Appendix A

Table A1: FLCD2016 Benchmark Demographic and Political Data Statistics by Congressional Districts

2016		Partisan I	ean (Compos	site Score)	2020 Congressi	onal Election			2020) Voting A	ge Ponuk	ation			20	20 (ACS	5-Vear) C	itizen Voti	ng Age P	onulation	Estimate	e e
Benchmark	Total	I ai tisan I	can (Compo	site Score,	2020 Congressi	onar Exection	Total		2020	, voting 1	ge i opun	on			Total	20 (105	5-1 car , c	mzen von	ng rige i	оринию	Listimate	3
Districts	Pop	Democrat	Republican	Other	Winner	% Votes	VAP	White	Minority	Hispanic	Black	Asian	Native	Pacific	CVAP	White	Minority	Hispanic	Black	Asian	Native	Pacific
1	807881	29.6%	68.1%	2.3%	(R) Gaetz	64.6%	636380	72.7%	27.3%	6.6%	13.2%	4.1%	3.2%	0.4%	599997	76.5%	23.5%	5.2%	13.4%	2.9%	1.5%	0.10%
2	727856	31.8%	66.7%	1.6%	(R) Dunn	97.9%	588566	75.9%	24.2%	6.7%	12.4%	2.4%	2.5%	0.2%	566961	79.4%	20.6%	4.9%	12.9%	1.5%	1.1%	0.08%
3	766133	41.5%	56.7%	1.8%	(R) Cammack	57.1%	609560	66.9%	33.1%	10.3%	16.1%	4.7%	2.1%	0.2%	570100	71.4%	28.6%	8.4%	16.3%	2.9%	0.9%	0.04%
4	871884	35.2%	62.8%	1.9%	(R) Rutherford	61.1%	691279	72.7%	27.3%	8.8%	10.4%	6.0%	1.9%	0.3%	616171	78.0%	22.0%	7.2%	9.7%	4.2%	0.7%	0.06%
5	748910	61.7%	36.7%	1.6%	(D) Lawson	65.1%	580527	40.2%	59.8%	9.1%	46.2%	3.5%	1.8%	0.2%	547437	43.8%	56.2%	6.2%	46.7%	2.3%	0.8%	0.06%
6	796254	40.5%	57.6%	1.9%	(R) Waltz	60.6%	658454	73.5%	26.5%	12.1%	10.1%	2.4%	2.0%	0.2%	623290	76.9%	23.1%	10.9%	9.8%	1.6%	0.7%	0.06%
7	788518	51.8%	45.4%	2.7%	(D) Murphy	55.3%	634763	56.1%	43.9%	24.7%	12.2%	6.4%	1.9%	0.2%	583879	61.9%	38.1%	22.8%	10.4%	4.1%	0.6%	0.05%
8	783753	39.1%	58.7%	2.2%	(R) Posey	61.4%	645163	74.6%	25.4%	10.4%	9.7%	3.2%	2.0%	0.2%	606244	78.9%	21.1%	8.9%	9.1%	2.2%	0.7%	0.07%
9	955602	52.9%	45.2%	1.9%	(D) Soto	56.0%	737088	40.4%	59.6%	41.5%	14.3%	4.2%	2.0%	0.3%	619261	46.5%	53.5%	37.8%	12.1%	2.8%	0.6%	0.09%
10	873804	60.9%	37.3%	1.8%	(D) Demings	63.6%	669945	36.0%	64.0%	29.0%	26.7%	6.5%	1.7%	0.3%	549892	41.7%	58.3%	25.1%	27.0%	5.3%	0.6%	0.06%
11	820835	33.1%	65.1%	1.8%	(R) Webster	66.7%	694239	78.8%	21.2%	10.1%	7.2%	1.9%	1.9%	0.2%	651828	82.4%	17.6%	8.8%	6.6%	1.2%	0.8%	0.03%
12	807137	40.2%	57.5%	2.4%	(R) Bilirakis	62.9%	653760	76.2%	23.8%	12.5%	5.8%	3.6%	1.9%	0.2%	608036	80.9%	19.1%	10.9%	5.0%	2.4%	0.7%	0.08%
13	727465	50.7%	47.0%	2.4%	(D) Crist	53.0%	614181	71.8%	28.2%	9.8%	11.9%	4.5%	1.9%	0.2%	584268	76.2%	23.8%	7.9%	11.8%	3.3%	0.7%	0.07%
14	787447	56.3%	41.7%	2.0%	(D) Castor	60.3%	626311	45.2%	54.8%	30.2%	17.9%	6.6%	1.6%	0.2%	558264	51.2%	48.8%	26.5%	17.5%	4.0%	0.6%	0.07%
15	819853	43.8%	54.0%	2.2%	(R) Franklin	55.4%	639081	56.8%	43.3%	22.7%	15.4%	4.0%	2.2%	0.2%	582807	63.4%	36.6%	18.9%	14.2%	2.6%	0.7%	0.05%
16	884047	43.7%	54.4%	2.0%	(R) Buchanan	55.5%	715022	70.2%	29.8%	15.9%	9.3%	3.0%	1.7%	0.2%	639840	77.3%	22.7%	11.4%	8.6%	2.0%	0.5%	0.04%
17	779955	35.4%	63.0%	1.6%	(R) Steube	64.6%	650151	76.2%	23.8%	13.3%	7.2%	1.7%	1.7%	0.1%	619836	80.1%	20.0%	10.9%	6.8%	1.3%	0.7%	0.07%
18	794724	45.5%	53.2%	1.3%	(R) Mast	56.3%	649064	67.1%	32.9%	15.6%	13.0%	2.9%	1.6%	0.2%	593378	73.8%	26.2%	12.3%	11.4%	1.8%	0.5%	0.04%
19	835012	36.6%	62.0%	1.3%	(R) Donalds	61.3%	700605	71.6%	28.4%	18.1%	6.8%	2.1%	1.3%	0.1%	630885	78.4%	21.6%	12.9%	6.5%	1.7%	0.4%	0.02%
20	776283	79.8%	19.3%	0.9%	(D) Hastings	78.7%	593894	18.0%	82.0%	26.8%	52.4%	3.7%	1.2%	0.2%	502281	22.8%	77.2%	20.5%	53.0%	2.8%	0.4%	0.04%
21	788007	58.6%	40.2%	1.2%	(D) Frankel	59.0%	643275	57.5%	42.6%	22.6%	15.0%	3.5%	1.4%	0.2%	547387	65.6%	34.4%	17.4%	13.5%	2.8%	0.5%	0.07%
22	785756	57.4%	41.5%	1.2%	(D) Deutch	58.6%	645611	56.1%	43.9%	21.4%	15.2%	4.3%	1.1%	0.2%	540907	64.9%	35.1%	17.9%	13.7%	2.9%	0.4%	0.04%
23	769356	60.7%	38.1%	1.3%	(D) W. Schultz	58.2%	613268	39.1%	60.9%	39.7%	15.2%	5.5%	1.1%	0.2%	517171	44.5%	55.5%	36.4%	14.2%	4.1%	0.5%	0.07%
24	742542	80.7%	18.4%	0.8%	(D) Wilson	75.6%	587681	11.7%	88.3%	44.9%	43.6%	2.1%	1.1%	0.1%	453993	12.9%	87.1%	36.4%	48.9%	1.3%	0.3%	0.07%
25	771434	40.9%	57.8%	1.3%	(R) Diaz-Balart	Uncontested	623579	19.9%	80.1%	74.4%	4.9%	1.6%	0.9%	0.1%	451478	25.6%	74.4%	69.3%	3.7%	1.0%	0.2%	0.01%
26	787914	51.5%	47.2%	1.3%	(R) Gimenez	51.7%	623565	15.2%	84.9%	72.4%	11.3%	2.2%	1.1%	0.1%	476268	20.3%	79.7%	66.3%	11.2%	1.8%	0.2%	0.02%
27	739825	53.8%	45.0%	1.2%	(R) Salazar	51.4%	614220	21.4%	78.6%	70.4%	6.0%	2.7%	0.9%	0.1%	455019	24.2%	75.8%	68.3%	5.1%	2.0%	0.2%	0.01%
Summary	797709	47.5%	50.7%	1.7%	16 Republicans,	11 Democrats	642194	54.7%	45.4%	25.0%	15.5%	3.7%	1.7%	0.2%	566511	61.2%	38.8%	20.4%	15.0%	2.6%	0.6%	0.1%

Case 4:22-cv-00109-AW-MAF Document 156-6 Filed 05/19/23 Page 50 of 98

Table A2: FLCD2022 Adopted Demographic and Political Data Statistics by Congressional Districts

2022		Partisan L	ean (Compos	site Score)	2022 Congression	onal Election			2020	Voting Ag	ge Popula	tion				20 (ACS	5-Year) C	itizen Vot	ing Age P	opulation	Estimate	s
Enacted Districts	Total Pop	Democrat	Republican	Other	Winner	% Votes	Total VAP	White	Minority	Hispanic	Black	Asian	Native	Pacific	Total CVAP	White	Minority	Hispanic	Black	Asian	Native	Pacific
1	769221	30.0%	67.6%	2.4%	(R) Gaetz	67.9%	605557	72.2%		6.7%	13.5%	4.2%	3.2%	0.4%	570531	76.0%	24.0%	5.3%	13.7%	3.0%	1.4%	0.10%
2	769221	43.8%	54.5%	1.6%	(R) Dunn	59.8%	619356	65.5%	34.5%	6.4%	23.1%	2.8%	2.3%	0.2%	605145	68.4%	31.6%	4.7%	23.8%	1.7%	1.2%	0.07%
3	769221	42.1%	56.3%	1.6%	(R) Cammack	62.5%	624295	67.7%	32.3%	10.6%	15.9%	3.9%	2.0%	0.2%	581403	71.8%	28.2%	8.3%	16.7%	2.2%	0.9%	0.04%
4	769221	44.0%	54.3%	1.7%	(R) Bean	60.5%	590934	55.3%	44.7%	7.8%	31.7%	3.6%	2.2%	0.3%	550308	59.4%	40.6%	6.2%	30.5%	2.8%	0.9%	0.05%
5	769221	37.7%	60.3%	2.0%	(R) Rutherford	Uncontested	606741	67.5%	32.5%	10.9%	12.8%	7.0%	1.8%	0.3%	534015	73.5%	26.5%	8.4%	12.5%	4.6%	0.6%	0.07%
6	769221	37.4%	60.9%	1.7%	(R) Waltz	75.3%	634516	74.8%	25.2%	9.8%	11.2%	2.1%	2.1%	0.2%	595646	78.3%	21.7%	8.0%	11.5%	1.4%	0.8%	0.06%
7	769221	44.8%	52.6%	2.5%	(R) Mills	58.5%	616306	64.6%	35.4%	19.0%	10.5%	4.7%	2.0%	0.2%	584081	69.4%	30.6%	17.7%	9.1%	3.0%	0.6%	0.04%
8	769221	39.0%	58.8%	2.2%	(R) Posey	64.9%	633719	74.9%	25.1%	10.1%	9.7%	3.2%	2.0%	0.2%	595913	79.2%	20.8%	8.7%	9.0%	2.2%	0.7%	0.08%
9	769221	58.8%	39.2%	2.0%	(D) Soto	56.0%	593636	32.3%	67.7%	50.0%	13.0%	5.2%	1.9%	0.3%	477735	37.5%	62.5%	47.9%	9.9%	3.8%	0.5%	0.12%
10	769221	63.9%	33.9%	2.2%	(D) Frost	59.0%	610303	38.5%	61.5%	28.6%	26.0%	6.1%	1.8%	0.3%	532149	44.5%	55.5%	25.3%	24.8%	4.5%	0.6%	0.08%
11	769221	41.5%	56.9%	1.6%	(R) Webster	63.1%	618709	63.3%	36.7%	17.1%	12.8%	4.6%	1.8%	0.2%	539036	69.3%	30.8%	14.5%	11.8%	3.6%	0.7%	0.02%
12	769221	35.3%	62.3%	2.4%	(R) Bilirakis	70.4%	626932	78.3%	21.7%	11.7%	5.3%	2.5%	2.1%	0.2%	583070	82.5%	17.5%	10.4%	4.5%	1.6%	0.8%	0.08%
13	769221	45.2%	52.5%	2.4%	(R) Luna	53.1%	650487	77.2%	22.8%	9.6%	7.1%	4.1%	1.8%	0.2%	617937	81.8%	18.2%	7.5%	6.8%	3.1%	0.6%	0.07%
14	769221	58.4%	39.6%	2.1%	(D) Castor	56.9%	620281	49.4%	50.6%	26.0%	19.1%	5.0%	1.6%	0.2%	562338	54.8%	45.2%	22.1%	19.1%	3.2%	0.6%	0.07%
15	769221	46.6%	51.2%	2.2%	(R) Lee	58.5%	599800	54.9%	45.1%	22.7%	15.4%	6.0%	2.1%	0.2%	547761	61.9%	38.1%	19.6%	14.1%	3.7%	0.6%	0.04%
16	769221	42.7%	55.2%	2.1%	(R) Buchanan	62.1%	607353	64.5%	35.5%	18.7%	12.0%	3.6%	1.9%	0.2%	545528	71.2%	28.8%	14.4%	11.4%	2.2%	0.6%	0.06%
17	769221	40.8%	57.5%	1.7%	(R) Steube	63.8%	654821	79.1%	20.9%	11.5%	5.6%	2.0%	1.5%	0.1%	613887	83.8%	16.2%	8.8%	5.4%	1.4%	0.6%	0.04%
18	769221	37.7%	60.6%	1.7%	(R) Franklin	74.7%	603562	59.8%	40.2%	23.7%	13.2%	2.0%	2.1%	0.2%	555723	66.5%	33.5%	18.5%	12.6%	1.4%	0.8%	0.05%
19	769221	36.1%	62.5%	1.4%	(R) Donalds	68.0%	650465	74.1%	25.9%	16.2%	6.1%	2.2%	1.3%	0.1%	587637	80.7%	19.3%	11.5%	5.7%	1.7%	0.4%	0.02%
20	769221	77.9%	21.2%	1.0%	(D) McCormick	72.3%	595408	23.5%	76.5%	23.0%	50.1%	3.4%	1.2%	0.2%	490821	27.9%	72.1%	18.3%	50.3%	2.6%	0.5%	0.03%
21	769221	45.0%	53.8%	1.3%	(D) Mast	63.5%	629736	68.1%	31.9%	15.1%	12.5%	2.8%	1.6%	0.2%	578128	74.7%	25.3%	11.9%	11.1%	1.8%	0.5%	0.04%
22	769220	58.9%	39.9%	1.2%	(D) Frankel	55.1%	625981	55.3%	44.7%	24.7%	15.9%	3.4%	1.5%	0.2%	532278	63.9%	36.1%	18.5%	14.3%	2.6%	0.5%	0.07%
23	769221	56.5%	42.3%	1.2%	(D) Moskowitz	51.6%	632647	58.4%	41.6%	20.5%	13.2%	4.4%	1.1%	0.2%	536316	67.0%	33.0%	17.5%	11.7%	3.2%	0.4%	0.04%
24	769221	79.0%	20.2%	0.9%	(D) Wilson	71.8%	611792	18.2%	81.8%	38.5%	42.2%	2.2%	0.9%	0.1%	483698	18.5%	81.5%	32.3%	47.2%	1.4%	0.3%	0.06%
25	769221	62.0%	36.8%	1.3%	(D) W Schultz	55.1%	607264	34.4%	65.7%	42.3%	17.5%	6.0%	1.3%	0.2%	517166	40.5%	59.5%	37.2%	16.9%	4.4%	0.4%	0.08%
26	769221	43.9%	54.9%	1.3%	(R) Diaz-Balart	70.9%	623498	19.7%	80.3%	73.2%	6.9%	1.5%	0.9%	0.1%	446784	24.6%	75.4%	68.1%	6.0%	1.1%	0.2%	0.01%
27	769221	52.4%	46.5%	1.2%	(R) Salazar	57.3%	636002	16.9%	83.1%	74.2%	7.1%	2.6%	0.9%	0.1%	467146	20.1%	79.9%	71.0%	6.6%	2.0%	0.2%	0.01%
28	769221	51.0%	47.6%	1.4%	(R) Gimenez	63.7%	609131	15.2%	84.8%	73.4%	10.3%	2.2%	1.2%	0.1%	464696	20.3%	79.7%	67.8%	9.8%	1.7%	0.2%	0.02%
Summary	769219	47.5%	50.7%	1.7%	19 Republicans,	9 Democrats	619258	54.7%	45.4%	25.0%	15.5%	3.7%	1.7%	0.2%	546317	61.2%	38.8%	20.4%	15.0%	2.6%	0.6%	0.1%

Table A3: SC8060 Plan Demographic and Political Data Statistics by Congressional Districts

SC8060	Total	Partisan L	ean (Compos	site Score)	Total		2020	Voting A	ge Popula	ition			20 Total)20 (ACS	5-Year) C	itizen Vot	ing Age P	opulation	Estimate	s
Districts	Pop	Democrat	Republican	Other	Total VAP	White	Minority	Hispanic	Black	Asian	Native	Pacific	CVAP	White	Minority	Hispanic	Black	Asian	Native	Pacific
1	769221	30.0%	67.6%	2.4%	605559	72.15%	27.85%	6.69%	13.55%	4.24%	3.18%	0.38%	570935	76.04%	23.96%	5.29%	13.70%	3.03%	1.44%	0.10%
2	769221	32.3%	66.1%	1.5%	618732	75.47%	24.53%	6.21%	13.32%	2.28%	2.55%	0.19%	599283	78.95%	21.05%	4.54%	13.56%	1.47%	1.27%	0.07%
3	769221	41.6%	56.6%	1.8%	612746	66.76%	33.24%	10.45%	16.08%	4.72%	2.13%	0.21%	571026	71.47%	28.53%	8.40%	16.21%	2.87%	0.85%	0.04%
4	769221	35.3%	62.7%	2.0%	608885	71.32%	28.68%	9.27%	10.79%	6.65%	1.84%	0.27%	534576	77.10%	22.90%	7.48%	9.96%	4.39%	0.68%	0.06%
5	769221	59.3%	39.2%	1.5%	599323	42.86%	57.14%	9.04%	43.73%	3.41%	1.84%	0.21%	562776	45.95%	54.05%	6.15%	44.61%	2.33%	0.77%	0.06%
6	769221	40.3%	57.8%	1.9%	636146	74.86%	25.14%	11.04%	9.70%	2.41%	1.98%	0.16%	608743	78.27%	21.73%	9.91%	9.35%	1.71%	0.64%	0.02%
7	769221	50.9%	46.4%	2.7%	616250	55.44%	44.56%	25.39%	12.32%	6.26%	1.89%	0.23%	566792	60.97%	39.03%	23.65%	10.56%	3.99%	0.54%	0.09%
8	769221	39.1%	58.7%	2.3%	633688	74.71%	25.29%	10.30%	9.58%	3.24%	2.02%	0.22%	596301	79.14%	20.86%	8.74%	8.95%	2.24%	0.66%	0.08%
9	769221	59.3%	38.7%	2.1%	590784	31.66%	68.34%	50.24%	12.81%	5.92%	1.87%	0.31%	476006	37.26%	62.74%	47.64%	9.81%	4.34%	0.43%	0.12%
10	769221	59.9%	38.2%	1.9%	592086	40.11%	59.89%	23.38%	28.33%	6.06%	1.71%	0.27%	501148	45.69%	54.31%	20.14%	28.45%	4.79%	0.62%	0.01%
11	769221	34.0%	64.4%	1.7%	650206	76.62%	23.38%	10.59%	8.61%	2.17%	1.87%	0.16%	597229	80.61%	19.39%	8.90%	7.97%	1.58%	0.75%	0.06%
12	769221	38.0%	59.7%	2.4%	617279	74.34%	25.66%	14.04%	6.55%	3.09%	2.11%	0.17%	572148	79.10%	20.90%	12.62%	5.42%	1.93%	0.70%	0.09%
13	769221	49.6%	48.1%	2.4%	650583	74.09%	25.91%	9.05%	10.72%	4.11%	1.80%	0.18%	620587	78.31%	21.69%	7.15%	10.69%	3.07%	0.62%	0.06%
14	769220	50.4%	47.5%	2.1%	623401	55.90%	44.10%	26.93%	11.13%	5.36%	1.63%	0.18%	567203	62.02%	37.98%	23.23%	10.44%	3.55%	0.56%	0.07%
15	769221	51.9%	45.9%	2.2%	585717	46.71%	53.29%	24.65%	21.98%	6.30%	2.10%	0.24%	523369	53.34%	46.66%	21.07%	21.02%	3.58%	0.69%	0.05%
16	769221	42.9%	55.3%	1.9%	639143	74.68%	25.32%	13.73%	7.23%	2.63%	1.58%	0.13%	581580	81.06%	18.94%	9.49%	7.11%	1.70%	0.51%	0.04%
17	769221	36.9%	61.6%	1.5%	633379	71.06%	28.94%	16.71%	9.02%	1.59%	1.70%	0.12%	598495	75.85%	24.15%	13.40%	8.62%	1.21%	0.73%	0.05%
18	769221	44.7%	54.0%	1.3%	628718	68.59%	31.41%	14.87%	12.22%	2.78%	1.57%	0.16%	577366	74.87%	25.13%	11.76%	10.98%	1.76%	0.49%	0.05%
19	769221	35.1%	63.5%	1.4%	658909	76.93%	23.07%	15.06%	4.37%	2.20%	1.19%	0.11%	593290	83.52%	16.48%	10.44%	3.90%	1.68%	0.40%	0.01%
20	769221	77.6%	21.5%	1.0%	599373	24.47%	75.53%	22.15%	50.04%	3.31%	1.15%	0.21%	496747	29.05%	70.95%	17.85%	49.73%	2.48%	0.48%	0.03%
21	769221	59.3%	39.5%	1.2%	623193	54.04%	45.96%	25.39%	16.53%	3.30%	1.56%	0.16%	526014	62.80%	37.20%	18.84%	15.04%	2.54%	0.47%	0.07%
22	769221	56.3%	42.5%	1.2%	632682	58.86%	41.14%	20.40%	12.74%	4.49%	1.06%	0.15%	538003	67.34%	32.66%	17.42%	11.35%	3.21%	0.37%	0.04%
23	769221	61.7%	37.0%	1.3%	607373	34.97%	65.03%	42.18%	16.90%	6.08%	1.25%	0.18%	516167	41.23%	58.77%	37.26%	16.12%	4.41%	0.44%	0.08%
24	769221	78.8%	20.3%	0.9%	613497	18.86%	81.14%	38.31%	41.47%	2.30%	0.92%	0.13%	484894	19.08%	80.92%	32.51%	46.38%	1.43%	0.32%	0.06%
25	769221	45.6%	53.2%	1.2%	615294	15.34%	84.66%	76.34%	8.45%	1.41%	0.97%	0.08%	441536	19.65%	80.35%	70.81%	8.15%	0.97%	0.28%	0.01%
26	769221	51.0%	47.6%	1.4%	609129	15.23%	84.77%	73.35%	10.32%	2.23%	1.15%	0.10%	464680	20.29%	79.71%	67.81%	9.83%	1.73%	0.17%	0.02%
27	769221	52.4%	46.5%	1.2%	636004	16.88%	83.12%	74.18%	7.07%	2.62%	0.86%	0.09%	467161	20.09%	79.91%	70.96%	6.56%	2.01%	0.19%	0.01%
28	769221	41.7%	56.4%	1.9%	601153	58.49%	41.51%	23.18%	14.78%	2.43%	2.15%	0.18%	542821	65.22%	34.78%	18.48%	13.71%	1.76%	0.69%	0.06%
Summary	769219	47.5%	50.7%	1.7%	619258	54.65%	45.35%	24.99%	15.54%	3.68%	1.70%	0.18%	546317	61.20%	38.80%	20.41%	14.98%	2.55%	0.61%	0.05%

Table A4: HC8015 Plan Demographic and Political Data Statistics by Congressional Districts

stimates
Native Pacific
1.44% 0.10%
1.28% 0.07%
0.85% 0.04%
0.67% 0.07%
0.76% 0.06%
0.76% 0.06%
0.51% 0.04% 0.70% 0.08%
0.43% 0.13%
0.70% 0.02%
0.60% 0.06%
0.68% 0.08%
0.65% 0.08%
0.68% 0.07%
0.60% 0.05%
0.65% 0.06%
0.65% 0.06% 0.51% 0.04%
0.71% 0.04%
0.42% 0.01%
0.46% 0.03%
0.45% 0.03%
0.47% 0.04%
0.38% 0.04%
0.32% 0.04%
0.43% 0.08%
0.28% 0.01%
0.19% 0.01%
0.17% 0.01%
0.61% 0.05%

Table A5: HC8019 Plan Demographic and Political Data Statistics by Congressional Districts

		Partisan L	ean (Compos	site Score)			2020	Voting A	ge Popula	tion			20	20 (ACS	5-Year) C	itizen Vot	ing Age P	opulation	Estimate	s
HC8019	Total				Total								Total							
Districts	Pop	Democrat	Republican	Other	VAP	White	Minority	Hispanic	Black	Asian	Native	Pacific	CVAP	White	Minority	Hispanic	Black	Asian	Native	Pacific
1	769221	30.0%	67.6%	2.4%	605557	72.16%	27.84%	6.69%	13.54%	4.24%	3.18%	0.38%	570531	76.01%	23.99%	5.31%	13.72%	3.04%	1.44%	0.10%
2	769221	43.8%	54.5%	1.6%	619356	65.48%	34.52%	6.42%	23.09%	2.78%	2.34%	0.18%	605145	68.43%	31.57%	4.66%	23.82%	1.68%	1.18%	0.07%
3	769221	41.4%	57.0%	1.6%	623606	68.61%	31.39%	9.97%	15.61%	3.88%	1.95%	0.16%	581272	72.70%	27.30%	7.65%	16.50%	2.19%	0.86%	0.04%
4	769221	31.1%	67.0%	1.9%	599181	75.97%	24.03%	7.96%	8.91%	4.92%	2.05%	0.27%	553913	80.47%	19.53%	6.88%	8.35%	3.26%	0.72%	0.05%
5	769221	52.9%	45.3%	1.8%	598494	46.99%	53.01%	10.75%	35.32%	5.75%	1.93%	0.27%	530410	51.60%	48.40%	7.74%	35.46%	4.13%	0.75%	0.08%
6	769221	38.3%	59.9%	1.8%	634932	75.00%	25.00%	9.69%	10.89%	2.20%	2.08%	0.16%	598551	78.48%	21.52%	8.05%	11.07%	1.49%	0.78%	0.06%
7	769221	46.9%	50.5%	2.6%	618936	61.03%	38.97%	21.14%	11.42%	5.40%	1.94%	0.21%	577417	66.76%	33.24%	19.73%	9.42%	3.32%	0.51%	0.04%
8	769221	39.0%	58.7%	2.2%	633917	74.95%	25.05%	10.00%	9.69%	3.17%	2.01%	0.21%	596683	79.22%	20.78%	8.64%	9.03%	2.15%	0.70%	0.08%
9	769221	59.1%	38.8%	2.1%	589255	31.28%	68.72%	50.84%	13.13%	5.68%	1.93%	0.30%	487924	36.58%	63.42%	48.11%	10.30%	4.07%	0.43%	0.13%
10	769221	60.9%	37.2%	1.9%	598880	40.26%	59.74%	24.60%	28.80%	5.06%	1.80%	0.27%	520723	45.71%	54.29%	21.25%	28.07%	4.03%	0.70%	0.02%
11	769221	38.4%	60.0%	1.7%	637783	68.90%	31.10%	15.87%	8.53%	4.29%	1.69%	0.20%	553987	74.94%	25.06%	13.29%	7.67%	3.19%	0.64%	0.05%
12	769221	37.7%	59.9%	2.4%	632295	80.07%	19.93%	10.60%	4.53%	2.63%	2.02%	0.16%	589464	84.17%	15.83%	9.21%	3.97%	1.75%	0.68%	0.08%
13	769221	50.3%	47.3%	2.4%	649755	72.35%	27.65%	9.77%	11.46%	4.43%	1.83%	0.18%	617828	76.61%	23.39%	7.88%	11.44%	3.26%	0.65%	0.07%
14	769221	53.1%	44.7%	2.1%	595724	48.56%	51.44%	26.06%	20.26%	4.84%	1.99%	0.22%	543077	54.19%	45.81%	22.56%	19.38%	2.93%	0.68%	0.07%
15	769221	48.2%	49.6%	2.2%	605567	52.67%	47.33%	26.65%	13.09%	6.90%	1.77%	0.21%	542446	60.01%	39.99%	23.49%	11.53%	4.16%	0.60%	0.05%
16	769221	41.2%	56.9%	1.9%	599690	58.38%	41.62%	23.21%	14.94%	2.34%	2.17%	0.18%	543657	65.25%	34.75%	18.10%	14.15%	1.71%	0.65%	0.06%
17	769221	43.0%	55.2%	1.9%	636680	73.79%	26.21%	14.29%	7.55%	2.66%	1.60%	0.13%	577703	80.47%	19.53%	9.86%	7.33%	1.70%	0.51%	0.04%
18	769221	36.1%	62.3%	1.5%	637796	73.31%	26.69%	15.79%	7.69%	1.56%	1.66%	0.12%	603290	77.84%	22.16%	12.81%	7.20%	1.25%	0.71%	0.05%
19	769221	35.9%	62.7%	1.4%	655897	74.99%	25.01%	15.79%	5.58%	2.21%	1.23%	0.12%	589781	81.70%	18.30%	10.83%	5.32%	1.66%	0.42%	0.01%
20	769221	77.9%	21.2%	1.0%	595408	23.54%	76.46%	22.98%	50.11%	3.37%	1.19%	0.21%	490821	27.93%	72.07%	18.30%	50.30%	2.56%	0.46%	0.03%
21	769221	45.0%	53.8%	1.3%	629736	68.09%	31.91%	15.14%	12.48%	2.80%	1.55%	0.16%	578128	74.67%	25.33%	11.92%	11.05%	1.76%	0.45%	0.04%
22	769220	58.9%	39.9%	1.2%	625981	55.32%	44.68%	24.65%	15.88%	3.35%	1.52%	0.15%	532278	63.87%	36.13%	18.47%	14.30%	2.56%	0.47%	0.07%
23	769221	56.5%	42.3%	1.2%	632647	58.41%	41.59%	20.51%	13.17%	4.43%	1.06%	0.15%	536316	66.96%	33.04%	17.49%	11.68%	3.19%	0.38%	0.04%
24	769221	79.0%	20.2%	0.9%	611792	18.23%	81.77%	38.46%	42.17%	2.22%	0.92%	0.13%	483698	18.54%	81.46%	32.30%	47.18%	1.40%	0.32%	0.06%
25	769221	62.0%	36.8%	1.3%	607264	34.35%	65.65%	42.26%	17.52%	6.02%	1.26%	0.18%	517166	40.50%	59.50%	37.23%	16.94%	4.38%	0.43%	0.08%
26	769221	44.3%	54.5%	1.2%	617970	17.34%	82.66%	75.41%	7.11%	1.50%	0.97%	0.08%	442825	21.88%	78.12%	70.39%	6.30%	0.98%	0.28%	0.01%
27	769221	52.4%	46.5%	1.2%	636002	16.88%	83.12%	74.18%	7.07%	2.62%	0.86%	0.09%	467146	20.09%	79.91%	70.96%	6.56%	2.01%	0.19%	0.01%
28	769221	51.0%	47.6%	1.4%	609131	15.23%	84.77%	73.35%	10.32%	2.23%	1.15%	0.10%	464696	20.29%	79.71%	67.81%	9.83%	1.73%	0.17%	0.02%
Summary	769219	4753%	50.7%	1.7%	619258	54.65%	45.35%	24.99%	15.54%	3.68%	1.70%	0.18%	546317	61.20%	38.80%	20.41%	14.98%	2.55%	0.61%	0.05%

Case 4:22-cv-00109-AW-MAF Document 156-6 Filed 05/19/23 Page 54 of 98

Table A6: SC8060 v. 2016 Benchmark Map 2020 General Election Registration Differences by Northern Florida CDs

CD	Total Difference	Black	Hispanic	Black Democrats	Hispanic Democrats	Black Republicans	Hispanic Republicans	Black NPA	Hispanic NPA
1	-27,681	-1,159	-417	-822	-110	-170	-180	-172	-131
2	35,017	9,836	-1,089	8,566	-490	316	-258	1,005	-264
3	1,092	250	443	231	192	4	90	12	171
4	-80,075	-5,511	-2,349	-4,441	-848	-283	-813	-764	-682
5	12,411	-7,146	846	-6,382	328	-45	454	-691	121

Table A7: SC8060 v. 2016 Benchmark Map 2018 General Election Registration Differences by Northern Florida CDs

CD	Total Difference	Black	Hispanic	Black Democrats	Hispanic Democrats	Black Republicans	Hispanic Republicans	Black NPA	Hispanic NPA
1	-24,005	-1,076	-278	-782	-80	-162	-115	-132	-93
2	27,636	8,731	-1,552	7,784	-676	281	-369	737	-440
3	983	262	333	222	165	10	54	29	110
4	-72,626	-4,490	-1,796	-3,686	-610	-221	-604	-584	-549
5	13,946	-6,877	1,187	-6,280	467	-17	496	-554	283

Table A8: HC8015 v. 2016 Benchmark Map 2020 General Election Registration Differences by Northern Florida CDs

CD	Total Difference	Black	Hispanic	Black Democrats	Hispanic Democrats	Black Republicans	Hispanic Republicans	Black NPA	Hispanic NPA
1	-27,651	-1,175	-413	-825	-114	-173	-180	-180	-135
2	25,406	14,350	-1,158	12,307	-404	403	-371	1,703	-296
3	951	279	519	261	227	4	114	17	186
4	-73,400	-7,543	-2,792	-5,952	-1,043	-320	-801	-1,236	-910
5	12,804	-8,511	743	-7,785	133	-27	381	-699	288

Table A9: HC8015 v. 2016 Benchmark Map 2018 General Election Registration Differences by Northern Florida CDs

CD	Total Difference	Black	Hispanic	Black Democrats	Hispanic Democrats	Black Republicans	Hispanic Republicans	Black NPA	Hispanic NPA
1	-24,026	-1,079	-284	-801	-85	-163	-118	-137	-101
2	22,808	13,422	-949	11,670	-383	367	-302	1,468	-206
3	1,247	304	417	272	198	12	81	37	135
4	-67,318	-6,255	-2,215	-5,004	-813	-276	-604	-970	-780
5	11,040	-8,697	485	-7,996	37	-15	299	-679	198

Table A10: HC8019 v. 2016 Benchmark Map 2020 General Election Registration Differences by Northern Florida CDs

CD	Total Difference	Black	Hispanic	Black Democrats	Hispanic Democrats	Black Republicans	Hispanic Republicans	Black NPA	Hispanic NPA
1	-27,651	-1,175	-413	-825	-114	-173	-180	-180	-135
2	37,948	66,699	442	58,071	1,323	982	-840	7,729	82
3	-16,728	-6,954	-3,722	-3,092	-795	-779	-940	-3,090	-1,998
4	-52,788	-12,080	-3,141	-10,321	-1,939	43	-233	-1,748	-905
5	7,351	-53,060	5,832	-49,392	1,219	-199	2,118	-3,425	2,600

Case 4:22-cv-00109-AW-MAF Document 156-6 Filed 05/19/23 Page 56 of 98

Table A11: HC8019 v. 2016 Benchmark Map 2018 General Election Registration Differences by Northern Florida CDs

CD	Total Difference	Black	Hispanic	Black Democrats	Hispanic Democrats	Black Republicans	Hispanic Republicans	Black NPA	Hispanic NPA
1	-24,026	-1,079	-284	-801	-85	-163	-118	-137	-101
2	41,510	63,787	1,192	55,940	1,276	949	-386	7,001	390
3	-17,190	-5,577	-3,519	-2,176	-654	-612	-1,027	-2,785	-1,868
4	-45,486	-10,500	-2,248	-8,982	-1,480	-109	-80	-1,367	-620
5	-2,684	-52,962	4,044	-49,394	628	-189	1,574	-3,326	1,939

Table A12: SC8060 v. 2016 Benchmark Map 2020 General Election Turnout Differences by Northern Florida CDs

CD	Total Difference	Black	Hispanic	Black Democrats	Hispanic Democrats	Black Republicans	Hispanic Republicans	Black NPA	Hispanic NPA
1	-21,146	-740	-267	-565	-80	-105	-135	-84	-70
2	27,712	7,360	-694	6,596	-328	213	-184	604	-166
3	792	204	210	192	94	3	48	13	62
4	-65,150	-4,302	-1,861	-3,603	-679	-199	-681	-489	-456
5	9,669	-5,092	738	-4,697	261	-24	379	-329	129

Table A13: SC8060 v. 2016 Benchmark Map 2018 General Election Turnout Differences by Northern Florida CDs

CD	Total Difference	Black	Hispanic	Black Democrats	Hispanic Democrats	Black Republicans	Hispanic Republicans	Black NPA	Hispanic NPA
1	-14,841	-580	-127	-470	-38	-83	-66	-32	-32
2	19,604	6,085	-728	5,607	-394	161	-151	355	-179
3	646	177	89	154	32	7	22	14	26
4	-49,835	-3,153	-1,115	-2,745	-430	-114	-395	-301	-279
5	7,898	-4,606	790	-4,328	367	3	293	-205	182

Case 4:22-cv-00109-AW-MAF Document 156-6 Filed 05/19/23 Page 57 of 98

Table A14: HC8015 v. 2016 Benchmark Map 2020 General Election Turnout Differences by Northern Florida CDs

CD	Total Difference	Black	Hispanic	Black Democrats	Hispanic Democrats	Black Republicans	Hispanic Republicans	Black NPA	Hispanic NPA
1	-21,111	-745	-267	-569	-84	-108	-137	-87	-74
2	15,749	10,133	-661	9,050	-189	244	-268	904	-183
3	820	240	276	219	127	9	74	21	75
4	-57,288	-5,627	-1,983	-4,669	-770	-222	-648	-710	-519
5	11,178	-5,809	553	-5,494	92	22	313	-274	196

Table A15: HC8015 v. 2016 Benchmark Map 2018 General Election Turnout Differences by Northern Florida CDs

CD	Total Difference	Black	Hispanic	Black Democrats	Hispanic Democrats	Black Republicans	Hispanic Republicans	Black NPA	Hispanic NPA
1	-14,862	-581	-135	-468	-43	-86	-71	-34	-37
2	11,583	8,686	-318	7,924	-81	185	-150	627	-46
3	1,078	208	124	177	46	11	44	25	42
4	-44,276	-4,184	-1,193	-3,548	-478	-160	-389	-463	-292
5	7,572	-5,505	235	-5,261	31	37	199	-216	62

Table A16: HC8019 v. 2016 Benchmark Map 2020 General Election Turnout Differences by Northern Florida CDs

CD	Total Difference	Black	Hispanic	Black Democrats	Hispanic Democrats	Black Republicans	Hispanic Republicans	Black NPA	Hispanic NPA
1	-21,111	-745	-267	-569	-84	-108	-137	-87	-74
2	18,289	45,685	538	41,426	1,138	535	-633	3,831	103
3	-5,490	-4,640	-2,119	-2,188	-483	-634	-642	-1,835	-1,008
4	-42,818	-9,557	-2,536	-8,507	-1,604	64	-212	-1,066	-638
5	14,578	-34,704	4,217	-33,753	1,000	141	1,691	-1,006	1,629

Case 4:22-cv-00109-AW-MAF Document 156-6 Filed 05/19/23 Page 58 of 98

Table A17: HC8019 v. 2016 Benchmark Map 2018 General Election Turnout Differences by Northern Florida CDs

CD	Total Difference	Black	Hispanic	Black Democrats	Hispanic Democrats	Black Republicans	Hispanic Republicans	Black NPA	Hispanic NPA
1	-14,862	-581	-135	-468	-43	-86	-71	-34	-37
2	23,939	40,376	993	36,961	1,023	471	-257	3,026	296
3	-3,531	-3,158	-1,426	-1,443	-315	-440	-555	-1,287	-568
4	-34,002	-7,638	-1,616	-6,715	-1,042	-60	-83	-829	-400
5	882	-32,397	2,164	-31,487	409	136	1,030	-952	811

Appendix B

Figure B1: Congressional District boundaries of the 2016 benchmark versus SC8060 map, Northern Florida

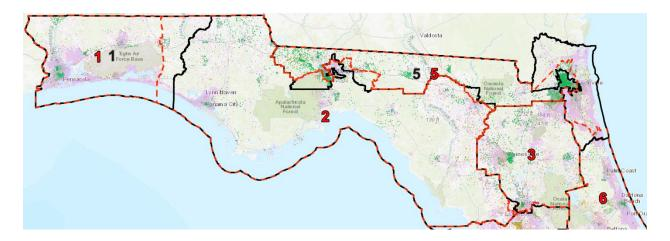


Figure B2: Congressional District boundaries of the 2016 benchmark versus HC8015 map, Northern Florida

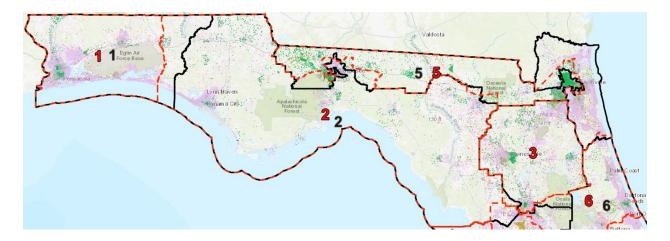


Figure B3: Congressional District boundaries of the 2016 benchmark versus HC8019 map, Northern Florida $\,$

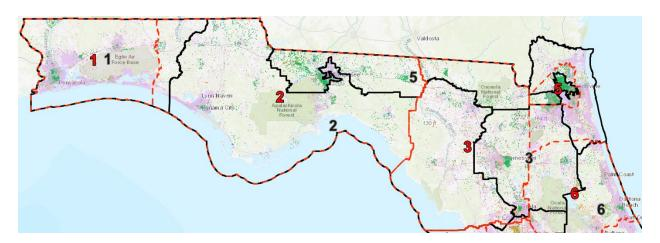


Figure B4: Congressional District 20 boundaries of the 2022 adopted map

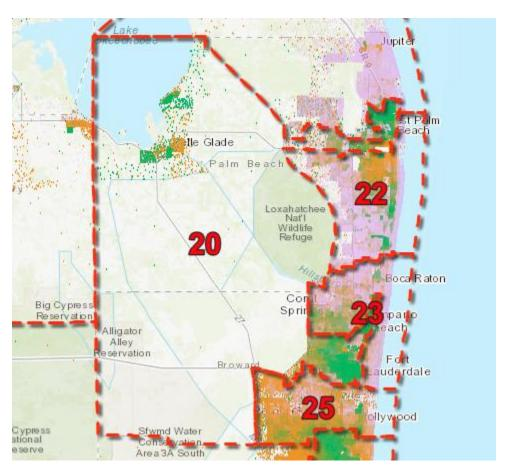


Figure B5: Congressional District 26 boundaries of the 2016 benchmark versus 2022 adopted map

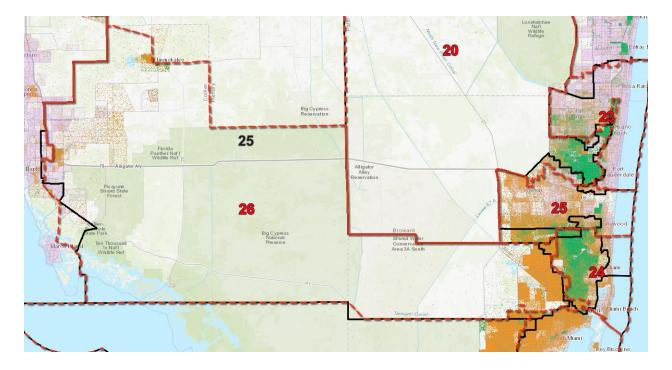


Figure B6: Congressional District 24 boundaries of the 2016 benchmark versus 2022 adopted map

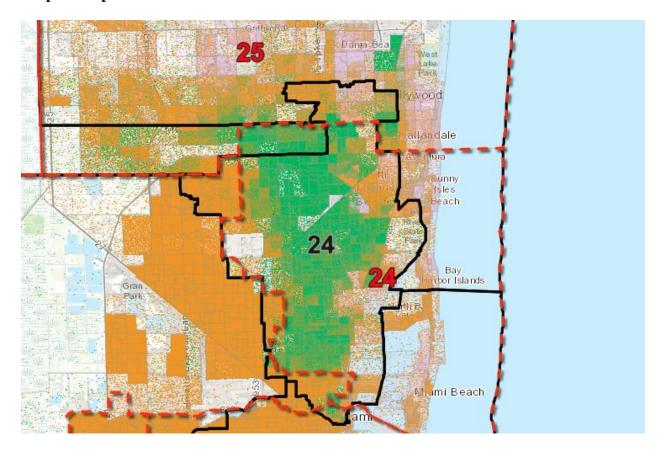
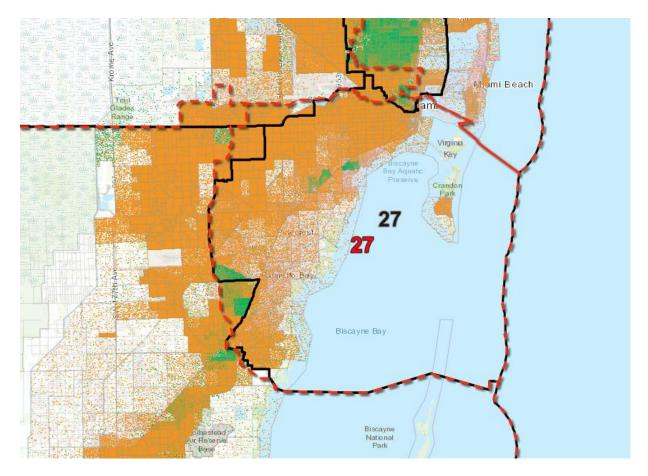


Figure B7: Congressional Districts 27 and 28 boundaries of the 2016 benchmark versus 2022 adopted map



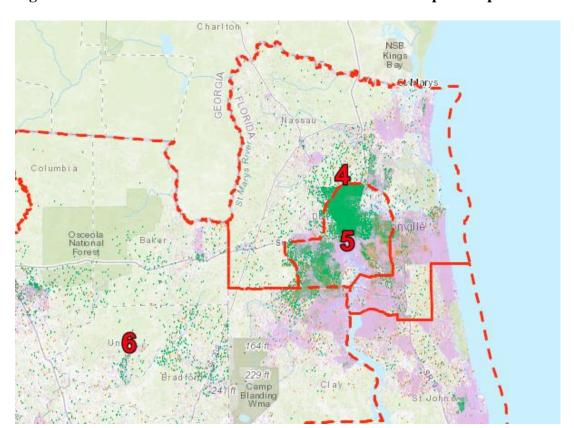


Figure B8: State Senate District 5 boundaries of the 2022 adopted map

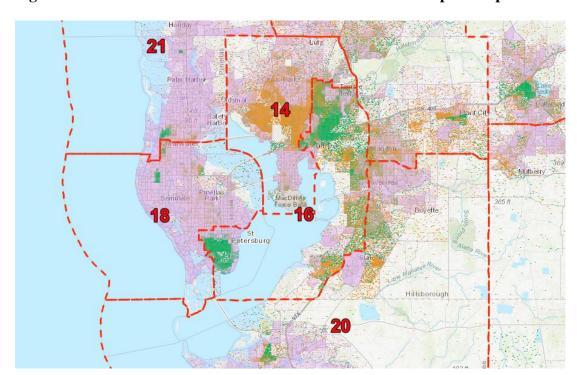


Figure B9: State Senate District 16 boundaries of the 2022 adopted map

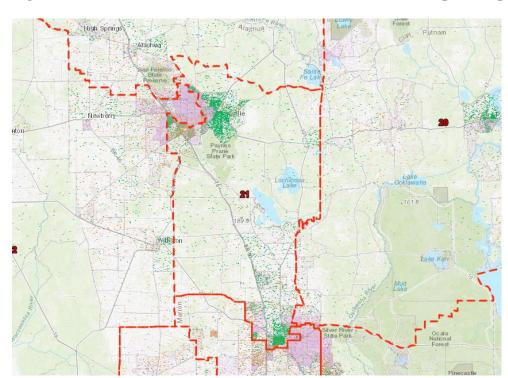
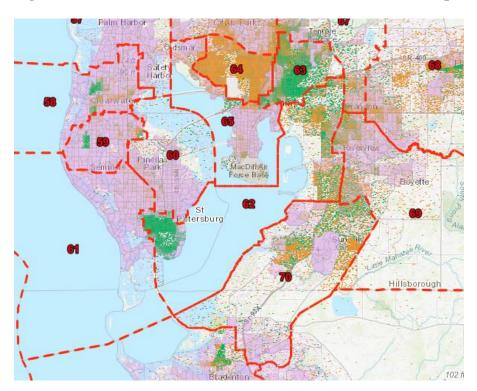


Figure B10: State House District 21 boundaries of the 2022 adopted map

Figure B11: State House District 62 boundaries of the 2022 adopted map



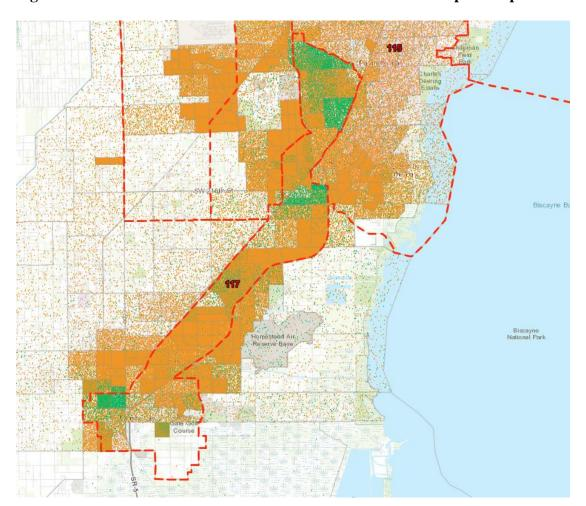


Figure B12: State House District 117 boundaries of the 2022 adopted map

Figure B13: Electoral Performance Results of the SC8060 Map, Northern Florida Congressional District Boundaries

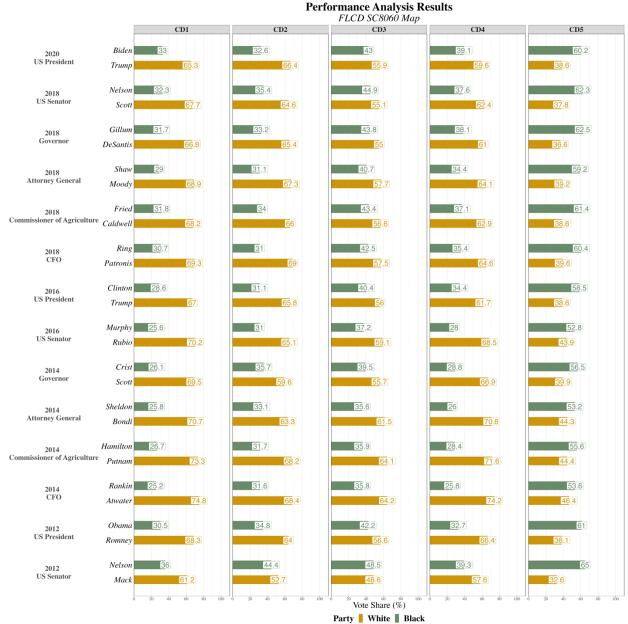


Figure B14: Electoral Performance Results of the HC8015 Map, Northern Florida Congressional District Boundaries

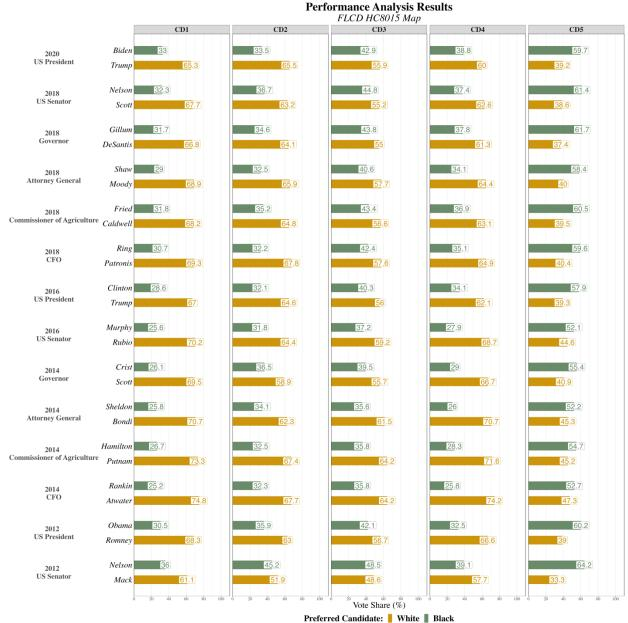


Figure B15: Electoral Performance Results of the HC8019 Map, Northern Florida Congressional District Boundaries

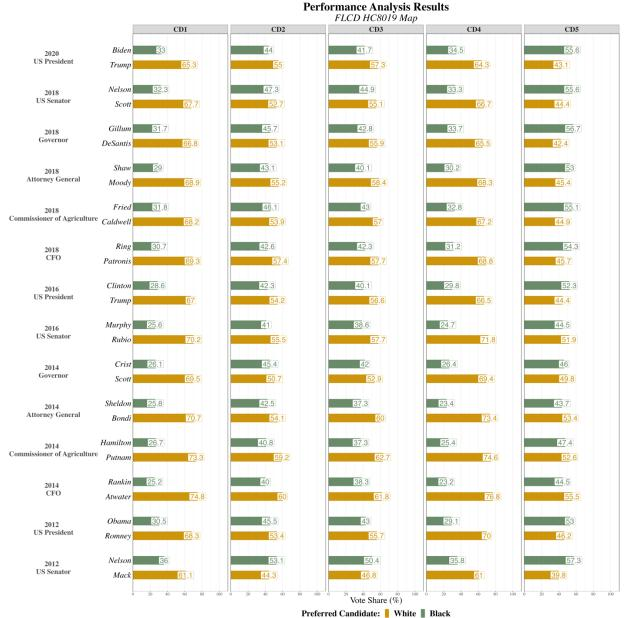


Figure B16: Tampa-St. Petersburg Region Iterative EI Estimates for Candidates by Race

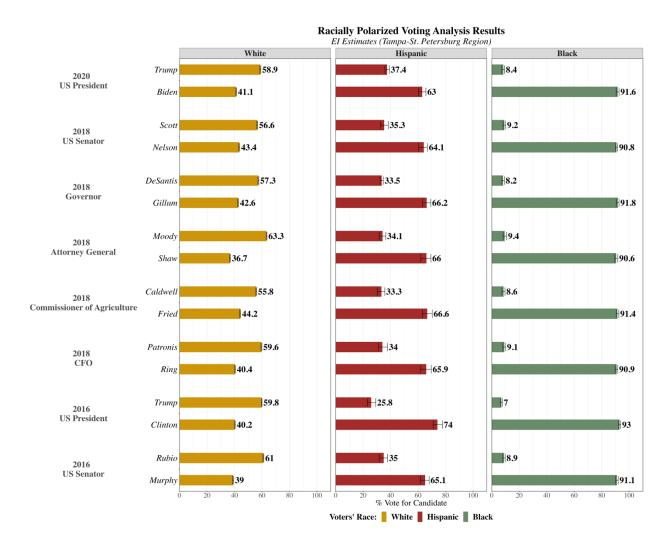


Figure B17: Tampa-St. Petersburg Region RxC Estimates for Candidates by Race

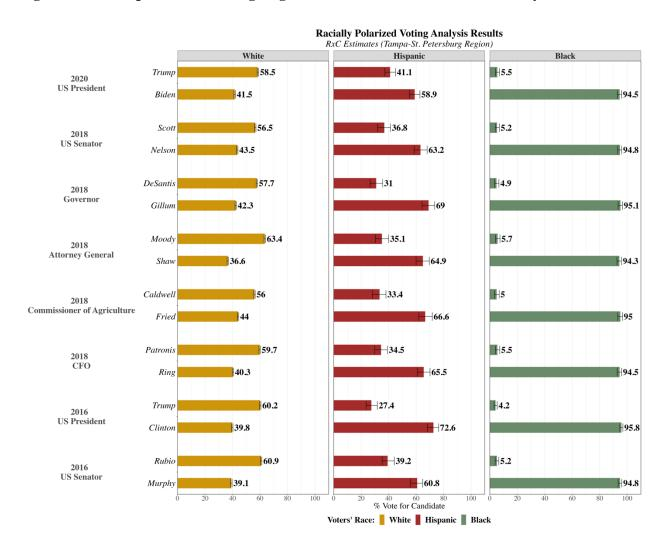


Exhibit 1



MATT A. BARRETO – BARRETOM@UCLA.EDU

University of California, Los Angeles, 3345 Bunche Hall, Los Angeles CA 90095 / 909.489.2955

EMPLOYMENT:

Professor, Political Science, University of California Los Angeles (2015 – present)
Professor, Chicana/o Studies, University of California Los Angeles (2015 – present)
Co-Founder & Faculty Director, Latino Policy & Politics Initiative (LPPI)
Co-Founder & Faculty Director, UCLA Voting Rights Project (VRP)

Dept. Political Science, University of Washington

Professor (2014 – 2015)

Associate Professor (2009 – 2014) Assistant Professor (2005 – 2009)

Co-Founder & Director, Washington Institute for the Study of Ethnicity and Race Founding Director, Center for Democracy and Voting Rights, UW School of Law

Affiliated Research Centers

Latino Policy & Politics Initiative (LPPI), University of California, Los Angeles

Chicano Studies Research Center (CSRC), University of California, Los Angeles

Center for the Study of Los Angeles (CSLA), Loyola Marymount University

PERSONAL:

Born: June 6, 1976 San Juan, Puerto Rico

High School: 1994, Washburn Rural HS, Topeka, KS

EDUCATION:

Ph.D., Political Science, June 2005

University of California – Irvine

Sub Fields: American Politics / Race, Ethnicity and Politics / Methodology

Thesis: Ethnic Cues: The Role of Shared Ethnicity in Latino Political Participation

Thesis Committee: Bernard Grofman (chair), Louis DeSipio, Katherine Tate, Carole Uhlaner

Thesis Awards: Ford Foundation Dissertation Fellowship for Minorities, 04-05

University of California President's Dissertation Fellowship, 04-05

University of California Institute for Mexico & the U.S. Dissertation Grant, 04-05

Master of Science, Social Science, March 2003

University of California - Irvine

Bachelor of Science, Political Science, May 1998

Eastern New Mexico University, Portales, NM

Minor: English. Cumulative GPA: 3.9, Summa Cum Laude

PUBLICATION RECORD

Google Scholar citation indices: Cites: 5,427 h-index: 37 i10-index: 65 i100-index: 13 Cites/year: 301

BOOK MANUSCRIPTS:

- Barreto, Matt and Christopher Parker. nd. <u>The Great White Hope: Donald Trump, Race, and the Crisis of American Politics.</u> Under Contract, University of Chicago Press. *expected Fall 2023*
- Barreto, Matt and Gary Segura. 2014. <u>Latino America: How America's Most Dynamic Population is Poised to Transform the</u> Politics of the Nation. Public Affairs Books. (Sept)
- Barreto, Matt and David Leal, editors. 2018. Race, Class, and Precinct Quality in American Cities. Springer Press.
- Christopher Parker and Matt Barreto. 2013. <u>Change They Can't Believe In: The Tea Party and Reactionary Politics in America.</u> Princeton University Press. <u>Winner: APSA Best Book Award for Race, Ethnicity, Politics, 2014</u>
- Barreto, Matt. 2010. Ethnic Cues: The Role of Shared Ethnicity in Latino Political Participation. University of Michigan Press

PEER-REVIEWED ARTICLES

- 79. MA Barreto, M Cohen, L Collingwood, CW Dunn, S Waknin. 2022. "A Novel Method for Showing Racially Polarized Voting: Bayesian Improved Surname Geocoding" *New York University Review of Law & Social Change*.
- 78. MA Barreto, GR Sanchez, HL Walker. 2022. "Battling the Hydra: the disparate impact of voter ID requirements in North Dakota." *Journal of Race, Ethnicity, and Politics*, 1-22
- 77. M Roman, H Walker, M Barreto. 2021. "How Social Ties with Undocumented Immigrants Motivate Latinx Political Participation." *Political Research Quarterly*, 10659129211019473
- 76. B Gomez-Aguinaga, GR Sanchez, MA Barreto. 2021. "Importance of State and Local Variation in Black–Brown Attitudes: How Latinos View Blacks and How Blacks Affect Their Views" *Journal of Race, Ethnicity, and Politics* 6 (1), 214-252
- 75. H Walker, M Roman, MA Barreto. 2020. "The Ripple Effect: The Political Consequences of Proximal Contact with Immigration Enforcement" *Journal of Race, Ethnicity and Politics* 5 (3), 537-572.
- 74. CW Dunn, MA Barreto, M Acevedo, M Cohen, S Waknin. Legal Theories to Compel Vote-by-Mail in Federal Court" *Calif. L. Rev.* 11, 166
- 73. Reny, Tyler and Matt A. Barreto. 2020. "Xenophobia in the time of pandemic: othering, anti-Asian attitudes, and COVID-19" *Politics, Groups, and Identities*. 8(2).
- 72. Flores, Lucy and Matt A. Barreto. 2020. "Latina Voters: The key electoral force" *Journal of Cultural Marketing Strategy*. 4(2).
- 71. Frasure-Yokley, Lorrie, Janelle Wong, Edward Vargas and Matt A. Barreto 2020. "THE COLLABORATIVE MULTIRACIAL POST-ELECTION SURVEY (CMPS): BUILDING THE ACADEMIC PIPELINE THROUGH DATA ACCESS, PUBLICATION, AND NETWORKING OPPORTUNITIES" *PS: Political Science & Politics.* 53(1)
- 70. Barreto, Matt, Loren Collingwood, Sergio Garcia-Rios and Kassra Oskooii. 2019. "Estimating Candidate Support: Comparing Iterative EI and EI-RxC Methods" *Sociological Methods and Research*. 48(4).
- 69. Gonzalez-OBrien, Benjamin, Matt Barreto and Gabriel Sanchez. 2019. "They're All Out to Get Me! Assessing Inter-Group Competition Among Multiple Populations." *Politics, Groups and Identities*. 7(4).

- 68. Oskooii, Kassra, Karam Dana and Matt Barreto. 2019. "Beyond generalized ethnocentrism: Islam-specific beliefs and prejudice toward Muslim Americans." *Politics, Groups and Identities* 7(3)
- 67. Vargas, Edward, Gabriel Sanchez, Barbara Gomez-Aguinaga, and Matt Barreto. 2019. "How Latinos' Perceptions of Environmental Health Threats Impact Policy Preferences." *Social Science Quarterly*. 101(1).
- 66. Walker, Hannah, Marcel Roman and Matt Barreto. 2019. "The Direct and Indirect Effects of Immigration Enforcement on Latino Political Engagement." *UCLA Law Review*. 67.
- 65. Gutierrez, Angela, Angela Ocampo, Matt Barreto, and Gary Segura. 2019. "Somos Más: How Racial Threat and Anger Mobilized Latino Voters in the Trump Era" *Political Research Quarterly*. 72(4)
- 64. Chouhoud, Youssef, Karam Dana, and Matt Barreto. 2019. "American Muslim Political Participation: Between Diversity and Cohesion." *Politics and Religion*. 12(S3).
- 63. Barreto, Matt, Stephen Nuño, Gabriel Sanchez, and Hannah Walker. 2019. "Race, Class and Barriers to Voting in the 21st Century: The Unequal Impact of Voter ID Laws." *American Politics Research*
- 62. Barreto, Matt. 2018. "The cycle of under-mobilization of minority voters: A comment on 'Selective recruitment of voter neglect?" *Journal of Race, Ethnicity, and Politics.* 3(1).
- 61. Ocampo, Angela, Karam Dana and Matt Barreto. 2018. "The American Muslim Voter: Community Belonging and Political Participation." *Social Science Research*. 69(4).
- 60. Barreto, Matt, Lorrie Frasure-Yokley, Edward Vargas, Janelle Wong. 2018. "Best practices in collecting online data with Asian, Black, Latino, and White respondents: evidence from the 2016 Collaborative Multiracial Post-election Survey." *Politics, Groups & Identities.* 6(1).
- 59. Barreto, Matt, Tyler Reny and Bryan Wilcox-Archuleta. 2017. "A debate about survey research methodology and the Latina/o vote: why a bilingual, bicultural, Latino-centered approach matters to accurate data." *Aztlán: A Journal of Chicano Studies*. 42(2).
- 58. Barreto, Matt and Gary Segura. 2017. "Understanding Latino Voting Strength in 2016 and Beyond: Why Culturally Competent Research Matters." *Journal of Cultural Marketing Strategy*. 2:2
- 57. Dana, Karam, Bryan Wilcox-Archuleta and Matt Barreto. 2017. "The Political Incorporation of Muslims in America: The Mobilizing Role of Religiosity in Islam." *Journal of Race, Ethnicity & Politics*.
- 56. Collingwood, Loren, Kassra Oskooii, Sergio Garcia-Rios, and Matt Barreto. 2016. "eiCompare: Comparing Ecological Inference Estimates across EI and EI: RxC." *The R Journal*. 8:2 (Dec).
- 55. Garcia-Rios, Sergio I. and Matt A. Barreto. 2016. "Politicized Immigrant Identity, Spanish-Language Media, and Political Mobilization in 2012" *RSF: The Russell Sage Foundation Journal of the Social Sciences*, 2(3): 78-96.
- 54. Barreto, Matt, Collingwood, Loren, Christopher Parker, and Francisco Pedraza. 2015. "Racial Attitudes and Race of Interviewer Item Non-Response." *Survey Practice*. 8:3.
- 53. Barreto, Matt and Gary Segura 2015. "Obama y la seducción del voto Latino." Foreign Affairs Latinoamérica. 15:2 (Jul).
- 52. Barreto, Matt and Loren Collingwood 2015. "Group-based appeals and the Latino vote in 2012: How immigration became a mobilizing issue." *Electoral Studies*. 37 (Mar).
- 51. Collingwood, Loren, Matt Barreto and Sergio García-Rios. 2014. "Revisiting Latino Voting: Cross-Racial Mobilization in the 2012 Election" *Political Research Quarterly*. 67:4 (Sep).
- 50. Bergman, Elizabeth, Gary Segura and Matt Barreto. 2014. "Immigration Politics and Electoral Consequences:

 Anticipating the Dynamics of Latino Vote in the 2014 Election" *California Journal of Politics and Policy*. (Feb)

- 49. Barreto, Matt and Sergio García-Rios. 2012. "El poder del voto latino en Estados Unidos en 2012" *Foreign Affairs Latinoamérica*. 12:4 (Nov).
- 48. Collingwood, Loren, Matt Barreto and Todd Donovan. 2012. "Early Primaries, Viability and Changing Preferences for Presidential Candidates." *Presidential Studies Quarterly*. 42:1(Mar).
- 47. Barreto, Matt, Betsy Cooper, Ben Gonzalez, Chris Towler, and Christopher Parker. 2012. "The Tea Party in the Age of Obama: Mainstream Conservatism or Out-Group Anxiety?." *Political Power and Social Theory*. 22:1(Jan).
- 46. Dana, Karam, Matt Barreto and Kassra Oskoii. 2011. "Mosques as American Institutions: Mosque Attendance, Religiosity and Integration into the American Political System." *Religions*. 2:2 (Sept).
- 45. Barreto, Matt, Christian Grose and Ana Henderson. 2011. "Redistricting: Coalition Districts and the Voting Rights Act." *Warren Institute on Law and Social Policy*. (May)
- 44. Barreto, Matt and Stephen Nuño. 2011. "The Effectiveness of Co-Ethnic Contact on Latino Political Recruitment." *Political Research Quarterly.* 64 (June). 448-459.
- 43. Garcia-Castañon, Marcela, Allison Rank and Matt Barreto. 2011 "Plugged in or tuned out? Youth, Race, and Internet Usage in the 2008 Election." *Journal of Political Marketing*. 10:2 115-138.
- 42. Barreto, Matt, Victoria DeFrancesco, and Jennifer Merolla. 2011 "Multiple Dimensions of Mobilization: The Impact of Direct Contact and Political Ads on Latino Turnout in the 2000 Presidential Election." *Journal of Political Marketing.* 10:1
- 41. Barreto, Matt, Loren Collingwood, and Sylvia Manzano. 2010. "Measuring Latino Political Influence in National Elections" *Political Research Quarterly*. 63:4 (Dec)
- 40. Barreto, Matt, and Francisco Pedraza. 2009. "The Renewal and Persistence of Group Identification in American Politics." *Electoral Studies*. 28 (Dec) 595-605
- 39. Barreto, Matt and Dino Bozonelos. 2009. "Democrat, Republican, or None of the Above? Religiosity and the Partisan Identification of Muslim Americans" *Politics & Religion* 2 (Aug). 1-31
- 38. Barreto, Matt, Sylvia Manzano, Ricardo Ramírez and Kathy Rim. 2009. "Immigrant Social Movement Participation: Understanding Involvement in the 2006 Immigration Protest Rallies." *Urban Affairs Review*. 44: (5) 736-764
- 37. Grofman, Bernard and Matt Barreto. 2009. "A Reply to Zax's (2002) Critique of Grofman and Migalski (1988): Double Equation Approaches to Ecological Inferences." *Sociological Methods and Research.* 37 (May)
- 36. Barreto, Matt, Stephen Nuño and Gabriel Sanchez. 2009. "The Disproportionate Impact of Voter-ID Requirements on the Electorate New Evidence from Indiana." *PS: Political Science & Politics*. 42 (Jan)
- 35. Barreto, Matt, Luis Fraga, Sylvia Manzano, Valerie Martinez-Ebers, and Gary Segura. 2008. "Should they dance with the one who brung 'em? Latinos and the 2008 Presidential election" *PS: Political Science & Politics*. 41 (Oct).
- 34. Barreto, Matt, Mara Marks and Nathan Woods. 2008. "Are All Precincts Created Equal? The Prevalence of Low-Quality Precincts in Low-Income and Minority Communities." *Political Research Quarterly.* 62
- 33. Barreto, Matt. 2007. "Si Se Puede! Latino Candidates and the Mobilization of Latino Voters." American Political Science Review. 101 (August): 425-441.
- 32. Barreto, Matt and David Leal. 2007. "Latinos, Military Service, and Support for Bush and Kerry in 2004." *American Politics Research.* 35 (March): 224-251.
- 31. Barreto, Matt, Mara Marks and Nathan Woods. 2007. "Homeownership: Southern California's New Political Fault Line?" *Urban Affairs Review.* 42 (January). 315-341.

- 30. Barreto, Matt, Matt Streb, Fernando Guerra, and Mara Marks. 2006. "Do Absentee Voters Differ From Polling Place Voters? New Evidence From California." *Public Opinion Quarterly*. 70 (Summer): 224-34.
- 29. Barreto, Matt, Fernando Guerra, Mara Marks, Stephen Nuño, and Nathan Woods. 2006. "Controversies in Exit Polling: Implementing a racially stratified homogenous precinct approach." *PS: Political Science & Politics*. 39 (July) 477-83.
- 28. Barreto, Matt, Ricardo Ramírez, and Nathan Woods. 2005. "Are Naturalized Voters Driving the California Latino Electorate? Measuring the Impact of IRCA Citizens on Latino Voting." *Social Science Quarterly.* 86 (December): 792-811.
- 27. Barreto, Matt. 2005. "Latino Immigrants at the Polls: Foreign-born Voter Turnout in the 2002 Election." *Political Research Quarterly.* 58 (March): 79-86.
- 26. Barreto, Matt, Mario Villarreal and Nathan Woods. 2005. "Metropolitan Latino Political Behavior: Turnout and Candidate Preference in Los Angeles." *Journal of Urban Affairs*. 27(February): 71-91.
- 25. Leal, David, Matt Barreto, Jongho Lee and Rodolfo de la Garza. 2005. "The Latino Vote in the 2004 Election." *PS: Political Science & Politics*. 38 (January): 41-49.
- 24. Marks, Mara, Matt Barreto and Nathan Woods. 2004. "Harmony and Bliss in LA? Race and Racial Attitudes a Decade After the 1992 Riots." *Urban Affairs Review.* 40 (September): 3-18.
- 23. Barreto, Matt, Gary Segura and Nathan Woods. 2004. "The Effects of Overlapping Majority-Minority Districts on Latino Turnout." *American Political Science Review.* 98 (February): 65-75.
- 22. Barreto, Matt and Ricardo Ramírez. 2004. "Minority Participation and the California Recall: Latino, Black, and Asian Voting Trends 1990 2003." *PS: Political Science & Politics*. 37 (January): 11-14.
- 21. Barreto, Matt and José Muñoz. 2003. "Reexamining the 'politics of in-between': political participation among Mexican immigrants in the United States." *Hispanic Journal of Behavioral Sciences*. 25 (November): 427-447.
- 20. Barreto, Matt. 2003. "National Origin (Mis)Identification Among Latinos in the 2000 Census: The Growth of the "Other Hispanic or Latino" Category." *Harvard Journal of Hispanic Policy*. 15 (June): 39-63.

Edited Volume Book Chapters

- 19. Barreto, Matt and Gary Segura. 2020. "Latino Reaction and Resistance to Trump: Lessons learned from Pete Wilson and 1994." In Raul Hinojosa and Edward Telles (eds.) <u>Equitable Globalization: Expanding Bridges, Overcoming Walls</u>. Oakland: University of California Press.
- 18. Barreto, Matt, Albert Morales and Gary Segura. 2019. "The Brown Tide and the Blue Wave in 2018" In Larry Sabato, Kyle Kondik, Geoffrey Skelley (eds.) The Blue Wave. New York: Rowman & Littlefield.
- 17. Gutierrez, Angela, Angela Ocampo and Matt Barreto. 2018. "Obama's Latino Legacy: From Unknown to Never Forgotten" In Andrew Rudalevige and Bert Rockman (eds.) The Obama Legacy. Lawrence, KS: University of Kansas Press.
- 16. Barreto, Matt, Thomas Schaller and Gary Segura. 2017. "Latinos and the 2016 Election: How Trump Lost Latinos on Day 1" In Larry Sabato, Kyle Kondik, Geoffrey Skelley (eds.) <u>Trumped: The 2016 Election that Broke All the Rules</u>. New York: Rowman & Littlefield.
- 15. Walker, Hannah, Gabriel Sanchez, Stephen Nuño, Matt Barreto 2017. "Race and the Right to Vote: The Modern Barrier of Voter ID Laws" In Todd Donovan (ed.) Election Rules and Reforms. New York: Rowman & Littlefield.
- 14. Barreto, Matt and Christopher Parker. 2015. "Public Opinion and Reactionary Movements: From the Klan to the Tea Party" In Adam Berinsky (ed.) New Directions in Public Opinion. 2nd edition. New York: Routledge Press.
- 13. Barreto, Matt and Gabriel Sanchez. 2014. "A 'Southern Exception' in Black-Latino Attitudes?." In Anthony Affigne, Evelyn Hu-Dehart, Marion Orr (eds.) <u>Latino Politics en Ciencia Política</u>. New York: New York University Press.

- 12. Barreto, Matt, Ben Gonzalez, and Gabriel Sanchez. 2014. "Rainbow Coalition in the Golden State? Exposing Myths,
 Uncovering New Realities in Latino Attitudes Towards Blacks." In Josh Kun and Laura Pulido (eds.) <u>Black and Brown in Los Angeles: Beyond Conflict and Coalition</u>. Berkeley, CA: University of California Press.
- 11. Barreto, Matt, Loren Collingwood, Ben Gonzalez, and Christopher Parker. 2011. "Tea Party Politics in a Blue State: Dino Rossi and the 2010 Washington Senate Election" In William Miller and Jeremy Walling (eds.) <u>Stuck in the Middle to Lose: Tea Party Effects on 2010 U.S. Senate Elections</u>. Rowman & Littlefield Publishing Group.
- 10. Jason Morin, Gabriel Sanchez and Matt Barreto. 2011. "Perceptions of Competition Between Latinos and Blacks: The Development of a Relative Measure of Inter-Group Competition." In Edward Telles, Gaspar Rivera-Salgado and Mark Sawyer (eds.) <u>Just Neighbors? Research on African American and Latino Relations in the US</u>. New York: Russell Sage Foundation.
- 9. Grofman, Bernard, Frank Wayman and Matt Barreto. 2009. "Rethinking partisanship: Some thoughts on a unified theory." In John Bartle and Paolo Bellucci (eds.) <u>Political Parties and Partisanship: Social identity and individual attitudes</u>. New York: Routledge Press.
- 8. Barreto, Matt, Ricardo Ramírez, Luis Fraga and Fernando Guerra. 2009. "Why California Matters: How California Latinos Influence the Presidential Election." In Rodolfo de la Garza, Louis DeSipio and David Leal (eds.) <u>Beyond the Barrio: Latinos in the 2004 Elections</u>. South Bend, ID: University of Notre Dame Press.
- 7. Francisco Pedraza and Matt Barreto. 2008. "Exit Polls and Ethnic Diversity: How to Improve Estimates and Reduce Bias Among Minority Voters." In Wendy Alvey and Fritz Scheuren (eds.) <u>Elections and Exit Polling</u>. Hoboken, NJ: Wiley and Sons.
- 6. Adrian Pantoja, Matt Barreto and Richard Anderson. 2008. "Politics *y la Iglesia*: Attitudes Toward the Role of Religion in Politics Among Latino Catholics" In Michael Genovese, Kristin Hayer and Mark J. Rozell (eds.) <u>Catholics and Politics</u>. Washington, D.C: Georgetown University Press..
- 5. Barreto, Matt. 2007. "The Role of Latino Candidates in Mobilizing Latino Voters: Revisiting Latino Vote Choice."
 In Rodolfo Espino, David Leal and Kenneth Meier (eds.) <u>Latino Politics: Identity, Mobilization, and Representation</u>. Charlottesville: University of Virginia Press.
- 4. Abosch, Yishaiya, Matt Barreto and Nathan Woods. 2007. "An Assessment of Racially Polarized Voting For and Against Latinos Candidates in California." In Ana Henderson (ed.) <u>Voting Rights Act Reauthorization of 2006: Perspectives on Democracy</u>, Participation, and Power:. Berkeley, CA: UC Berkeley Public Policy Press.
- 3. Barreto, Matt and Ricardo Ramírez. 2005. "The Race Card and California Politics: Minority Voters and Racial Cues in the 2003 Recall Election." In Shaun Bowler and Bruce Cain (eds.) Clicker Politics: Essays on the California Recall. Englewood-Cliffs: Prentice-Hall.
- Barreto, Matt and Nathan Woods. 2005. "The Anti-Latino Political Context and its Impact on GOP Detachment and Increasing Latino Voter Turnout in Los Angeles County." In Gary Segura and Shawn Bowler (eds.) <u>Diversity in Democracy:</u> <u>Minority Representation in the United States</u>. Charlottesville: University of Virginia Press.
- 1. Pachon, Harry, Matt Barreto and Frances Marquez. 2004. "Latino Politics Comes of Age in the Golden State." In Rodolfo de la Garza and Louis DeSipio (eds.) Muted Voices: Latino Politics in the 2000 Election. New York: Rowman & Littlefield

RESEARCH AWARDS AND FELLOWSHIPS

June 2020	WK Kellogg Foundation UCLA Latino Policy & Politics Initiative [With Sonja Diaz]	\$2,500,000 – 24 months
June 2020	Casey Family Foundation UCLA Latino Policy & Politics Initiative [With Sonja Diaz]	\$900,000 – 18 months
Aug 2018	Provost Initiative for Voting Rights Research UCLA Latino Policy & Politics Initiative [With Chad Dunn]	\$90,000 – 24 months
April 2018	Democracy Fund & Wellspring Philanthropic UCLA Latino Policy & Politics Initiative [With Sonja Diaz]	\$200,000 – 18 months
March 2018	AltaMed California UCLA Latino Policy & Politics Initiative [With Sonja Diaz]	\$250,000 – 12 months
Dec 2017	California Community Foundation UCLA Latino Policy & Politics Initiative [With Sonja Diaz]	\$100,000 – 12 months
July 2013	Ford Foundation UW Center for Democracy and Voting Rights	\$200,000 – 12 months
April 2012	American Values Institute [With Ben Gonzalez] Racial Narratives and Public Response to Racialized Moments	\$40,000 – 3 months
Jan 2012	American Civil Liberties Union Foundation [With Gabriel Sanchez] Voter Identification Laws in Wisconsin	\$60,000 – 6 months
June 2011	State of California Citizens Redistricting Commission An Analysis of Racial Bloc Voting in California Elections	\$60,000 – 3 months
Apr 2011	Social Science Research Council (SSRC) [With Karam Dana] Muslim and American? A national conference on the political and social incorporation of American Muslims	\$50,000 – 18 months
Jan 2011	impreMedia [With Gary Segura] Latino public opinion tracking poll of voter attitudes in 2011	\$30,000 – 6 months
Oct 2010	National Council of La Raza (NCLR) [With Gary Segura] Measuring Latino Influence in the 2010 Elections	\$128,000 – 6 months
Oct 2010	We Are America Alliance (WAAA) [With Gary Segura] Latino and Asian American Immigrant Community Voter Study	\$79,000 – 3 months
May 2010	National Council of La Raza (NCLR) [With Gary Segura] A Study of Latino Views Towards Arizona SB1070	\$25,000 – 3 months
Apr 2010	Social Science Research Council (SSRC) [With Karam Dana] Muslim and American? The influence of religiosity in Muslim political incorporation	\$50,000 – 18 months on
Oct 2009	American Association of Retired Persons (AARP) [With Gary Segura] Health care reform and Latino public opinion	\$25,000 – 3 months
Nov 2008	impreMedia & National Association of Latino Elected Officials (NALEO) [With Gary Segura] 2008 National Latino Post-Election Survey, Presidential Election	\$46,000 – 3 months on

RESEARCH GRANTS AND FELLOWSHIPS CONTINUED...

July 2008	National Association of Latino Elected Officials (NALEO) [With Gary Segura] Latino voter outreach survey – an evaluation of Obama and McCain	\$72,000 – 3 months
June 2008	The Pew Charitable Trusts, Make Voting Work Project [with Karin MacDonald and Bonnie Glaser] Evaluating Online Voter Registration (OVR) Systems in Arizona and Washington	\$220,000 – 10 months
April 2008	National Association of Latino Elected Officials (NALEO) & National Council of La Raza (NCLR), 2008 Latino voter messaging survey	\$95,000 – 6 months
Dec. 2007	Research Royalty Fund, University of Washington 2008 Latino national post-election survey	\$39,000 – 12 months
Oct. 2007	Brenan Center for Justice, New York University [with Stephen Nuño and Gabriel Sanchez] Indiana Voter Identification Study	\$40,000 – 6 months
June 2007	National Science Foundation, Political Science Division [with Gary Segura] American National Election Study – Spanish translation and Latino oversample	\$750,000 – 24 months
Oct. 2006	University of Washington, Vice Provost for Undergraduate Education Absentee voter study during the November 2006 election in King County, WA	\$12,000 – 6 months
Mar. 2006	Latino Policy Coalition Public Opinion Research Grant [with Gary Segura] Awarded to the Washington Institute for the Study of Ethnicity and Race	\$40,000 – 18 months
2005 – 2006	University of Washington, Institute for Ethnic Studies, Research Grant	\$8,000 – 12 months
Mar. 2005	Thomas and Dorothy Leavey Foundation Grant [with Fernando Guerra] Conduct Exit Poll during Los Angeles Mayoral Election, Mar. 8 & May 17, 2005 Awarded to the Center for the Study of Los Angeles	\$30,000 – 6 months
2004 - 2005	Ford Foundation Dissertation Fellowship for Minorities	\$21,000 – 12 months
2004 - 2005	University of California President's Dissertation Fellowship	\$14,700 – 9 months
2004 - 2005	University of California Mexico-US (UC MEXUS) Dissertation Grant	\$12,000 – 9 months
Apr - 2004	UC Regents pre-dissertation fellowship, University of California, Irvine,	\$4,700 – 3 months
2003 – 2004	Thomas and Dorothy Leavey Foundation Grant [with Fernando Guerra] Awarded to the Center for the Study of Los Angeles	\$20,000 – 12 months
2002 – 2003	Ford Foundation Grant on Institutional Inequality [with Harry Pachon] Conducted longitudinal study of Prop 209 on Latino and Black college admittance Awarded to Tomás Rivera Policy Institute	\$150,000 – 12 months
2002 – 2003	Haynes Foundation Grant on Economic Development [with Louis Tornatzky] Knowledge Economy in the Inland Empire region of Southern California Awarded to Tomás Rivera Policy Institute	\$150,000 – 18 months
2001 – 2002	William F Podlich Graduate Fellowship, Center for the Study of Democracy, University of California, Irvine	\$24,000 – 9 months

RESEARCH UNDER REVIEW/WORKING PAPERS:

- Barreto, Matt, and Christopher Parker. <u>The Great White Hope: Donald Trump, Race, and the Crisis of American Politics.</u> Under Contract, University of Chicago Press, *expected 2020*
- Barreto, Matt and Christopher Parker. "The Great White Hope: Existential Threat and Demographic Anxiety in the Age of Trump." Revise and Resubmit.
- Barreto, Matt, Natalie Masuoka, Gabe Sanchez and Stephen El-Khatib. "Religiosity, Discrimination and Group Identity Among Muslim Americans" Revise and Resubmit
- Barreto, Matt, Gabe Sanchez and Barbara Gomez. "Latinos, Blacks, and Black Latinos: Competition, Cooperation, or Indifference?" Revise and Resubmit
- Walker, Hannah, Matt Barreto, Stephen Nuño, and Gabriel Sanchez. "A comprehensive review of access to valid photo ID and the right to vote in America" [Under review]
- Gutierrez, Angela, Angela Ocampo, Matt Barreto and Gary Segura. "From Proposition 187 to Donald Trump: New Evidence that Anti-Immigrant Threat Mobilizes Latino Voters." [Under Review]
- Collins, Jonathan, Matt Barreto, Gregory Leslie and Tye Rush. "Racial Efficacy and Voter Enthusiasm Among African Americans Post-Obama" [Under Review]
- Oskooii, Kassra, Matt Barreto, and Karam Dana. "No Sharia, No Mosque: Orientalist Notions of Islam and Intolerance Toward Muslims in the United States" [Under Review]
- Barreto, Matt, David Redlawsk and Caroline Tolbert. "Framing Barack Obama: Muslim, Christian or Black?" [Working paper]

EXPERT REPORTS:

- Galveston County, Texas 2022-23, county redistricting, Petteway et al. v. Galveston County, TX.
- Benton, Chelan, Yakima counties signature rejection, 2022-23, Reyes et al. v. Chilton et al.
- San Juan County, New Mexico 2022-23, county redistricting, Navajo Nation v. San Juan County, NM
- Texas Statewide redistricting, 2022, LULAC v. Abbott (on behalf of Mexican American Legislative Caucus)
- Franklin County, WA, 2021-22, county redistricting, rebuttal expert for Plaintiffs, Portugal et al. vs. Franklin County
- Texas Statewide redistricting, 2021-22, *Brooks v. Abbott* Senate District 10 (Tarrant County)
- Baltimore County Council, 2021-22, NAACP v. Baltimore County, (on behalf of NAACP and ACLU-MD)
- Maryland Office of Attorney General, 2021-22, racially polarized voting analysis as part of statewide redistricting
- Pennsylvania House Democrats, 2021-22, racially polarized voting analysis as part of statewide redistricting
- Washington State Senate Democrats, 2021-22, racially polarized voting analysis as part of statewide redistricting
- City of San Jose, 2021, racially polarized voting analysis as part of city redistricting
- Santa Clara County, 2021, racially polarized voting analysis as part of county redistricting
- Pennsylvania, 2020, Boockvar v. Trump, Expert for Intervenors, (Perkins Coie) related to voter intimidation
- Missouri, 2020, Missouri NAACP vs. State of Missouri, Expert for plaintiffs related to vote by mail
- Georgia, 2020, Black Voters Matter vs. Raffesnsperger, Expert for plaintiffs related to vote by mail
- New York, 2019, Expert for NYAG New York v. U.S. Immigration and Customs Enforcement 1:19-cv-08876
- North Carolina, 2019, Expert for Plaintiffs in North Carolina voter ID lawsuit, NAACP v. Cooper
- East Ramapo CSD, 2019, Expert for Plaintiffs in Section 2 VRA lawsuit, assessed polarized voting
- New York, 2018, Expert for Plaintiffs in Census Citizenship Lawsuit, New York v. U.S. Dept of Commerce (also an expert related cases: *California v. Ross* and *Kravitz v. Dept of Commerce*)
- Dallas County, TX, 2017, Expert for Defense in Section 2 VRA lawsuit, Harding v. Dallas County
- Kansas, 2016, Expert for Plaintiffs in Kansas voter registration lawsuit, Fish v. Kobach 2:16-cv-02105-JAR
- North Dakota, 2015, Expert for Plaintiffs in North Dakota voter ID lawsuit, Brakebill v. Jaeger 1:16-cv-00008-CSM
- Alabama, 2015, Expert for Plaintiffs in Alabama voter ID lawsuit, Birmingham Ministries v. State of Alabama 2:15-cv-02193-LSC
- Texas, 2014, Testifying Expert for Plaintiffs in Texas voter ID lawsuit, Veasey v. Perry 2:13-cv-00193
- Galveston County, TX Redistricting, 2013, Expert report for Dunn & Brazil, LLC, Demographic analysis, vote dilution analysis, and racially polarized voting analysis for Section 2 lawsuit Galveston County JP/Constable districting
- Pasadena, TX Redistricting, 2013, Expert report for Dunn & Brazil, LLC, Demographic analysis, voter registration analysis, and racially polarized voting analysis for Section 2 lawsuit within Pasadena School District
- Harris County, TX Redistricting, 2011, Testifying Expert for Dunn & Brazil, LLC, Demographic analysis, voter registration analysis, and racially polarized voting analysis for Section 2 lawsuit within Harris County
- Pennsylvania, 2012, Testifying Expert for ACLU Foundation of Pennsylvania in voter ID lawsuit, Applewhite v. Commonwealth of Pennsylvania No. 330 MD 2012
- Milwaukee County, WI, 2012, Testifying Expert for ACLU Foundation of Wisconsin in voter ID lawsuit, Frank v. Walker 2:11-cv-01128(LA)

- Orange County, FL, 2012, Consulting Expert for Latino Justice/PRLDEF, Racially polarized voting analysis in Orange County, Florida
- Anaheim, CA, 2012, Consulting Expert for Goldstein, Demchak & Baller Legal, Racially polarized voting analysis for CVRA redistricting case Anaheim, CA
- Los Angeles County, CA, 2011, Consulting Expert for Goldstein, Demchak & Baller Legal, Racially polarized voting
 analysis for three redistricting cases in L.A.: Cerritos Community College Board; ABC Unified Schools; City of West Covina
- Harris County, TX Redistricting, 2011, Consulting Expert for Dunn & Brazil, LLC, Demographic analysis, voter registration analysis, for Section 5 objection within Harris County
- Monterey County, CA Redistricting, 2011, Consulting Expert for City of Salinas, Demographic analysis, creation of alternative maps, and racially polarized Voting analysis within Monterey County
- Los Angeles County Redistricting Commission, 2011, Consulting Expert for Supervisor Gloria Molina, Racially Polarized voting analysis within L.A. County
- State of California, Citizens Redistricting Commission, 2011, Consulting Expert, Racially Polarized Voting analysis throughout state of California
- Asian Pacific American Legal Center, 2011, Racially Polarized Voting analysis of Asian American candidates in Los Angeles for APALC redistricting brief
- Lawyers' Committee for Civil Rights and Arnold & Porter, LLP, 2010-12, Racially Polarized Voting analysis of Latino and Asian candidates in San Mateo County, concerning San Mateo County Board of Supervisors
- ACLU of Washington, 2010-11, preliminary analysis of Latino population patterns in Yakima, Washington, to assess ability to draw majority Latino council districts
- State of Washington, 2010-11, provided expert analysis and research for *State of Washington v. MacLean* in case regarding election misconduct and voting patterns
- Los Angeles County Chicano Employees Association, 2008-10, Racially Polarized Voting analysis of Latino candidates in L.A. County for VRA case, concerning L.A. County Board of Supervisors redistricting (6 reports issued 08-10)
- Brennan Center for Justice and Fried, Frank, Harris, Shriver & Jacobson LLP, 2009-10 Amicus Brief submitted to Indiana Supreme Court, League of Women Voters v. Rokita, regarding access to voter identification among minority and lower resource citizens
- State of New Mexico, consulting expert for state in AAPD v. New Mexico, 2008,
- District of Columbia Public Schools (DCPS), statistical consultant for survey methodology of opinion survey of parents in DCPS district (for pending suit), 2008,
- Brennan Center for Justice, 2007-08, Amicus Brief submitted to U.S. Supreme Court, and cited in Supreme Court decision,
 Crawford v. Marion County, regarding access to voter identification among minority and lower-resource citizens
- Los Angeles County Chicano Employees Association, 2002-07, Racially Polarized Voting analysis of Latino candidates in L.A. County for VRA case, concerning L.A. County Board of Supervisors redistricting (12 + reports issued during 5 years)
- Monterrey County School Board, 2007, demographic and population analysis for VRA case
- Sweetwater Union School District, 2007-08, Racially Polarized Voting analysis, and demographic and population analysis for VRA case
- Mexican American Legal Defense Fund, 2007-08, Racially Polarized Voting analysis for Latino candidates, for City of Whittier city council races, for VRA case
- ACLU of Washington, 2008, preliminary analysis of voting patterns in Eastern Washington, related to electability of Latino candidates
- Nielsen Media Research, 2005-08, with Willie C. Velasquez Institute, assessed the methodology of Latino household recruitment in Nielsen sample

M.A. BARRETO / UCLA / CURRICULUM VITAE / MAR 2023			
TEACHING EXPERIENCE:	UCLA & UW Minority Political Behavior (Grad Seminar) Politics of Immigration in the U.S. (Grad Seminar) Introduction to Empirical/Regression Analysis (Grad Seminar) Advanced Empirical/Regression Analysis (Grad Seminar) Qualitative Research Methods (Grad Seminar) Political Participation & Elections (Grad Seminar) The Voting Rights Act (Law School seminar) Research methodology II (Law School Ph.D. program seminar) U.S. Latino Politics Racial and Ethnic Politics in the U.S. Politics of Immigration in the U.S. Introduction to American Government Public Opinion Research Campaigns and Elections in the U.S. Presidential Primary Elections Teaching Assistant University of California, Irvine Intro to American Politics (K. Tate) Intro to Minority Politics (L. DeSipio) Recognized as Outstanding Teaching Assistant, Winter 2002 Statistics and Research Methods (B. Grofman) Recognized as Outstanding Teaching Assistant, Winter 2003	<u>2005 – Present</u>	
BOARD & RESEARCH APPOINTMENTS	Founding Partner Barreto Segura Partners (BSP) Research, LLC	<u> 2021 - Present</u>	
	Founding Partner Latino Decisions	2007 - 2020	
	Board of Advisors American National Election Study, University of Michigan	<u>2010 – 2017</u>	
	Advisory Board States of Change: Demographics & Democracy Project CAP, AEI, Brookings Collaborative Project	<u>2014 – Present</u>	
	Research Advisor American Values Institute / Perception Institute	<u>2009 – 2014</u>	
	Expert Consultant State of California, Citizens Redistricting Committee	<u>2011 – 2012</u>	
	Senior Scholar & Advisory Council Latino Policy Coalition, San Francisco, CA	<u>2006 – 2008</u>	
	Board of Directors CASA Latina, Seattle, WA	2006 – 2009	

Tomás Rivera Policy Institute, University of Southern California

Faculty Research Scholar

1999 - 2009

PHD STUDENTS

UCLA & UW

Committee Chair or Co-Chair

- Francisco I. Pedraza University of California, Riverside (UW Ph.D. 2009)
- Loren Collingwood University of California, Riverside (UW Ph.D. 2012)
- Betsy Cooper Public Religion Research Institute, Washington DC (UW Ph.D. 2014)
- Sergio I. Garcia-Rios Cornell University (UW Ph.D. 2015)
- Hannah Walker Rutgers University (UW Ph.D. 2016)
- Kassra Oskooii University of Delaware (UW Ph.D. 2016)
- Angela Ocampo Arizona State University (UCLA Ph.D. 2018)
- Ayobami Laniyonu University of Toronto (UCLA Ph.D. 2018)
- Bryan Wilcox-Archuleta Facebook Analytics (UCLA 2019)
- Tyler Reny Claremont Graduate University (UCLA 2020)
- Adria Tinin Environmental Policy Analyst (UCLA Ph.D. 2020)
- Angie Gutierrez University of Texas (UCLA Ph.D. 2021)
- Vivien Leung Bucknell University (UCLA Ph.D. 2021)
- Marcel Roman University of Texas (UCLA Ph.D. 2021)
- Shakari Byerly-Nelson *in progress* (UCLA)

Committee Member

- Jessica Stewart Emory University (UCLA Ph.D. 2018)
- Jonathan Collins Brown University (UCLA Ph.D., 2017)
- Lisa Sanchez University of Arizona (UNM Ph.D., 2016)
- Nazita Lajevardi Michigan State University (UC San Diego Ph.D., 2016)
- Kiku Huckle Pace University (UW Ph.D. 2016)
- Patrick Rock (Social Psychology) (UCLA Ph.D. 2016)
- Raynee Gutting Loyola Marymount University (Stony Brook Ph.D. 2015)
- Christopher Towler Sacramento State University (UW Ph.D. 2014)
- Benjamin F. Gonzalez San Diego State University (UW Ph.D. 2014)
- Marcela Garcia-Castañon San Francisco State University (UW Ph.D. 2013)
- Justin Reedy (Communications) University of Oklahoma (UW Ph.D. 2012)
- Dino Bozonelos Cal State San Marcos (UC Riverside Ph.D. 2012)
- Brandon Bosch University of Nebraska (UW Ph.D. 2012)
- Karam Dana (Middle East Studies) UW Bothell (UW Ph.D. 2010)
- Joy Wilke *in progress* (UCLA ABD)
- Erik Hanson in progress (UCLA)
- Christine Slaughter Princeton (UCLA Ph.D. 2021)
- Lauren Goldstein (Social Psychology) in progress (UCLA)
- Barbara Gomez-Aguinaga University of Nebraska (UNM Ph.D. 2020)
- Bang Quan Zheng Florida International University (UCLA Ph.D. 2020)

Exhibit 2

Kassra A.R. Oskooii

Contact Information

University of Delaware

Political Science & International Relations

403 Smith Hall, 18 Amstel Ave

Newark, DE 19716

(302) 831-1928

(302) 831-4452

☑ oskooiik@udel.edu

□ www.kassraoskooii.com

Academic Appointments **University of Delaware**

Political Science & International Relations

Associate Professor 2021-Present Assistant Professor 2016-2021

Provost Teaching Fellow 2022-Present

Affiliated Faculty:

Center for Political Communication (CPC) Center for the Study of Diversity (CSD)

Race, Justice, Policy Research Initiative (RJPRI)

Education

University of Washington

Ph.D., 2016

Department of Political Science

General Fields: American Politics & Political Methodology

Specialized Field: Minority and Race Politics

University of Washington

M.A., 2013

Department of Political Science

Center for Statistics & the Social Sciences (CSSS) Political Methodology Field Certificate (2013)

University of Washington

B.A., 2008

Major: Political Science

Minors: Human Rights and Law, Societies, & Justice

Peer-Reviewed Journal Publications "The Participatory Implications of Racialized Policy Feedback." **Perspectives on Politics**. w/ Garcia-Rios, S., Lajevardi, N. and Walker, H. (FirstView)

"Undermining Sanctuary? When Local and National Partisan Cues Diverge." 2023. *Urban Affairs Review*, 59(1): 133-169. w/ Collingwood, L. & Martinez, G.

"Fight Not Flight: The Effects of Explicit Racism on Minority Political Engagement." 2022. *Electoral Studies*, 80: 102515. w/Besco, R., Garcia-Rios, S., Lagodny, J., Lajevardi, N., Tolley, E.

- "Hate, Amplified? Social Media News Consumption and Anti-Muslim Policy Support." 2022. *Journal of Public Policy*, 42: 656-683. w/Lajevardi, N. and Walker, H. (FirstView)
- "Estimating Candidate Support in Voting Rights Act Cases: Comparing Iterative EI and EI-RxC Methods." 2022. **Sociological Methods and Research**, 51(1): 271-304. w/ Barreto, M., Collingwood & Garcia-Rios, S.
- "Beyond Generalized Ethnocentrism: Islam-Specific Beliefs and Prejudice toward Muslim Americans." 2021. *Politics, Groups, and Identities*, 9(3): 538-565. w/ Dana, K. & Barreto, M.
- "Opinion Shift and Stability: The Information Environment and Long-Lasting Opposition to Trump's Muslim Ban." 2021. Political Behavior, 43: 301–337. w/Lajevardi, N. & Collingwood, L. Covered in: The Washington Post (Monkey Cage)
- "The Role of Identity Prioritization: Why Some Latinx Support Restrictionist Immigration Policies and Candidates." 2020. *Public Opinion Quarterly*, 84: 860–891. w/ Hickel, F., Alamillo, R. & Collingwood, L. (FirstView)
- "Perceived Discrimination and Political Behavior." 2020. **British Journal of Political Science**, 50(3): 867-892.
- "The Paradox Between Integration and Perceived Discrimination Among American Muslims." 2020. *Political Psychology*, 41(3): 587-606. w/Lajevardi, N., Walker, H. & Westfall, A.
 - Winner of the 2019 American Political Science Association Race, Ethnicity, and Politics Section Best Paper Award.
- "Veiled Politics: Experiences with Discrimination among Muslim Americans." 2019. *Politics and Religion*, 12(2): 629-677. w/ Dana, K., Lajevardi, N., & Walker, H.
- "Partisan Attitudes toward Sanctuary Cities: The Asymmetrical Effects of Political Knowledge." 2018. *Politics and Policy*, 46 (6): 951-984. w/ Dreier, S. & Collingwood, L.
- "A Change of Heart? Why Individual-Level Public Opinion Shifted against Trump's Muslim Ban." 2018. *Political Behavior*, 40: 1035-1072. w/Collingwood, L. & Lajevardi, N.
 - Covered in: The Washington Post (Monkey Cage), Vox, ThinkProgress, NPR, Al Jazeera, Middle East Eye, Psychology Today, & Social Psych Online

- "Old-Fashioned Racism, Contemporary Islamophobia, and the Political Isolation of Muslim Americans in the Age of Trump." 2018. **Journal of Race, Ethnicity, and Politics**, 3(1): 112-152. w/ Lajevardi, N.
- "The Politics of Choice Reconsidered: Partisanship, Ideology, and Minority Politics in Washington's Charter School Initiative." 2018. **State Politics and Policy Quarterly**, 18(1): 61-92. w/ Collingwood, L. & Jochim, A.
- "Muslims in Great Britain: The Impact of Mosque Attendance on Political Behaviour and Civic Engagement." 2018. **Journal of Ethnic and Migration Studies**, 44(9): 1479-1505. w/ Dana, K.
- "eiCompare: Comparing Ecological Inference Estimates across EI and EI: RxC." 2016. R Journal, 8(2): 92-101. w/ Collingwood, L., Barreto, M. & Garcia-Rios, S.
- "How Discrimination Impacts Sociopolitical Behavior: A Multidimensional Perspective." 2016. *Political Psychology*, 37(5): 613-640.
- "Mosques as American Institutions: Mosque Attendance, Religiosity and Integration into the Political System among American Muslims." 2011. **Religions**, 2(4): 504-524. w/ Dana, K. & Barreto, M.

Book Chapters Encyclopedic Entries

- "Discrimination." In **Edward Elgar Encyclopedia of Political Sociology** edited by Maria Grasso and Marco Giugni. (Forthcoming)
- "Race and Racism in U.S. Campaigns." 2020. In *Oxford Handbook on Electoral Persuasion* edited by Liz Suhay, Bernie Grofman, and Alex Trechsel, 15:278–295. w/ Christopher Parker, Christopher Towler, and Loren Collingwood.

Book Reviews

"Understanding Muslim Political Life in America: Contested Citizenship in the Twenty-First Century." Edited by Brian R. Calfano and Nazita Lajevardi. Philadelphia: Temple University Press, 2019. 248p. **Perspectives on Politics**.

Public Writing

- "Biden reverses Trump's 'Muslim Ban.' Americans support the decision." *The Washington Post* (Monkey Cage) (27 January, 2021). w/Lajevardi, N. and Collingwood, L.
- "Targeted: Veiled Women Experience Significantly More Discrimination in the U.S." *Religion in Public* (21 January, 2020). w/ Dana, K., Lajevardi, N., and Walker, H.
- "Here's what the Democrats need to do to get the DREAM Act through Congress." *LSE American Politics and Policy Blog* (29 January, 2018). Also covered by Newsweek U.S. Edition. w/ Walker, H. and Garcia-Rios, S.

- "Why Individual-Level Opinion Rapidly Shifted Against Trump's 'Muslim Ban' Executive Order." *Religion in Public* (17 January, 2018). w/ Collingwood, L. and Lajevardi, N.
- "Allies in name only? Latino-only leadership on DACA may trigger implicit racial biases among White liberals." *LSE American Politics and Policy Blog* (28 September, 2017). w/ Garcia-Rios, S. and Walker, H.
- "Protests against Trump's immigration executive order may have helped shift public opinion against it" **LSE American Politics and Policy Blog** (12 February, 2017). w/ Collingwood, L. and Lajevardi, N.

Select Works In Progress

- "Social Mobility Through Immigrant Resentment: Explaining Latinx Support for Restrictive Immigration Policies and Anti-Immigrant Candidates." w/ Hickel, F. and Collingwood, L. (Invited for R&R)
- "The Influence of American Identity on Anti-Muslim Policy Preferences Across Partisans." w/ Lajevardi, N. (Invited for R&R)
- "Distinct Threats and Differential Support for Public Policies That Harm Muslims." w/ Lajevardi, L. and Salim, M. (In Progress)
- "Neighboring Identities: Psychological and Political Reactions to Xenophobic Campaign Attacks." w/ Basco, R., Fisher, S., Garcia-Rios, S., Lagodny, J., Lajevardi, N., Tolley, E. (In Progress)
- "Partisan Winners and Losers: Testing Alternative Frames of Congressional Election Results Among White and Latino Voters." w/ Valenzuela, A. and Collingwood, L. (In Progress)
- "Polarizing Cues Revisited: The Role of Partisan Benchmarking." w/ Kipp, S., Medenica, V., and Walker, H. (In Progress)
- "Voting for Violence? Tracing Ethno-Racial and Partisan Differences in Support for Anti-Democratic Violence Before and After the 2020 Presidential Election." w/ Valenzuela, A. and Collingwood, L. (In Progress)
- "White Candidates and Latino Voters: The Significance of Symbolic vs Substantive Ethnic Cues." w/ Collingwood, L. and Alamillo, R. (In Progress)

Grants,	UD Provost Teaching Fellow	(2022-)
Fellowships,	APSA Race, Ethnicity, and Politics Best Paper Award	(2019)
& Awards	w/ Nazita Lajevardi, Hannah Walker and Aubrey Westfall	
	AAPOR Student-Faculty Diversity Pipeline Award	(2019)
	CTAL Instructional Improvement Grant: Engaging Diversity	
	in Political Science w/ Kara Ellerby (\$11,000)	(2018)
	POSCIR Seed Research Grant (\$1,500)	(2018)
	DEL General University Research Grant (\$7,500)	(2017)
	UW Political Science Research Fellowship (est. \$13,000)	(2016)
	Dissertation Improvement Research Grant, UCLA (\$3000)	(2015)

Dean Recognition for Exceptional Pedagogical Contribution, UW	(2014)
Best Graduate Paper in PoliSci (w/Hannah Walker), UW	(2014)
UW Center for Democracy & VRA Research Fellowship (\$5,000)	(2014)
UW Center for Democracy & VRA Research Fellowship (\$5,000)	(2013)
Center for Statistics and the Social Sciences Grant (\$1,000)	(2013)
UW WISER Research Grant (\$2500)	(2011-14)
UW WISER Survey Research Fellowship (\$20,000)	(2011-14)
Grad. Opportunities & Minority Achievement Fellowship (\$4,000)	(2010-11)
Donald R. Matthews Graduate Fellowship (\$40,000)	(2010-11)
Jody Deering Nyguist Award for Excellence in Public Speaking	(2008)

Research	Race, Justice, Policy Research Initiative, UD	(2017 -)
Center	Center for Political Communication, UD	(2016 -)
Affiliations	Center for the Study of Diversity, UD	(2016 -)
	UW Center for Democracy and Voting Rights Research	(2013-14)
	Washington Institute for the Study of Race & Ethnicity (WISER)	(2010-16)
	Center for Social Science and Statistics (CSSS)	(2010-16)
	Washington Survey Research Center (WASRC)	(2010-15)

Teaching Experience

University of Delaware (2016 -)

POSC 150: Intro to American Politics (x10)

POSC 230: Intro to Politics and Social Justice (x2)

POSC 413: Minority Politics and Representation (x4)

POSC 807: American Political Behavior (Graduate Seminar) (x1)

POSC 867: Race, Ethnicity, and Politics (Graduate Seminar) (x2)

University of Washington (2011-2016)

POLS 202: Intro to American Politics (x2)

POLS 357: Minority Representation and the Voting Rights Act (x1)

POLS 205: Political Science as a Social Science (TA)

POLS 317: US Race and Ethnic Politics (TA)

POLS 353: US Congress (TA)

POLS 503: Advanced Research Design and Analysis (TA) LAW E 558: Voting Rights Research and the Law (TA)

Talks/Panels

External Invited "Diversity and the State of Democratic Citizenship." Featured invited roundtable sponsored by the Center for the Study of Democratic Citizenship. April 23, 2021.

> "Shocks to the System: Capturing Opinion Shift and Stability Toward Trump's Muslim Ban." Keynote Speaker at the Democracy and Diversity Triannual Conference at the Center for the Study of Democratic Citizenship in Montreal, Canada. April 24-25, 2020. [Cancelled Due to COVID-19]

"The New American Electorate." Panelist. *Princeton University*. Event sponsored by the Center for the Study of Democratic Politics. April 3, 2020. [Cancelled Due to COVID-19]

"Neighboring Identities: Psychological and Political Reactions to Generalized and Particularized Anti-Immigrant Appeals." w/Sergio Garcia-Rios. *University of Toronto*. Talk Sponsored by the Department of Political Science. March 6, 2020.

"History, Institutions, and Theory Research Coordination Network on Racial and Ethnic Politics." Panelist. *University of Pennsylvania*. Event sponsored by the American Political Science Association's Special Projects Fund and the Center for the Study of Ethnicity, Race and Immigration at Penn. February 28-29, 2020.

"Using Observational and Experimental Data to Examine the Sociopolitical Consequences of Perceived Discrimination." *Rutgers University*. Talk sponsored by the Emerging Trends Lecture Series & the Center for the Experimental Study of Politics and Psychology. April 27, 2018.

"A Change of Heart? Using Panel Designs to Establish Causality with Real Events." w/Loren Collingwood. *Princeton University*. Talk sponsored by the Center for the Study of Democratic Politics. April 26, 2018.

"Using Observational and Experimental Data to Examine the Sociopolitical Consequences of Perceived Discrimination." *University of California Los Angeles*. Talk sponsored by the Race, Ethnicity and Politics Workshop. March 5, 2018.

"Muslim-American Attitudes, Sociopolitical Behavior, and Identity." Panelist/Section Presenter. *University of California Los Angeles*. Event sponsored by the Luskin School of Public Affairs & the National Science Foundation. December 15, 2017.

"Muslim-American Political Behavior." Panelist/Section Presenter. **Menlo College**. Event sponsored by Menlo College & the National Science Foundation. December 16, 2016.

Internal or Public Invited Talks/Panels "How Democratic is the U.S. Constitution, and to What Extent did the Founding Fathers Oppose Majority Rule?" Speaker. University Day Public Lecture. March 18, 2023.

"Race, Ethnicity, and Gender in the 2020 Election." Speaker. Panel sponsored by the the University of Delaware POSCIR. December 14, 2020.

"Building Community: Scholarship and Connection among Faculty of Color."

Speaker. Panel sponsored by the Center for the Study of Diversity (CSD) at the University of Delaware. February 24, 2020.

"Executive Power and the U.S. Democracy." Talk sponsored by the 2019 YALI Mandela Washington Fellows Program at the University of Delaware. July 2, 2019.

"Opinion Shift and Stability: Long-Lasting Opposition toward Trump's Muslim Ban." Talk sponsored by the Department of Sociology and Criminal Justice Colloquium Speaker Series at the University of Delaware. April 24, 2019.

"Old-Fashioned Racism and the Roots of Contemporary Islamophobia." Talk sponsored by the Center for the Study of Diversity (CSD) Colloquium Speaker Series at the University of Delaware. December 6, 2018.

"Understanding Executive Power in the United States." Talk sponsored by the 2018 YALI Mandela Washington Fellows Program at the University of Delaware. July 2, 2018.

"The Inclusion and Exclusion of Minority Groups in the United States." Talk sponsored by the 2017 YALI Mandela Washington Fellows Program at the University of Delaware. July 11, 2017.

"Inclusion and Exclusion: Perceptions of Discrimination in the Workplace." Diversity Summit Presenter. Talk sponsored by the Office of Equity and Inclusion at the University of Delaware. June 20, 2017.

"What Happens Now Part II? A Forum to Discuss Bigotry & Closed Borders in the Trump Era." Speaker. Panel sponsored by the Department of Women and Gender Studies, Sociology and Criminal Justice, Political Science and International Relations, & the College of Arts and Sciences at the University of Delaware. February 13, 2017.

"Forum on the Travel Ban Executive Order." Speaker. Panel sponsored by the University of Delaware Provost Office. February 7, 2017.

"What Happens Now Part I? Fear, Diversity, and Inclusion in Post-U.S. Election." Speaker. Panel sponsored by Women and Gender Studies, Sociology and Criminal Justice, Political Science and International Relations, History, & the College of Arts and Sciences at the University of Delaware. November 30, 2016.

"Race, Religion, and Gender." Election Central Panelist. Event sponsored by the Center for Political Communication at the University of Delaware. November 8, 2016. Select Conference Presentations 2021

"Partisan Winners and Losers: Testing Alternative Frames of Congressional Election Results Among White and Latino Voters." Online Paper Presentation at the Annual American Political Science Association Conference (APSA).

"Kissing Up and Kicking Down: How Immigrant Resentment Impacts Latinx Support for Donald Trump and Restrictive Immigration Policies." Online Paper Presentation at the Annual American Political Science Association Conference (APSA).

"How do Political Attacks Affect Racial and Ethnic Self-Identities?" Online Paper Presentation at the Annual Midwest Political Science Association Conference (MPSA).

"Kissing Up and Kicking Down: How Immigrant Resentment Impacts Latinx Support for Donald Trump and Restrictive Immigration Policies." Online Paper Presentation at the Annual Midwest Political Science Association Conference (MPSA).

2019

"The Significance of Politicized Group Identities: Re-examining the Relationship between Contact with Punitive Political Institutions and Political Participation." Paper Presentation at the Annual American Political Science Association Conference (APSA) in Washington DC.

"Threat or Reassurance? Framing Midterm results among Latinos and Whites." Paper Presentation at the Annual American Political Science Association Conference (APSA) in Washington DC.

"When American Identity Trumps Latinx Identity: Explaining Support for Restrictive Immigration Policies." Paper Presentation at the Annual American Political Science Association Conference (APSA) in Washington DC.

"Anti-Minority Politics and Political Participation: Evidence from Four Countries." Paper Presentation at the Annual American Political Science Association Conference (APSA) in Washington DC.

2018

"Assessing the Link between Interactions with Punitive Political Institutions and Political Behavior." Paper Presentation at the 2018 Symposium on the Politics of Immigration, Race, and Ethnicity (SPIRE) Meeting in Philadelphia, PA (University of Pennsylvania).

"Are Integrated Muslim Americans More Likely to Perceive Discrimination?" Paper Presentation at the Annual American Political Science Association Con-

ference (APSA) in Boston, MA.

"Opinion Shift and Stability: Enduring Individual-Level Opposition to Trump's Muslim Ban." Paper Presentation at the Annual American Political Science Association Conference (APSA) in Boston, MA.

"Assessing the Link between Interactions with Punitive Political Institutions and Political Behavior." Paper Presentation at the 2018 Collaborative Multiracial Post-Election Study (CMPS) Meeting in Los Angeles, CA (UCLA).

2017

"A Change of Heart? Why Individual-Level Public Opinion Shifted against Trump's Muslim Ban." Paper Presentation at the Annual American Political Science Association Conference (APSA) in San Francisco, CA.

"Veiled Politics: Experiences with Discrimination among American Muslims." Paper Presentation at the Annual American Political Science Association Conference (APSA) in San Francisco, CA.

"The Racial Shield as Racism Exoneration: Explaining White Racist Support for Conservative Minority Candidates." Paper Presentation at the Annual Western Political Science Association Conference (WPSA) in Vancouver BC, Canada.

2016

"Assessing the Mechanism Linking Discrimination to Democratic Engagement." Paper Presentation at the Annual American Political Science Association Conference (APSA) in Philadelphia, PA.

"Estimating Candidate Support: Comparing EI and EI-RxC." Paper Presentation at the Annual Midwest Political Science Association Conference (MPSA) in Chicago, Illinois.

Student Supervision

Sadie Ellington, Dissertation Committee Member (POSC)
Enes Aksu, Dissertation Committee Member (POSC)
Enes Tuzgen, Dissertation Committee Member (POSC)
Olga Gerasimenko, Dissertation Committee Member (POSC)
Furkan Karakayan, Dissertation Committee Member (POSC)
Richard Takyi Amoah, Dissertation Committee Member (ECON)
Sheila Afrakomah, Dissertation Committee Member (ECON)
Ahmet Ates, Dissertation Committee Member (POSC)
Charles Mays, Long Paper and Dissertation Chair (POSC)
Ian Mumma, Long Paper Committee Member (POSC)

Rachel Spruill, Undergraduate Honors Thesis Chair Jessica Sack, Undergraduate Honors Thesis Chair Jordan Spencer, Undergraduate Faculty Mentor for the McNair Program Lauren Turenchalk, Undergraduate Research Supervisor

Professional Service

Editorial Board Member

Politics and Religion (6/2018 - 12/2021)

Discipline Service

American Political Science Association (APSA) REP Section Chair (2021-2022)

Western Political Science Association (WPSA) Task Force on Equity, Inclusion, and Access in the Discipline (2020-2021)

APSA Race, Ethnicity, and Politics Best Paper Award Committee Member (2020)

University Service

2019 Summer Educational and Cultural Experience Program (SECEP) Lecturer of Politics and Justice in the United States. (July 27 - August 20, 2019)

Manuscript Reviewer/Referee

American Journal of Political Science, American Political Science Review, American Politics Research, British Journal of Political Science, Belgian Federal office for Science Policy, Behavioral Sciences of Terrorism and Political Aggression, Cambridge University Press, Electoral Studies, European Political Science Review, International Journal of Public Opinion, Journal of Elections, Public Opinion & Parties, Journal of Ethnic and Migration Studies, Journal of Politics, Journal of Race, Ethnicity and Politics, Migration Studies, Perspectives on Politics, Political Behavior, Politics, Groups, and Identities, Political Psychology, Political Research Quarterly, Politics and Religion, Public Opinion Quarterly, Social Science Quarterly, Time-Sharing Experiments for the Social Sciences

Conference Coordination

Politics of Race, Immigration, and Ethnicity Consortium (PRIEC) at the University of Delaware. (2020)

Politics of Race, Immigration, and Ethnicity Consortium (PRIEC) at the University of Washington. (2013)

Latinos and the Voting Rights Act. Center for Democracy and Voting Rights Research at the University of Washington Law School. (2013)

Islam in the Public Sphere Conference. Washington Institute for the Study

of Race & Ethnicity (WISER). (2011)

Expert Consulting Experience State of Maryland Attorney General's Office; 2021 MD Redistricting

Baltimore County Branch of the NAACP v. Baltimore County, 21-cv-

03232-LKG (D. Md.)

Common Cause Florida v. Lee, 4:22-cv-109-AW-MAF (N.D. Fla.)

Dickinson Bay Area NAACP Branch v. Galveston County, Texas, 22-cv-117-JVB (S.D. Tex.)

Reyes v. Chilton, 4:21-cv-05075-MKD (E.D. Wash.)

Roswell Independent School District (RISD); 2022 Redistricting

Caroline County Branch of the NAACP v. Town of Federalsburg, Civ. Action No. 23-SAG-00484 (D.Md. 2023)

Previous Research Positions

Senior Researcher, Washington Poll

2010-2014

Public Opinion Survey Design, Programming, and Analysis.

Researcher, Center for Democracy & Voting Rights Research 2013-2014 Racially Polarized Voting (RPV) Analysis of jurisdictions in states such as: California, Florida, Texas, and Washington.

Investigator, Washington State Charter School Initiative

2013

Precinct and school district level data collection and analysis of the I-1240 Vote for S360 Polling Firm and Melinda & Gates Foundation.

Skills & **Software**: R, STATA, LATEX

Additional Languages: Farsi (Persian)–Native Speaker

Information R Packages: eiCompare (contributor)

EXHIBIT 7

Common Cause, et al. v. Cord Byrd Audio Transcription

]
Common Cause, et al.)	
)	
V.) 4:22-cv-109	
)	
Cord Byrd)	
)	
TRANSCRIPT	ION OF VIDEO FILE	
HOUSE REDIST	RICTING COMMITTEE	
FEBRU	ARY 25, 2022	
DIGITA	L EVIDENCE GROUP	
1730 M Str	eet, NW, Suite 812	
Washin	gton, D.C. 20036	
Wasiilli		
	2) 232-0646	

www.DigitalEvidenceGroup.comDigital Evidence Group C'rt 2023

202-232-0646

Common Cause, et al. v. Cord Byrd

Audio Transcription

	Page 2
1	FEBRUARY 25, 2022
2	CHAIRMAN LEEK: The Redistricting
3	Committee will come to order. DJ, please call
4	the roll.
5	THE SECRETARY: Chair Leek.
6	CHAIRMAN LEEK: Here.
7	THE SECRETARY: Vice Chair Fine.
8	VICE-CHAIR FINE: Here.
9	THE SECRETARY: Ranking Member Geller.
10	REPRESENTATIVE GELLER: Here.
11	THE SECRETARY: Representative Andrade.
12	REPRESENTATIVE ANDRADE: Here.
13	THE SECRETARY: Bush.
14	REPRESENTATIVE BUSH: Here.
15	THE SECRETARY: Byrd
16	REPRESENTATIVE BYRD: Here.
17	THE SECRETARY: Clemons.
18	REPRESENTATIVE CLEMONS: Here.
19	THE SECRETARY: Drake.
20	REPRESENTATIVE DRAKE: Here.
21	THE SECRETARY: Driskell.
22	REPRESENTATIVE DRISKELL: Here.
23	THE SECRETARY: Goff-Marcil.
24	REPRESENTATIVE GOFF-MARCIL: Here.
25	THE SECRETARY: Grall.

Common Cause, et al. v. Cord Byrd

Audio Transcription

	Page 3
1	REPRESENTATIVE GRALL: Here.
2	THE SECRETARY: Grant.
3	REPRESENTATIVE GRANT: Here.
4	THE SECRETARY: Jenne has been excused.
5	Latvala.
6	REPRESENTATIVE LATVALA: Here.
7	THE SECRETARY: Mariano.
8	REPRESENTATIVE MARIANO: Here.
9	THE SECRETARY: McClain.
10	REPRESENTATIVE MCCLAIN: Here.
11	THE SECRETARY: Omphroy.
12	Omphroy.
13	REPRESENTATIVE OMPHROY: (No audible
14 response	e).
15	THE SECRETARY: Payne.
16	REPRESENTATIVE PAYNE: Here.
17	THE SECRETARY: Robinson.
18	REPRESENTATIVE ROBINSON: Here.
19	THE SECRETARY: Rommel.
20	REPRESENTATIVE ROMMEL: Here.
21	THE SECRETARY: Sirois.
22	REPRESENTATIVE SIROIS: Here.
23	THE SECRETARY: Slosber-King.
24	REPRESENTATIVE SLOSBER-KING: Here.
25	THE SECRETARY: Thompson.

Common Cause, et al. v. Cord Byrd

Audio Transcription

	Page 4
1	REPRESENTATIVE THOMPSON: Here.
2	THE SECRETARY: Tuck.
3	REPRESENTATIVE TUCK: Here.
4	THE SECRETARY: Ex Officio Skidmore.
5	REPRESENTATIVE SKIDMORE: Here.
6	THE SECRETARY: Quorum is present, Mr.
7	Chair.
8	CHAIRMAN LEEK: Thank you, DJ.
9	Members, a few reminders before we
10	begin. Please silence all electronic devices.
11	And if you're here today to give public
12	testimony, please take time now to fill out an
13	appearance form and turn it into the sergeant
14	staff.
15	Also, as a reminder, for our members and
16	speakers, please ensure that you turn your
17	microphone on when you are speaking and off when
18	you are finished.
19	Members, I'm going to kick off today's
20	meeting a little differently than I had planned
21	at the beginning of the week, such has been this
22	week. We had a pause in our congressional
23	redistricting process. We paused our process
24	when the governor voiced an opinion over the
25	legal standards of our maps and requested an

- 1 advisory opinion from the Supreme Court regarding
- 2 CD5, in which we joined.
- 3 Once the Court chose not to opine on
- 4 that request, we immediately resumed our process.
- 5 We have a lot of work ahead of us today; and
- 6 before regular session concludes, I want to make
- 7 sure we are focused.
- 8 We received a letter from Ranking Member
- 9 Geller. I think another letter. One of several.
- 10 All along, I have encouraged the members to
- 11 provide feedback and ask questions as we move
- 12 maps throughout this process. Myself, Chair
- 13 Sirois, and staff have met with dozens of members
- 14 from both sides of the aisles, who have brought
- 15 forth legitimate feedback and questions.
- Despite all the fluidity that this
- 17 process has encountered, I was feeling optimistic
- and like we had partners who wanted to work
- 19 collaboratively with us in this process for a
- 20 landing. This letter shakes my confidence in
- 21 that.
- On Monday, I received a letter from the
- 23 Ranking Member requesting items that have been
- 24 discussed ad nauseam on the record. This letter
- 25 didn't espouse the same genuine concerns that

- 1 changes that were filed last night. Again, this
- 2 is a strike-all, so this will replace everything
- 3 that was before you initially.
- 4 Representative Sirois will also be
- 5 helping me to explain those changes throughout
- 6 the map. The Florida Legislature is directed to
- 7 redistrict every ten years following the
- 8 decennial census to account for growing and
- 9 shifting population across Florida. A decade
- 10 ago, the Florida House's process and methodology
- 11 for drawing maps was allotted by the Florida
- 12 Supreme Court. And I'd like to read a quote from
- 13 the 2012 ruling.
- "A review of the House plan in the
- 15 record reveals that the House engaged in a
- 16 consistent and reasoned approach, balancing the
- 17 two-tier standards by endeavoring to make
- 18 districts compact and as nearly equal in
- 19 population as possible and utilizing political
- and geographical boundaries were feasible by
- 21 endeavoring to keep counties and cities together
- 22 where possible. In addition, the House
- 23 approached the minority voting protection
- 24 provision by properly undertaking a functional
- 25 analysis of voting strength in minority

- 1 districts."
- 2 As I mentioned earlier, this Committee
- 3 has undertaken several months of education in
- 4 order to understand the redistricting process and
- 5 uphold the high bar that was set for this chamber
- 6 last decade. Last week, the Congressional
- 7 Redistricting Subcommittee passed map H000C8011,
- 8 what is now HB 7503, which proposes congressional
- 9 districts that will be used on election cycle
- 10 starting in 2022. Today, we will walk through an
- amendment to HB 7503 that has two maps. And I'll
- 12 explain that further here in a few minutes.
- 13 As I mentioned earlier, this map has
- 14 been drafted exclusively by Committee staff with
- 15 the advice of legal counsel based on the data
- 16 from the 2020 census and to be in alignment with
- 17 the Florida Constitution, state and federal law,
- 18 as well as court precedent.
- 19 Members, I want to make sure each of you
- 20 has a map packet in front of you. This contains
- 21 a printout of the proposed map itself, the
- 22 statewide snapshot of statistics, the functional
- 23 analysis data for our six protected minority
- 24 districts, a list of county shares of population,
- 25 a list of city splits, and finally, the boundary

- 1 analysis report. These items will be referenced
- 2 throughout the presentation today, so please feel
- 3 free to refer to your packet as needed. This
- 4 packet is also available on our subcommittees
- 5 webpage on myfloridahouse.gov.
- Now, let's talk about the structure of
- 7 the amendment before we seque into its specific
- 8 contents. This is new, and I want to take time
- 9 to explain. This amendment contains a primary
- 10 map, H000C8017, that addresses concerns about the
- 11 shape of Congressional District 5 by creating a
- 12 more compact North Florida district that will
- 13 enable minority voters to elect the candidates of
- 14 their choice. We believe this solution creates a
- 15 singular exception to the diminishment standard.
- The amendment also contains a secondary
- map, H000C8015. The legislature knows it's
- 18 legally compliant under the current law and keeps
- 19 the previously proposed configuration of District
- 20 5. Outside of the districts impacted by the
- 21 change to District 5, the structure of both maps
- is exactly the same throughout the rest of the
- 23 state.
- The amendment also includes other
- 25 adjustments that have been made, the same in both

- 1 maps, to bring us more in alignment with our
- 2 Senate partner so we can bring this process in
- 3 for landing prior to the conclusion of the
- 4 regular session. I want to emphasize that.
- 5 Prior to the conclusion of the regular session.
- So why two maps and one amendment, you
- 7 may be asking. The primary map was put forward
- 8 as a way to address the novel legal theory raised
- 9 by the governor, while still protecting a black
- 10 minority seat in North Florida. If this
- 11 configuration of CD5 and the primary map is
- 12 struck down by a court, the secondary map is
- 13 postured to take immediate effect and contains a
- 14 district configuration similar to the benchmark
- 15 district.
- 16 I know this has a lot to take in. I
- 17 acknowledge these maps look visually different,
- 18 even having two maps is a unique setup. However,
- 19 we are faced with a unique situation, and this is
- 20 the House attempt at continuing to protect the
- 21 minority group's ability to elect a candidate of
- their choice, addressing compactness concerns,
- and working to make sure we bring this process in
- 24 for a landing during the regular session.
- 25 And perhaps most importantly, we want to

- 1 make sure all Floridians have clarity and
- 2 finality, going into our upcoming election cycle
- 3 with where our map stands. Now let's dive into
- 4 the details of the primary map, and we'll walk
- 5 through the secondary map after that.
- 6 Here's an overview of the primary map.
- 7 Let's first look at the map as a whole. When
- 8 compared to the benchmark congressional map, the
- 9 new map of new proposed congressional districts
- 10 has several points of improvement throughout tier
- 11 2 standards. When looking at a statewide average
- of each district's compactness scores, we have
- 13 been able to recreate compact districts that
- 14 improve on our benchmark metrics even after the
- 15 addition of the new congressional district.
- The proposed map statewide average
- 17 compactness scores are a Reock score of 0.48, a
- 18 Convex-hull score of 0.82, an Polsby-Popper score
- 19 of 0.42. Where feasible, we also worked to
- 20 improve visual compactness of districts or the
- 21 eyeball test, such as being able to keep Polk
- 22 County wholly within a single congressional
- 23 district. When looking at the number of counties
- 24 splits, we've kept similar to the benchmark map
- 25 with 18 counties split last decade and only 18

- 1 counties split this decade.
- 2 The ideal population for this decade's
- 3 congressional districts after adding the 28th
- 4 district is 769,211 people. The overall
- 5 deviation range is the same as it was last
- 6 decade, with 27 districts being the exact ideal
- 7 population and one district having a single
- 8 person less than the ideal population. We also
- 9 are proudly able to improve the number of cities
- 10 split in our proposed map. In the benchmark map
- 11 there were 39 cities split. In the PCB that
- 12 passed last week, there were 27 cities split.
- In today's amendment we've been able to
- 14 decrease that to just 17 cities split. This
- 15 proposed congressional map also allows a district
- 16 to be placed wholly within each of Florida's top
- 17 six largest counties, Miami-Dade, Broward, Palm
- 18 Beach, Hillsborough, Orange, and Duval
- 19 respectively. The proposed map is inclusive of
- 20 three protected black districts and three
- 21 protected Hispanic districts. This is the same
- 22 number of protected districts as found in the
- 23 benchmark map.
- 24 All six of these protected minority
- 25 districts have had an individual functional

- 1 analysis conducted. And in performing this
- 2 analysis, we can confirm each district will be a
- 3 solidly performing district as under the
- 4 benchmark map. And we will continue to provide
- 5 minority voters with the ability to elect
- 6 candidates of their choice and the equal
- 7 opportunity to participate in the political
- 8 process.
- 9 These districts are also drawn in a
- 10 consistent manner, with respect to the Florida
- 11 Supreme Court precedent, to maintain existing
- 12 majority-minority districts. As we move
- 13 throughout the map, I will highlight these
- 14 districts as well. All of our districts consist
- of contiguous territory. And as I'm sure you're
- 16 aware, the Committee has also implemented
- 17 safeguards in order to ensure that we do not draw
- 18 districts with the intent to favor or disfavor a
- 19 political party or an incumbent.
- Now that we've looked at the statewide
- 21 overview, let's begin to review each region of
- 22 the state. I'm going to hand it over to
- 23 Representative Sirois to walk through each
- 24 region.
- 25 VICE-CHAIR FINE: Representative Sirois,

EXHIBIT 8

Newman, Ryan[Ryan Newman@eog.myflorida.com] Jason Torchinsky[itorchinsky@HolizmanVogel.com]; Mohammad O. Jazil[mjazil@holizmanVogel.com]; Pratt, To:

Cc:

Joshua[Joshua.Pratt@eog.myflorida.com]; Meros, Nicholas[Nicholas.Meros@eog.myflorida.com]

Robert Popper[rpopper@JUDICIALWATCH.ORG] From:

Sent: Sun 2/13/2022 12:53:47 AM (UTC) Subject: RE: Request for Assistance

Sure, that works. Talk to you then.

Sent from my T-Mobile 4G LTE Device

----- Original message -----

From: "Newman, Ryan" < Ryan. Newman@eog.myflorida.com>

Date: 2/12/22 7:44 PM (GMT-05:00)

To: Robert Popper <rpopper@JUDICIALWATCH.ORG>

Cc: Jason Torchinsky <itorchinsky@HoltzmanVogel.com>, "Mohammad O. Jazil" <mjazil@holtzmanvogel.com>, "Pratt,

Joshua" < Joshua. Pratt@eog.myflorida.com>, "Meros, Nicholas" < Nicholas. Meros@eog.myflorida.com>

Subject: RE: Request for Assistance

Thanks so much, Bob.

Just to clarify, the hearing is this Friday, February 18. (I mistakenly wrote March 18.)

Is there any chance that you would be free tomorrow afternoon at 1:30? If so, Josh / Mo, could you please circulate a conference call number?

All the best,

Ryan

Ryan D. Newman

General Counsel

Office of Governor Ron DeSantis

(850) 717-9368

From: Robert Popper <rpopper@JUDICIALWATCH.ORG>

Sent: Saturday, February 12, 2022 5:35 PM

To: Newman, Ryan < Ryan. Newman@eog.myflorida.com>

Cc: Jason Torchinsky <itorchinsky@HoltzmanVogel.com>; Mohammad O. Jazil <mjazil@holtzmanvogel.com>; Pratt,

Joshua < Joshua. Pratt@eog.myflorida.com>; Meros, Nicholas < Nicholas. Meros@eog.myflorida.com>

Subject: Re: Request for Assistance

Thank you for the invitation. I have seen the map, and I would be glad to serve as a witness. We can talk any time this weekend or next week at your convenience. My cell no. is (201) 486-8773.

Bob

Robert D. Popper

Judicial Watch, Inc.

425 Third Street, SW

Suite 800

Washington, D.C. 20024

(202) 646-5172

Direct: (202) 646-5173

From: Newman, Ryan < Ryan. Newman@eog.myflorida.com >

Sent: Saturday, February 12, 2022 3:19 PM

To: Robert Popper < repopper@JUDICIALWATCH.ORG >

Joshua < Joshua. Pratt@eog.myflorida.com>; Meros, Nicholas < Nicholas. Meros@eog.myflorida.com>

Subject: Request for Assistance

Mr. Popper,

My name is Ryan Newman, and I am General Counsel to Governor Ron DeSantis. John Gore at Jones Day suggested that I reach out to you.

The Florida House of Representatives has scheduled a committee hearing for this coming Friday, March 18, on its congressional redistricting map. The House proposal retains Congressional District 5 in northern Florida, which we believe is an unconstitutional racial gerrymander. It stretches roughly two hundred miles to connect a minority community in Jacksonville with a minority community in Tallahassee and Gadsden County to create a district with a BVAP of only 44%.

We were hoping that you might be interested in serving as a witness at the hearing to educate the committee on why retaining this district would likely violate the U.S. Constitution.

Case 4:22-cv-00109-AW-MAF Document 156-8 Filed 05/19/23 Page 4 of 4

Please let me know if you would be interested in speaking with us. I'm cc'ing Jason Torchinsky and Mo Jazil, who have been representing the Governor's office and the Florida Department of State as outside counsel. Josh Pratt and Nick Meros are Deputy GCs in my office.

I look forward to hearing from you.

All the best,

Ryan

Ryan D. Newman

General Counsel

Office of Governor Ron DeSantis

State of Florida

The Capitol

Tallahassee, Florida 32399-0001

T: (850) 717-9368

F: (850) 488-9810

ryan.newman@eog.myflorida.com

Please note that under Florida law correspondence sent to the Governor's Office, which is not confidential or exempt pursuant to chapter 119 of the Florida Statutes, is a public record made available upon request.

EXHIBIT 9

RON DESANTIS GOVERNOR STATE OF FLORIDA

Office of the Governor

THE CAPITOL
TALLAHASSEE, FLORIDA 32399-0001
www.flgov.com

850-717-9418

February 18, 2022

Honorable Tyler Sirois Member, Florida House of Representatives Chairman, Congressional Redistricting Subcommittee 400 South Monroe Street Tallahassee, Florida 32399

Dear Chairman Sirois:

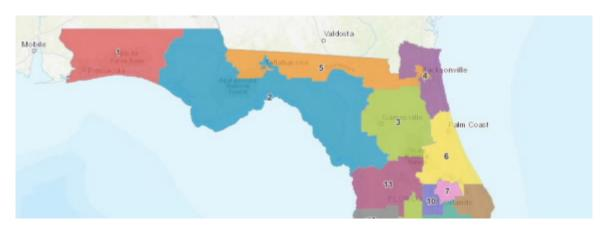
I write to convey the legal objections of the Executive Office of the Governor to the inclusion of Congressional District 3 in the maps proposed by the staff of the Florida House Redistricting Committee. The proposed district, which largely tracks current Congressional District 5, spans approximately 200 miles from East to West and cuts across eight counties to join a minority population in Jacksonville with a separate and distinct minority population in Leon and Gadsden Counties. The district is not compact and does not otherwise conform to usual political or geographic boundaries. Instead, it appears to be drawn solely to combine separate minority populations from different regions of northern Florida in a less than majority-minority district so that together they may have an opportunity to elect a candidate of their choice.

Where race is "the predominant factor motivating the legislature's decision to place a significant number of voters within or without a particular district," the legislature must prove that such "race-based sorting of voters serves a 'compelling interest' and is 'narrowly tailored' to that end." *Cooper v. Harris*, 137 S. Ct. 1455, 1463-64 (2017) (citations omitted). Because the Legislature cannot show that the proposed Congressional District 3 would satisfy strict scrutiny, the proposed district violates the Fourteenth Amendment to the U.S. Constitution and should not be included in any map enacted by the Florida House of Representatives.

Proposed Congressional District 3 (Blue)



Current Congressional District 5 (Orange)



The Equal Protection Clause of the Fourteenth Amendment generally prohibits state laws that separate citizens into groups on the basis of race. A state law that "expressly distinguishes among citizens because of their race" can survive legal challenge only if it is "narrowly tailored to further a compelling governmental interest." *Shaw v. Reno*, 509 U.S. 630, 643 (1993). This principle applies not only to a law that "contains explicit racial distinctions, but also to those 'rare' statutes that, although race neutral, are, on their face, 'unexplainable on grounds other than race." *Id.* (quoting *Vill. of Arlington Heights v. Metro. Hous. Dev. Corp.*, 429 U.S. 252, 266 (1977)). Redistricting legislation is treated no differently. According to the U.S. Supreme Court, "redistricting legislation that is so bizarre on its face" that it can only be explained because of race "demands the same close scrutiny that we give other state laws that classify citizens by race." *Id.* at 644.

To state an equal protection claim, a plaintiff must "show, either through circumstantial evidence of a district's shape and demographics or more direct evidence going to legislative purpose, that race was the predominant factor motivating the legislature's [line-drawing] decision." *Miller v. Johnson*, 515 U.S. 900, 916 (1995). Specifically, the plaintiff must prove that "the legislature subordinated traditional race-neutral districting principles, including but not limited to compactness, contiguity, and respect for political subdivisions or communities defined by actual shared interests, to racial considerations." *Id.*

Given the foregoing considerations, it is evident that non-racial grounds cannot explain proposed Congressional District 3. First, the district violates traditional districting principles. Far from compact, the district records compactness scores as low as .11 on the Reock test, .63 on the Area / Convex Hull test, and .1 on the Polsby-Popper test. It also does not respect political subdivisions or communities defined by actual shared interests. The district splits four counties and three municipalities, and it stretches across eight counties to join a minority population in Jacksonville with minority populations in Leon and Gadsden Counties. These communities are in separate and distinct regions of northern Florida and are not defined by shared interests. With respect to contiguity, the district narrows to a mere three miles wide from North to South when traversing the northernmost precincts of Leon County at the state's northern border in an effort to include the minority populations in western Leon County and Gadsden County while avoiding the non-minority population in eastern Leon County.

Second, only two considerations plausibly explain the district's unusual shape—partisanship or race. If the district were drawn to favor partisan interests, it would violate the Fair Districts Amendment of the Florida Constitution. Article III, Section 20 of the Florida Constitution provides that "[n]o apportionment plan or individual district shall be drawn with the intent to favor or disfavor a political party or an incumbent." If improper partisan interests did not play a role, the only reasonable explanation for the district is race. This conclusion follows from the historical circumstances surrounding the creation of the current district.

The Florida Supreme Court drew the current district—Congressional District 5—in 2015. The Court rejected a North-South configuration of the district that ran from Jacksonville to Orlando because it concluded that such configuration had been unconstitutionally tainted by improper partisan influences. League of Women Voters of Fla. v. Detzner, 172 So. 3d 363, 403 (Fla. 2015) ("Apportionment VII"). The Court further held that the North-South version was not "necessary to avoid diminishing the ability of black voters to elect a candidate of their choice." Id. Consequently, the Court adopted the current East-West version. Id. at 405-06. While acknowledging that the new configuration was not a "model of compactness," id. at 406 (internal quotation marks omitted), the Court determined that it would not "diminish the ability of black voters to elect a candidate of their choice." Id. at 405. The Court explained that the noncompact shape was necessary because of "geography" and "other constitutional requirements such as ensuring that the apportionment plan does not deny the equal opportunity of racial or language minorities to participate in the political process or diminish their ability to elect representatives of their choice." Id. at 406 (citation omitted). Thus, it is clear that race considerations predominated in the drawing of the current district. And because the proposed reapportionment plan seeks to retain the district in large measure to avoid diminishment of minority voting power, race considerations likewise predominate in the creation of proposed Congressional District 3.

Third, it is obvious, given the location of minority neighborhoods and precincts, that district lines in both Jacksonville and Tallahassee were drawn specifically to capture minority populations and to combine them into one district. But according to the U.S. Supreme Court, "[a] reapportionment plan that includes in one district individuals who belong to the same race, but who are otherwise widely separated by geographical and political boundaries, and who may have little in common with one another but the color of their skin, bears an uncomfortable resemblance to political apartheid." *Shaw*, 509 U.S. at 647. By attempting to connect a minority population in Jacksonville with a faraway minority population in Tallahassee and surrounding areas, proposed Congressional District 3 does precisely what the U.S. Supreme Court has condemned.

Because it subordinates traditional districting criteria to avoid diminishment of minority voting power, Congressional District 3 is a racial gerrymander that can survive constitutional challenge only if the Legislature can prove that "its race-based sorting of voters serves a 'compelling interest' and is 'narrowly tailored' to that end." *Cooper*, 137 S. Ct. at 1464 (citation omitted). The Legislature cannot meet that exacting burden here.

The U.S. Supreme Court has long assumed, without definitively deciding, that complying with the Voting Rights Act ("VRA") is a compelling interest. *Id.* at 1464, 1469. In this case,

however, there is no good reason to believe that the VRA requires Congressional District 3. According to the U.S. Supreme Court in *Bartlett v. Strickland*, 556 U.S. 1, 26 (2009) (plurality), Section 2 is satisfied only when a compact majority of minority citizens can be drawn into a single district. But there is no configuration in any proposal put forward in any public map that we are aware of that has created a majority-minority district in northern Florida.

As both the U.S. Supreme Court and the Florida Supreme Court have noted, Section 2 prohibits the dilution of minority votes where a minority group is "sufficiently large and geographically compact to constitute a majority in some reasonably configured legislative district." *Cooper*, 137 S. Ct. at 1470 (internal quotation marks omitted); *see also Thornburg v. Gingles*, 478 U.S. 30, 50 (1986); *In re Senate Joint Resolution of Legislative Apportionment* 1176, 83 So. 3d 597, 622-23 (Fla. 2012) ("Apportionment I"). Congressional District 3 is not a reasonably configured district, and in any event, it does not contain a minority group that is sufficiently large and geographically compact to constitute a majority.

Nor does Section 5 of the VRA require Congressional District 3. Before the U.S. Supreme Court invalidated the VRA's coverage formula in *Shelby County v. Holder*, 570 U.S. 529, 553-57 (2013), the State of Florida was not a covered jurisdiction under Section 5, but five Florida counties were: Collier, Hardee, Hendry, Hillsborough, and Monroe. None of those counties are in Congressional District 3. Moreover, even assuming that compliance with the VRA is a compelling interest, it is doubtful that "continued compliance with [Section] 5 remains a compelling interest" in light of "*Shelby County v. Holder*." *Ala. Legis. Black Caucus v. Alabama*, 575 U.S. 254, 276 (2015).

Finally, the U.S. Supreme Court has never held that compliance with a state non-diminishment requirement is a compelling interest sufficient to withstand strict scrutiny under the Fourteenth Amendment's Equal Protection Clause. That is especially so where the state race-based requirement lacks a strong basis in evidence. To the extent that Article III, Section 20(a)'s non-diminishment provision parallels Section 5 of the VRA, *see Apportionment I*, 83 So. 3d at 619-20, it should be noted that Congress compiled in 1965 an extensive record of racial discrimination in state electoral processes to justify Section 4 and 5's "strong medicine" and "extraordinary measures to address an extraordinary problem." *Shelby County*, 570 U.S. at 534-35; *see also South Carolina v. Katzenbach*, 383 U.S. 301, 329-34 (1966). When Florida voters approved Article III, Section 20(a), by contrast, they did not have before them a similar record of pervasive, flagrant, widespread, or rampant discrimination.

In any event, the non-diminishment provision of the Florida Constitution simply does not require Congressional District 3. Article III, Section 20(a) of the Florida Constitution provides that "districts shall not be drawn with the intent or result of denying or abridging the equal opportunity of racial or language minorities to participate in the political process or to diminish their ability to elect representatives of their choice." This section contains two relevant provisions: the first is the non-vote-dilution provision ("districts shall not be drawn with the intent or result of denying or abridging the equal opportunity of racial or language minorities to participate in the political process"), and the second is the non-diminishment provision ("districts shall not be drawn . . . to diminish their ability to elect representatives of their choice"). The

Florida Supreme Court has held that the non-vote-dilution provision mirrors Section 2 of the VRA. *Apportionment I*, 83 So. 3d at 619-23.

When Article III, Section 20(a) is read in this context, it becomes apparent that the group referenced in the latter non-diminishment provision is the very same group of "racial or language minorities" referenced in the former non-vote-dilution provision. The word "their" in the non-diminishment provision necessarily refers back to the "racial or language minorities" in the non-vote-dilution provision. Because the non-vote-dilution provision mirrors Section 2 of the VRA, and because Section 2 only applies to districts that contain a minority group that is sufficiently large and geographically compact to constitute a majority, the non-diminishment provision should also apply to those kinds of districts. Because Congressional District 3 does not contain a minority group that is sufficiently large and geographically compact to constitute a majority, Article III, Section 20(a)'s non-diminishment provision does not apply.

With this reading, both the non-vote-dilution provision and the non-diminishment provision work in tandem. The non-vote-dilution provision allows minority groups to form geographically compact districts where appropriate. See Gingles, 478 U.S. at 50-51 (requiring, additionally, political cohesion of the minority group and bloc voting of the majority group). The non-diminishment provision allows minority groups to maintain those districts where appropriate. See Reno v. Bossier Parish Sch. Bd., 520 U.S. 471, 477-80 (1997). In other words, the non-vote-dilution provision goes into effect when a reasonably cohesive district could be formed, and the non-diminishment provision goes into effect once the district has been formed.

This reading of Article III, Section 20(a)'s non-diminishment provision to refer to "racial or language minorities" in the non-vote-dilution provision flows from the text of the Florida Constitution. It also gives the Florida Constitution the best chance to avoid the federal constitutional concerns raised above. *See Cooper*, 137 S. Ct. at 1463-64, 1482 (invalidating two North Carolina congressional districts).

In sum, I respectfully ask that you consider the foregoing legal objections to Congressional District 3. I also respectfully ask that you include in the legislative record Governor DeSantis' advisory opinion request to the Florida Supreme Court and the Governor's brief before the Florida Supreme Court.

Sincerely,

Ryan Newman General Counsel

cc: Honorable Chris Sprowls Speaker, Florida House of Representatives 400 South Monroe Street Tallahassee, Florida 32399

EXHIBIT 10

February 18, 2022

Honorable Tyler Sirois Member, Florida House of Representatives Chairman, Congressional Redistricting Subcommittee 400 South Monroe Street Tallahassee, Florida 32399

Dear Chairman Sirois:

I write to convey the legal objections of the Executive Office of the Governor to the inclusion of Congressional District 3 in the maps by the staff of the Florida House Redistricting Committee. The proposed district, which largely tracks current Congressional District 5, spans approximately 200 miles from East to West and cuts across eight counties to join a minority population in Jacksonville with a separate and distinct minority population in Leon and Gadsden Counties. The district is not compact and does not otherwise conform to usual political or geographic boundaries. Instead, it appears to be drawn solely to combine separate minority populations in a less than majority-minority district from different regions of northern Florida so that together they may elect a candidate of their choice.

Where race is "the predominant factor motivating the legislature's decision to place a significant number of voters within or without a particular district," the legislature must prove that such "race-based sorting of voters serves a 'compelling interest' and is 'narrowly tailored' to that end." *Cooper v. Harris*, 137 S. Ct. 1455, 1463-64 (2017). Because the Legislature cannot show that the proposed Congressional District 3 would satisfy strict scrutiny, the proposed district violates the Fourteenth Amendment to the U.S. Constitution and should not be included in any map enacted by the Florida House of Representatives.

Proposed Congressional District 3 (Blue)



Current Congressional District 5 (Orange)





The Equal Protection Clause of the Fourteenth Amendment generally prohibits state laws that separate citizens into groups on the basis of race. A state law that "expressly distinguishes among citizens because of their race" can survive legal challenge only if it is "narrowly tailored to further a compelling governmental interest." *Shaw v. Reno*, 509 U.S. 630, 643 (1993). This principle applies not only to a law that "contains explicit racial distinctions, but also to those 'rare' statutes that, although race neutral, are, on their face, 'unexplainable on grounds other than race." *Id.* (quoting *Arlington Heights v. Metro. Housing Dev. Corp.*, 429 U.S. 252, 266 (1977)). Redistricting legislation is treated no differently. According to the U.S. Supreme Court, "redistricting legislation that is so bizarre on its face" that it can only be explained because of race "demands the same close scrutiny that we give other state laws that classify citizens by race." *Id.* at 644.

To state an equal protection claim, a plaintiff must "show, either through circumstantial evidence of a district's shape and demographics or more direct evidence going to legislative purpose, that race was the predominant factor motivating the legislature's [line-drawing] decision." *Miller v. Johnson*, 515 U.S. 900, 916 (1995). Specifically, the plaintiff must prove that "the legislature subordinated traditional race-neutral districting principles, including but not limited to compactness, contiguity, respect for political subdivisions or communities defined by actual shared interests, to racial considerations." *Id*.

Given the foregoing considerations, it is evident that non-racial grounds cannot explan proposed Congressional District 3. First, the district violates traditional districting principles. Far from compact, the district records compactness scores as low as .11 on the Reock test, .63 on the Area / Convex Hull test, and .1 on the Polsby-Popper test. It does not respect political subdivisions or communities defined by actual shared interests. The district splits four counties and three municipalities, and it stretches across eight counties to join a minority population in Jacksonville with minority populations in Leon and Gadsden Counties. These communities are in separate and distinct regions of northern Florida and are not defined by shared interests. With respect to contiguity, the district narrows to a mere three miles wide from North to South when traversing the northernmost precincts of Leon County at the state's northern border in an effort to include the minority populations in western Leon County and Gadsden County while avoiding the non-minority population in eastern Leon County.



Second, only two considerations plausibly explain the district's unusual shape-partisanship or race. If the district were drawn to favor partisan interests, it would violate the
Fair Districts Amendment of the Florida Constitution. Article III, Section 20 provides that "[n]o
apportionment plan or individual district shall be drawn with the intent to favor or disfavor a
political party or an incumbent." If improper partisan interests did not play a role, the only
reasonable explanation for the district is race. This conclusion follows from the historical
circumstances.

The Florida Supreme Court drew the current district—Congressional District 5—in 2015. The Court rejected a North-South configuration of the district that ran from Jacksonville to Orlando because it concluded that such configuration had been unconstitutionally tainted by improper partisan influences. League of Women Voters of Fla. v. Detzner, 172 So. 3d 363, 403 (Fla. 2015) ("Apportionment VII"). The court further held that the North-South version was not "necessary to avoid diminishing the ability of black voters to elect a candidate of their choice." Id. Consequently, the court adopted the current East-West version. Id. at 405-06. While acknowledging that the new configuration was not a "model of compactness," id. at 406 (internal quotation marks omitted), the Court concluded that it would not "diminish the ability of black voters to elect a candidate of their choice." Id. at 405. The Court explained that the non-compact shape was necessary because of "geography" and "other constitutional requirements such as ensuring that the apportionment plan does not deny the equal opportunity of racial or language minorities to participate in the political process or diminish their ability to elect representatives of their choice." Id. at 406 (citation omitted). Thus, it is clear that race considerations predominated in the drawing of the current district. And because the House seeks to retain the district in large measure to avoid diminishing of minority voting power, race considerations likewise predominated in creationing proposed Congressional District 3.

Third, it is obvious, given the location of minority neighborhoods and precincts, that district lines in both Jacksonville and Tallahassee were drawn specifically to capture minority populations and to combine them into one district. But according to the U.S. Supreme Court, "[a] reapportionment plan that includes in one district individuals who belong to the same race, but who are otherwise widely separated by geographical and political boundaries, and who may have little in common with one another but the color of their skin, bears an uncomfortable resemblance to political apartheid." *Shaw*, 509 U.S. at 647. By attempting to connect a minority population in Jacksonville with a faraway minority population in Tallahassee and surrounding areas, proposed Congressional District 3 does precisely what the Supreme Court condemns.

Because the Florida Supreme Court subordinated traditional districting criteria to avoid diminishment of minority voting power, Congressional District 3 is a racial gerrymander whichcan survive constitutional challenge only if the Legislature can prove that "its race-based sorting of voters serves a 'compelling interest' and is 'narrowly tailored' to that end." *Cooper*, 137 S. Ct. at 1464. The Legislature cannot meet that exacting burden here.

The U.S. Supreme Court has long assumed, without definitively deciding, that complying with the Voting Rights Act ("VRA") is a compelling interest. *Id.* at 1469. In this case, however, there is no good reason to believe that the VRA requires Congressional District 3. According to the U.S. Supreme Court in *Bartlett v. Strickland*, Section 2 is satisfied only when a compact



majority of minority citizens can be drawn into a single district. 556 U.S. 1, 26 (2009) (plurality). But there is no configuration in any proposal put forward in any public map that we are aware of that has created a majority-minority district in northern Florida.

Section 2 of the VRA does not require Congressional District 3. As both the U.S. Supreme Court and the Florida Supreme Court have noted, Section 2 prohibits the dilution of minority votes where a minority group is "sufficiently large and geographically compact to constitute a majority in some reasonably configured legislative district." *Cooper*, 137 S. Ct. at 1470 (internal quotation marks omitted); *see also Thornburg v. Gingles*, 478 U.S. 30, 50 (1986); *In re Senate Joint Resolution of Legislative Apportionment 1176*, 83 So. 3d 597, 622-23 (Fla. 2012) ("*Apportionment I*"). Congressional District 3 is not a reasonably configured district, and in any event, it does not contain a minority group that is sufficiently large and geographically compact to constitute a majority.

Nor does Section 5 of the VRA require Congressional District 3. Before the U.S. Supreme Court invalidated the VRA's coverage formula in *Shelby County v. Holder*, 570 U.S. 529, 553-57 (2013), Florida was not a covered jurisdiction under Section 5, but five Florida counties were: Collier, Hardee, Hendry, Hillsborough, and Monroe. None of those counties are in Congressional District 3. Moreover, even assuming that compliance with the VRA is a compelling interest, it is doubtful that "continued compliance with [Section] 5 remains a compelling interest" in light of "*Shelby County v. Holder*." *Ala. Legis. Black Caucus v. Alabama*, 575 U.S. 254, 276 (2015).

The U.S. Supreme Court has never held or assumed that compliance with a state non-diminishment requirement is a compelling interest sufficient to withstand strict scrutiny under the Fourteenth Amendment's Equal Protection Clause. But even assuming that adherence to the non-diminishment provision of the Florida Constitution could be a compelling interest, and even assuming that Congressional District 3 is narrowly drawn to accomplish that interest, the non-diminishment provision of the Florida Constitution simply does not require Congressional District 3. Article III, Section 20(a) provides that "districts shall not be drawn with the intent or result of denying or abridging the equal opportunity of racial or language minorities to participate in the political process or to diminish their ability to elect representatives of their choice."

This section contains two relevant provisions: the first is the non-vote-dilution provision ("districts shall not be drawn with the intent or result of denying or abridging the equal opportunity of racial or language minorities to participate in the political process"), and the second is the non-diminishment provision ("districts shall not be drawn . . . to diminish their ability to elect representatives of their choice"). The Florida Supreme Court has held that the non-vote-dilution provision mirrors Section 2 of the VRA. *Apportionment I*, 83 So. 3d at 619-23.

In addition, when Article III, Section 20(a) is read in this context, it becomes apparent that the group referenced in the latter non-diminishment provision is the very same group of "racial or language minorities" referenced in the former non-vote-dilution provision. The word "their" in the non-diminishment provision necessarily refers back to the "racial or language



minorities" in the non-vote-dilution provision. Because the non-vote-dilution provision mirrors Section 2 of the VRA, and because Section 2 only applies to districts that contain a minority group that is sufficiently large and geographically compact to constitute a majority, the non-diminishment provision should also apply to those kinds of districts. Because Congressional District 3 does not contain a minority group that is sufficiently large and geographically compact to constitute a majority, Article III, Section 20(a)'s non-diminishment provision does not apply.¹

With this reading, both Article III, Section 20(a)'s non-vote-dilution provision and non-diminishment provision work in tandem. The non-vote-dilution provision allows minority groups to form geographically compact districts where appropriate. *See Gingles*, 478 U.S. at 50-51 (requiring, additionally, political cohesion of the minority group and bloc voting of the majority group). The non-diminishment provision allows minority groups to maintain those districts where appropriate. *See Reno v. Bossier Parish Sch. Bd.*, 520 U.S. 471, 477-80 (1997). In other words, the non-vote-dilution provision goes into effect when a reasonably cohesive district *could be formed*, and the non-diminishment provision goes into effect *once the district has been formed*.

This reading of Article III, Section 20(a)'s non-diminishment provision to refer to "racial or language minorities" in the non-vote-dilution provision flows from the text of the Florida Constitution. It also gives the Florida Constitution the best chance to avoid federal constitutional concerns—specifically, whether drawing congressional districts with race as a predominant factor violates the Equal Protection Clause of the U.S. Constitution. *See Cooper*, 137 S. Ct. 1463-64, 1482 (invalidating two North Carolina congressional districts).

In sum, I respectfully ask that you consider the legal objections to Congressional District 3. I also respectfully ask that you include in the legislative record Governor DeSantis's advisory opinion request to the Florida Supreme Court and the Governor's brief before the Florida Supreme Court.

Sincerely,

Ryan Newman General Counsel

1

To the extent that Article III, Section 20(a)'s non-diminishment provision parallels Section 5 of the VRA, it should be noted that when Congress compiled in 1965 an extensive record of racial discrimination in state electoral processes to justify Section 4 and 5's "strong medicine" and "extraordinary measures to address an extraordinary problem." *Shelby County*, 570 U.S. at 534-35; *see also South Carolina v. Katzenbach*, 383 U.S. 301, 329-32 (1966?). When Florida voters approved Article III, Section 20(a), they did not have before them a similar record of pervasive, flagrant, widespread, or rampant discrimination.



Case 4:22-cv-00109-AW-MAF Document 156-10 Filed 05/19/23 Page 7 of 7

DRAFT // ATTORNEY WORK PRODUCT

cc: Honorable Chris Sprowls
Speaker, Florida House of Representatives
400 South Monroe Street
Tallahassee, Florida 32399



EXHIBIT 11

From: noreply@lobbytools.com

Sent: Wednesday, April 13, 2022 4:48 PM EDT

To: Kopelousos, Stephanie; Kapusta, Annalise

Subject: Congressional Map Submission from Gov. DeSantis - Joint Legislative Auditing

The Governor's Office has submitted their proposed congressional redistricting map to the legislature.

Memo from Chair Rodrigues: Map Submission from Gov. DeSantis https://lobby.tools/3JK6mNQ

Letter from Governor's General Council Ryan Newman to Chair Rodrigues re: Governor's map https://lobby.tools/3jzHs8T

Memorandum To: All Senators From: Ray Rodrigues

Subject: Congressional Map Submission from Governor DeSantis

Date: April 13, 2022

As the President indicated earlier this week, the Office of the Governor has drafted a proposed congressional map for our consideration during next week's special session. This proposal comes following meaningful discussions with our Senate legal counsel. Tuesday afternoon, the Governor's staff briefed me on their submission. You can find the Governor's map here, and I have attached the legal memorandum that accompanied the submission.

The Governor's staff has agreed to provide the same briefing before the Senate Committee on Reapportionment on Tuesday, April 19, at 1:30 p.m. in 412 Knott.

After thoroughly reviewing the Governor's submission and a discussion with our legal counsel, I have determined that the Governor's map reflects standards the Senate can support. As such, I intend to introduce the map as a bill for consideration during the special session. I have asked Senate Counsel Dan Nordby to prepare a legal memorandum outlining his analysis of the Governor's submission, which we will provide for your review.

I would like to thank Governor DeSantis and his staff who have worked very hard to produce a congressional map that incorporates many of the features of the map that previously passed the Senate with bipartisan support. As we have stated from the beginning, the goal is to produce a congressional map for our state that gains majority votes on the House and Senate floors, is signed by the Governor and becomes law according to the consensus process outlined in our constitution.

Thank you for your attention to this important issue. I wish you a restful weekend as we celebrate Easter and Passover with family and friends, and I look forward to seeing you next week.

2022 Redistricting Materials: https://lobby.tools/3fTJzDh

To change your email alert settings or unsubscribe go to http://apps.lobbytools.com/tools/my.cfm?a=alerts

Please be advised, replies to this email will not be received. Please use the Help Center Button or contact a Lobbytools Customer Support Representative.

(C) COPYRIGHT 2022 LOBBYTOOLS, INC. ALL RIGHTS RESERVED. For additional usage or distribution

(C) COPYRIGHT 2022 LOBBYTOOLS, INC. ALL RIGHTS RESERVED. For additional usage or distribution permissions, contact sales@lobbytools.com (850) 915-0100 x2 http://www.lobbytools.com/

EXHIBIT 12

RON DESANTIS GOVERNOR STATE OF FLORIDA

Office of the Governor

THE CAPITOL
TALLAHASSEE, FLORIDA 32399-0001

www.flgov.com 850-717-9418

MEMORANDUM

To: Ron DeSantis, Governor of Florida

From: Ryan Newman, General Counsel, Executive Office of the Governor

Date: March 29, 2022

Re: Constitutionality of CS/SB 102, An Act Relating to Establishing the

Congressional Districts of the State

Congressional District 5 in both the primary and secondary maps enacted by the Legislature violates the Equal Protection Clause of the Fourteenth Amendment to the U.S. Constitution because it assigns voters primarily on the basis of race but is not narrowly tailored to achieve a compelling state interest.

"Just as the State may not, absent extraordinary justification, segregate citizens on the basis of race in its public parks, buses, golf courses, beaches, and schools," the U.S. Supreme Court has made clear that the State also "may not separate its citizens into different voting districts on the basis of race." *Miller v. Johnson*, 515 U.S. 900, 911 (1995) (internal citations omitted). "When the State assigns voters on the basis of race," the Court explained, "it engages in the offensive and demeaning assumption that voters of a particular race, because of their race, 'think alike, share the same political interests, and will prefer the same candidates at the polls." *Id.* at 911-12 (quoting *Shaw v. Reno*, 509 U.S. 630, 647 (1993)).

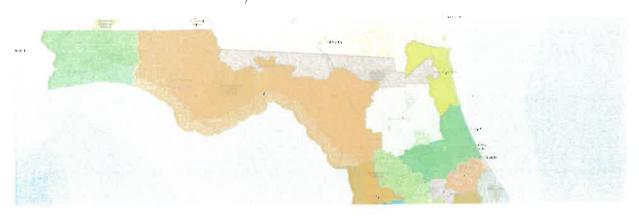
For these reasons, the Court has interpreted the Equal Protection Clause of the Fourteenth Amendment to the U.S. Constitution to prohibit state legislatures from using race as the "predominant factor motivating [their] decision to place a significant number of voters within or without a particular district," *id.* at 916, unless they can prove that their "race-based sorting of voters serves a 'compelling interest' and is 'narrowly tailored' to that end," *Cooper v. Harris*, 137 S. Ct. 1455, 1464 (2017) (citation omitted). That race was the predominant factor motivating a legislature's line-drawing decision can be shown "either through circumstantial evidence of a district's shape and demographics or more direct evidence going to legislative purpose." *Miller*, 515 U.S. at 916.

Although non-adherence to traditional districting principles, which results in a non-compact, unusually shaped district, is relevant evidence that race was the predominant motivation of a legislature, such evidence is not required to establish a constitutional violation. "Race may predominate even when a reapportionment plan respects traditional principles, . . . if '[r]ace was the criterion that, in the State's view, could not be compromised,' and race-neutral considerations 'came into play only after the race-based decision had been made." Bethune-Hill v. Va. State Bd. of Elections, 137 S. Ct. 788, 798 (2017) (quoting Shaw v. Hunt, 517 U.S. 899, 907 (1996) (alteration in original)). "The racial predominance inquiry concerns the actual considerations that provided the essential basis for the lines drawn, not post hoc justifications the legislature in theory could have used but in reality did not." Id. at 799. A legislature "could construct a plethora of potential maps that look consistent with traditional, race-neutral principles," but "if race for its own sake is the overriding reason for choosing one map over others, race still may predominate." Id. It is the "racial purpose of state action, not its stark manifestation," that offends the Equal Protection Clause. Miller, 515 U.S. at 913.

In light of these well-established constitutional principles, the congressional redistricting bill enacted by the Legislature violates the U.S. Constitution. The bill contains a primary map and secondary map that include a racially gerrymandered district—Congressional District 5—that is not narrowly tailored to achieve a compelling state interest. *See generally* Fla. H.R. Comm. on Redist., recording of proceedings, at 0:00-2:55:19 (Feb. 25, 2022), https://thefloridachannel.org/videos/2-25-22-house-redistricting-committee/ (committee presentation and discussion of the maps later passed by the Legislature).

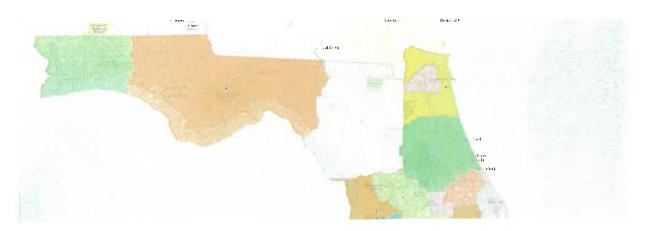
In the secondary map, which was the original map reported out of the House Congressional Redistricting Subcommittee, District 5 is a sprawling district that stretches approximately 200 miles from East to West and cuts across eight counties to connect a minority population in Jacksonville with a separate and distinct minority population in Leon and Gadsden Counties. The district is not compact, does not conform to usual political or geographic boundaries, and is bizarrely shaped to include minority populations in western Leon County and Gadsden County while excluding non-minority populations in eastern Leon County. Because this version of District 5 plainly subordinates traditional districting criteria to avoid diminishment of minority voting age population, there is no question that race was "the predominant factor motivating the legislature's decision" to draw this district. *Miller*, 515 U.S. at 916.

District 5 in the Secondary Map (Purple)



In response to federal constitutional concerns about the unusual shape of District 5 as it was originally drawn, and which is now reflected in the secondary map, the House Redistricting Committee drew a new version of District 5, which is reflected in the primary map. This configuration of the district is more compact but has caused the adjacent district—District 4—to take on a bizarre doughnut shape that almost completely surrounds District 5. The reason for this unusual configuration is the Legislature's desire to maximize the black voting age population in District 5. The Chair of the House Redistricting Committee confirmed this motivation when he explained that the new District 5 was drawn to "protect[] a black minority seat in north Florida." Fla. H.R. Comm. on Redist., recording of proceedings, at 19:15-19:26 (Feb. 25, 2022).

District 5 in the Primary Map (Purple)



Despite the Legislature's attempt to address the federal constitutional concerns by drawing a more compact district, the constitutional defect nevertheless persists. Where "race was the criterion that, in the State's view, could not be compromised, and race-neutral considerations came into play only after the race-based decision had been made," it follows that race was the predominant factor, even though the district

otherwise respects traditional districting principles. *Bethune-Hill*, 137 S. Ct. at 798 (cleaned up).

Such was the case here. Even for the more compact district, the Legislature believed (albeit incorrectly) that the Florida Constitution required it to ensure "a black minority seat in north Florida." Fla. H.R. Comm. on Redist., recording of proceedings, at 19:15-19:26 (Feb. 25, 2022). Specifically, according to the House Redistricting Chair, the primary map's version of District 5 is the House's "attempt at continuing to protect the minority group's ability to elect a candidate of their choice." *Id.* at 19:45-19:54. The Legislature thus used "an express racial target" for District 5 of a black voting age population sufficiently large to elect a candidate of its choice. *Bethune-Hill*, 137 S. Ct. at 800.

Because racial considerations predominated even in drawing the new District 5, the Legislature must satisfy strict scrutiny, the U.S. Supreme Court's "most rigorous and exacting standard of constitutional review." *Miller*, 515 U.S. at 920. And to satisfy strict scrutiny, the Legislature "must demonstrate that its districting legislation is narrowly tailored to achieve a compelling interest." *Id.* That, the Legislature cannot do.

There is no good reason to believe that District 5 needed to be drawn as a minority-performing district to comply with Section 2 of the Voting Rights Act (VRA), because the relevant minority group is not sufficiently large to constitute a majority in a geographically compact area. In the primary map, the black voting age population of District 5 is 35.32%, and even in the secondary map, with the racially gerrymandered, non-compact version of District 5, the black voting age population increases only to 43.48%. Compare Fla. Redist. 2022, H000C8019, https://bit.ly/3uczOXb (available at floridaredistricting.gov/pages/submitted-plans) (last visited Mar. 28, 2022), with Fla. Redist. 2022, H000C8015, https://bit.ly/36hFRBB (available at floridaredistricting.gov /pages/submitted-plans) (last visited Mar. 28, 2022). "When a minority group is not sufficiently large to make up a majority in a reasonably shaped district, § 2 simply does not apply." Cooper, 137 S. Ct. at 1472 (citing Bartlett v. Strickland, 556 U.S. 1, 18-20 (2009) (plurality opinion)); see also Thornburg v. Gingles, 478 U.S. 30, 50 (1986) (explaining that one of the threshold conditions for proving vote dilution under Section 2 is that the minority group is "sufficiently large and geographically compact to constitute a majority").

Nor is there good reason to believe that District 5 is required to be drawn to comply with Section 5 of the VRA. Section 5 is no longer operative now that the U.S. Supreme Court invalidated the VRA's formula for determining which jurisdictions are subject to Section 5. See Shelby Cnty. v. Holder, 570 U.S. 529, 553-57 (2013); see also Ala. Legis. Black Caucus v. Alabama, 575 U.S. 254, 279 (2015) (suggesting that continued compliance with Section 5 may not remain a compelling interest in light of Shelby County). In any event, even before the coverage formula was invalidated, the State of

Florida was not a covered jurisdiction subject to Section 5. *See In re Senate Joint Resolution of Legislative Apportionment 1176 (Apportionment I)*, 83 So. 3d 597, 624 (Fla. 2012). Only five counties in Florida were covered—Collier, Hardee, Hendry, Hillsborough, and Monroe—and none of them are in northern Florida where District 5 is located. *See id*.

The only justification left for drawing a race-based district is compliance with Article III, Section 20(a) of the Florida Constitution. But District 5 does not comply with this provision. Article III, Section 20(a) provides that "districts shall not be drawn with the intent or result of denying or abridging the equal opportunity of racial or language minorities to participate in the political process or to diminish their ability to elect representatives of their choice." The Florida Supreme Court has noted that these "dual constitutional imperatives follow almost verbatim the requirements embodied in the Federal Voting Rights Act." *Id.* at 619 (cleaned up). The first imperative, which prohibits districts that deny or abridge the equal opportunity of minority groups to participate in the political process, is modeled after Section 2 of the VRA, and the second imperative, which prohibits districts that diminish the ability of minority groups to elect representatives of their choice, is modeled after Section 5. *Id.* at 619-20.

Like the VRA, these provisions of the Florida Constitution "aim[] at safeguarding the voting strength of minority groups against both impermissible dilution and retrogression." *Id.* at 620. Although judicial interpretation of the VRA is relevant to understanding the Florida Constitution's non-dilution and non-diminishment provisions, the Florida Supreme Court nonetheless recognizes its "independent constitutional obligation" to interpret these provisions. *Id.* at 621.

Relevant here is the Florida Constitution's non-diminishment requirement. Unlike Section 5 of the VRA, this requirement "applies to the entire state." *Id.* at 620. Under this standard, the Legislature "cannot eliminate majority-minority districts or weaken other historically performing minority districts where doing so would actually diminish a minority group's ability to elect its preferred candidates." *Id.* at 625. The existing districts "serve[] as the 'benchmark' against which the 'effect' of voting changes is measured." *Id.* at 624 (cleaned up). Where a voting change leaves a minority group "less able to elect a preferred candidate of choice" than the benchmark, that change violates the non-diminishment standard. *Id.* at 625 (internal quotation marks omitted); *see also id.* at 702 (Canady, C.J., concurring in part and dissenting in part) (noting that the dictionary definition of "diminish" means "to make less or cause to appear less" (citation omitted)).

The Florida Supreme Court has acknowledged that "a slight change in percentage of the minority group's population in a given district does not necessarily have a cognizable effect on a minority group's ability to elect its preferred candidate of choice." *Id.* at 625. The minority population percentage in each district need not be

"fixed" in perpetuity. *Id.* at 627. But where the reduction in minority population in a given district is more than "slight," such that the ability of the minority population to elect a candidate of choice has been reduced (even if not eliminated), the Legislature has violated the Florida Constitution's non-diminishment requirement as interpreted by the Florida Supreme Court.

Given these principles, there is no good reason to believe that District 5, as presented in the primary map, complies with the Florida Constitution's nondiminishment requirement. The benchmark district contains a black voting age population of 46.20%, whereas the black voting age population of District 5 in the primary map is only 35.32%.1 Compare Fla. Redist. 2022, FLCD2016, https://bit.ly/3Iv6FeW (available at floridaredistricting.gov/pages/submitted-plans) (last visited Mar. 28, 2022), with Fla. Redist. 2022, H000C8019, https://bit.ly/3uczOXb (available at floridaredistricting.gov/pages/submitted-plans) (last visited Mar. 28, 2022). This nearly eleven percentage point drop is more than slight, and while the House Redistricting Chair represented that the black population of the district could still elect a candidate of choice, see Fla. H.R. Comm. on Redist., recording of proceedings, at 59:44-1:00:17 (Feb. 25, 2022), there appears to be little dispute that the ability of the black population to elect such a candidate had nevertheless been reduced, see id. at 1:00:18-1:00:58 (noting that the benchmark district performed for the minority candidate of choice in 14 of 14 previous elections and that the new district would not perform for the minority candidate of choice in one-third of the same elections).

Moreover, the House Redistricting Chair claimed that the only criterion that mattered was whether the new district still performed at all. *See id.* at 1:06:09-1:06:30 ("It is not a diminishment unless the district does not perform."); *see also id.* at 1:05:05-1:05:13 ("Is it less likely to perform? Honestly, I don't know."). But that view is plainly inconsistent with the Florida Supreme Court precedent described above, which prohibits any voting change that leaves a minority group "less able to elect a preferred candidate of choice." *Apportionment I*, 83 So. 3d at 625 (internal quotation marks omitted). In sum, because the reduction of black voting age population is more than slight and because such reduction appears to have diminished the ability of black voters to elect a candidate of their choice, District 5 does not comply with the non-diminishment requirement of Article III, Section 20(a) of the Florida Constitution. Therefore, compliance with the Florida Constitution cannot supply the compelling reason to justify the Legislature's use of race in drawing District 5 in the primary map.

¹ The benchmark district itself is a sprawling, non-compact racial gerrymander that connects minority communities from two distinct regions of the State; however, for purposes of this point, I assume that the district can be used as a valid benchmark against which to judge the new maps.

In the secondary map, by contrast, District 5 complies with the Florida Constitution's non-diminishment requirement, but in doing so, it violates the Equal Protection Clause of the Fourteenth Amendment to the U.S. Constitution. The U.S. Supreme Court has warned that a "reapportionment plan that includes in one district individuals who belong to the same race, but who are otherwise widely separated by geographical and political boundaries, and who may have little in common with one another but the color of their skin, bears an uncomfortable resemblance to political apartheid." *Shaw*, 509 U.S. at 647. As described earlier, District 5 in the secondary map does precisely this.

That the district is believed to be necessary to comply with the Florida Constitution's non-diminishment requirement does not alone suffice to justify the use of race in drawing bizarre, non-compact district boundaries for the sole purpose of cobbling together disparate minority populations from across northern Florida to form a minority-performing district. Mere compliance with a state constitutional requirement to engage in race-based districting is not, without more, a compelling interest sufficient to satisfy strict scrutiny. The Fourteenth and Fifteenth Amendments to the U.S. Constitution and the VRA, which enforces the Fifteenth Amendment, exist to prevent states from engaging in racially discriminatory electoral practices. Indeed, one such weapon that states long used, and that the VRA was designed to combat, "was the racial gerrymander – the deliberate and arbitrary distortion of district boundaries for racial purposes." *Id.* at 640 (cleaned up).

Here, the Florida Constitution's non-diminishment standard would be satisfied only by a sprawling, non-compact district that spans 200 miles and repeatedly violates traditional political boundaries to join minority communities from disparate geographic areas. Such a district is not narrowly tailored to achieve the compelling interest of protecting the voting rights of a minority community in a reasonably cohesive geographic area. As applied to District 5 in the secondary map, therefore, the Florida Constitution's non-diminishment standard cannot survive strict scrutiny and clearly violates the U.S. Constitution.

For the foregoing reasons, Congressional District 5 in both maps is unlawful.

EXHIBIT 13

Common Cause, et al. v. Cord Byrd

Audio Transcription

		Pag
Common Cause, et al.)	
)	
V •) 4:22-cv-109	
)	
Cord Byrd)	
)	
	OF AUDIO FILE	
	on Reapportionment	
'l'he Filoria		
	da Channel	
September		
September		
September	20, 2021	
September DIGITAL 1730 M Stree	20, 2021 EVIDENCE GROUP	

www.DigitalEvidenceGroup.comDigital Evidence Group C'rt 2023

202-232-0646

Common Cause, et al. v. Cord Byrd

Page 2
1 (Beginning of Video Recording.)
2 CHAIR RODRIGUES: Senate Committee on
3 Reapportionment will now come to the order.
4 Dana, please call the roll.
5 MS. IVEY: Chair Rodrigues.
6 CHAIR RODRIGUES: Here.
7 MS. IVEY: Vice Chair Broxson.
8 MR. BROXSON: Here.
9 MS. IVEY: Senator Bean.
10 MR. BEAN: Here.
11 MS. IVEY: Senator Bracy.
12 MR. BRACY: Here.
13 MS. IVEY: Senator Bradley.
MS. BRADLEY: Here.
15 MS. IVEY: Senator Burgess.
16 MR. BURGESS: Here.
MS. IVEY: Senator Gibson.
18 MS. GIBSON: Here.
19 MS. IVEY: Senator Harrell.
20 MS. HARRELL: Here.
21 MS. IVEY: Senator Rodriquez.
22 MS. RODRIQUEZ: Here.
MS. IVEY: Senator Rouson.
MR. ROUSON: Here.
25 MS. IVEY: Senator Stargel.

Common Cause, et al. v. Cord Byrd

	Page 3
1	MS. STARGEL: Here.
2	MS. IVEY: Senator Stewart.
3	MS. STEWART: Here.
4	MS. IVEY: The quorum is present, Mr.
5	Chair.
6	CHAIR RODRIGUES: Thank you. And let
7	the record show that Senator Bracy is excused
8	from today's meeting. Before we begin, please
9	silence your cellphones and all electronic
10	devices so that those don't go off during the
11	meeting.
12	And let me begin by saying, this is the
13	first time the senate committee has met with
14	an audience since the conclusion of the 2020
15	session. And I, for one, am happy to see you
16	back. Welcome back to the Florida State
17	Senate. With that, I'll start with
18	(Applause)
19	CHAIR RODRIGUES: Thank you, President.
20	Start with the observation that COVID-
21	19 precautions, where applicable, are being
22	taken. Anyone wishing to testify before the
23	committee must fill out an appearance card and
24	hand it to a member of the sergeant's office.
25	Should you waive your speaking time, your

Common Cause, et al. v. Cord Byrd

	Page 4
1	position will be read into the record.
2	Since this is our first meeting, I'd
3	like to start with the first agenda item and
4	introduce our committee staff. Then I'd like
5	to go to the members of our committee for them
6	to introduce themselves and say a few words,
7	if they would like.
8	So with our staff, I'll start with
9	staff director, who is sitting on my left,
10	your right, Jay Ferrin. And then on my right,
11	your left, is Jason Rojas, who is our special
12	counsel to our committee. Danna Ivey wave,
13	Dana is our committee administrative
14	assistant.
15	Yin Li (phonetic) wave, Yin and
16	Justin Icromueler (phonetic) are our policy
17	analysts. And Megan Magnole is our committee
18	legislative research assistant. And that is
19	our staff. We are blessed that Jay and Jason
20	have some experience in redistricting, and so
21	we're going to learn from their experience,
22	and their wisdom will help guide us on this
23	process.
24	Now let's move over to our members and
25	have our members introduce themselves. I'd

Common Cause, et al. v. Cord Byrd

	Page 5
1	like to start with President Bean at the end
2	and work our way down the row, if we could do
3	so.
4	MR. BEAN: Mr. Chairman, thank you so
5	much. I was trying not to make eye contact
6	with you so you would start on the other end,
7	but we did, and so I am pleased to start by
8	introducing myself. It's Aaron Bean. I
9	represent Jacksonville. It's good to see you
10	all, and it's good to see you in audience. It
11	is an historic day, and we are excited to have
12	you back and looking forward to working with
13	you in the chair the Chair and the
14	committee, Mr. Chairman.
15	MR. ROUSON: Good afternoon. Thank
16	you, Mr. Chairman, for this opportunity. I'm
17	Darryl Rouson, representing District 19,
18	portions of Hillsborough and Pinellas
19	Counties. Very proud to be here, very happy
20	to be here and be a part of this committee and
21	the whole reapportionment/redistricting
22	process.
23	Some of you know I served on
24	redistricting in 2010 when we traveled the
25	state to make sure that we got input of

Common Cause, et al. v. Cord Byrd

	Page 6
1	citizens, residents, and voters. I look
2	forward to working with the staff to develop
3	constitutional maps that are fair to
4	everybody. Thank you.
5	MS. STEWART: Good afternoon. I'm
6	Senator Linda Stewart. I'm from Orlando,
7	Orange County, and I am pleased to have been
8	chosen to serve on this very notable
9	committee. I know that we all are going to
10	strive to make it a fair and open process.
11	And I know everyone here is interested in
12	making sure that happens.
13	I did, too, also serve on a
14	redistricting committee when I was in the
15	County Commission. It's a very tough job.
16	It's not something that is particularly easy.
17	But you can in the end come to a resolution
18	that everybody could be pleased with, and I'm
19	hoping that will happen with this committee.
20	So thanks thank you very much.
21	Thank you, Mr. Chair, and good
22	afternoon to everyone and all of my Senate
23	colleagues. It's exciting to see you back for
24	committees. And this is not my first how
25	should I say redistricting, and so I'm

Common Cause, et al. v. Cord Byrd

	Page 7
1	excited to be a part of this committee again
2	this year and certainly glad to see that Jay
3	is our leading staff. I burned the carpet ten
4	years ago going back and forth to his office.
5	So I'm looking forward to hopefully, I
6	won't have to do it as much.
7	Looking forward, of course, to our
8	constitutional duty, certainly, on behalf of
9	the citizens of the State of Florida in terms
10	of reapportionment and using that data which
11	has phenomenally increased our population and
12	certainly gives us the opportunity.
13	And I expect that we will do the right
14	thing on behalf of the people of State of
15	Florida and their representation. And I'm
16	ready to rock and roll. Thank you, Mr. Chair.
17	MR. BROXSON: Mr. Chair, Doug Broxson
18	in District 1. And frankly, when I heard you
19	were appointed to be chair, my heart jumped
20	because I think all the members on both sides
21	of the aisle saw your performance over the
22	last couple years, how fair and deliberate and
23	how you invest in every issue. And I think
24	you positioned yourself to deliver very
25	deliberate constitutional maps.

Common Cause, et al. v. Cord Byrd

	Page 8
1	I would have to say, being from
2	District 1 that my district was part of the
3	first redistricting in which there were two
4	counties, St. Johns and Escambia, so we've got
5	a little bit more work to do than then, but
6	I'm looking forward to your leadership, sir,
7	and serving under you is an honor.
8	CHAIR RODRIGUES: Thank you. I'm Ray
9	Rodrigues. I represent District 27 in the
10	Florida State Senate, which is Lee County in
11	southwest Florida. I'm excited for this
12	opportunity.
13	Thank you very much, Mr. Chair, and
14	happy happy Monday, everybody. It's good
15	to be back in the capital and see all your
16	smiling faces. Nobody better could have been
17	picked to lead this once-in-a-decade process,
18	Chairman Rodriques, and very excited to have
19	the honor and the massive responsibility to be
20	able to endeavor on this with you. Thank you.
21	MS. RODRIGUEZ: Good afternoon, Mr.
22	Chairman, and thank you for having me on this
23	committee. My name is Ana Marie Rodriguez,
24	and I'm the state senator for District 39,
25	which includes portions of West Miami-Dade

Common Cause, et al. v. Cord Byrd

	Page 9
1	County and all of Monroe County, so it is the
2	southern-most district in the State of Florida
3	and in the United States, and it's an honor to
4	be here on this committee. Thank you.
5	MS. HARRELL: Thank you very much, Mr.
6	Chairman. I'm Senator Gayle Harrell. I
7	represent District 25, which is Martin, St.
8	Lucie, and parts of Palm Beach County. And I
9	am so delighted to be on this
10	redistricting/reapportionment committee. This
11	is my third time around redistricting. Maybe
12	Senator Bean and I share that, whether you
13	were here in 2010, I don't remember.
14	But we this is the third time
15	around. I am excited to be a part of this
16	amazing committee and the wonderful people on
17	it.
18	This will be a very fair, open process.
19	I have every confidence that we will come up
20	with constitutional maps that meet every
21	requirement we have under Fair Districts, and
22	I have full confidence in the committee and
23	our wonderful staff. And I look forward to
24	working with you, Mr. Chairman, and our
25	various vice chairs and subcommittee chairs to

Common Cause, et al. v. Cord Byrd

	Page 10
1	make this the best ever. Thank you.
2	MS. BRADLEY: Thank you, Mr. Chairman.
3	My name is Jennifer Bradley. I am the state
4	senator for District 5, which is includes
5	11 rural counties across north Florida calling
6	Clay County home. It is a tremendous honor to
7	be a part of this committee. It is, as
8	Senator Burgess said, it's a once-in-a-decade
9	process, and it's constitutionally required,
10	and it's a weighty responsibility that we take
11	on. And it's one that we take very, very
12	seriously. And I just couldn't think of a
13	better group to be thoughtful and to be led by
14	just very capable staff. And I look forward
15	to a great process with great dialogue and
16	input, so look forward to it. Thank you.
17	MS. STARGEL: Good afternoon. I'm
18	Kelli Stargel. I represent District 22, which
19	is North Polk/South Lake County. Also had the
20	honor of serving on the redistricting
21	committee back in 2010. Looking forward to
22	the process this time, looking forward to your
23	leadership, Chairman, and and so let's get
24	to work.
25	CHAIR RODRIGUES: Thank you, members,

Common Cause, et al. v. Cord Byrd

	Page 11
1	and since they were too humble to say so, I
2	will say this: Senator Bradley will be
3	chairing our Select Subcommittee on
4	Congressional Reapportionment, and Senator
5	Burgess will be chairing our Select
6	Subcommittee on Legislative Reapportionment.
7	And I look forward to working with both of
8	you. And I am very excited for the makeup of
9	this committee.
10	I think the President has done a
11	tremendous job of ensuring that the entire
12	state has representation. If you look, we've
13	got representation from northwest Florida,
14	northeast Florida, southeast Florida,
15	southwest Florida, I-4 Corridor, and the
16	heartland of Florida.
17	We've got urban districts represented;
18	we've got rural districts represented. I
19	really feel like if you take the cross section
20	of Florida, the President's done a good job of
21	putting together a committee that represents
22	citizens in every one of those sections.
23	So the job in front of us is going to
24	be a tremendous one, and before we begin, I'd
25	like to just take a moment and talk about the

Common Cause, et al. v. Cord Byrd

	Page 12
1	task that we are going to be embarking on. As
2	senators appointed to this committee, we have
3	the responsibility of guiding our chamber
4	through the process of fulfilling our
5	constitutional obligation to redraw
6	legislative and congressional district
7	boundaries.
8	The last time the legislature embarked
9	on this task, it was the first time since the
10	adoption of the amendments governing the
11	standards for redrawing of legislative and
12	congressional districts, which have since been
13	codified in Article III, Sections 20 and 21 of
14	the Florida Constitution.
15	Those that came before us did not have
16	the benefit of how the Florida Supreme Court
17	would interpret those standards or a true
18	understanding of the role the judiciary would
19	play. Some hard lessons were learned through
20	that previous cycle, and I believe we will
21	learn from those lessons.
22	The Florida Supreme Court's
23	interpretation of the then brand-new
24	amendments fundamentally altered the way we do
25	redistricting here in the State of Florida.

Common Cause, et al. v. Cord Byrd

	Page 13
1	The Court relied on geometric compactness,
2	consistent use of political and geographic
3	boundaries, equal population, and functional
4	analysis of minority districts to serve as
5	objective indicators of intent when reviewing
6	a plan or district. The Court summarily
7	rejected the use of subjective principles,
8	such as communities of interest, partisan
9	favoritism, partisan proportionality, and
10	incumbent protection.
11	The Court, also, expanded the role of
12	the judiciary in the redistricting process.
13	The Court limited legislative privilege to
14	allow for the deposition of sitting
15	legislators and compelled evidence and
16	testimony from nonparty political consultants
17	not directly involved in the legislative
18	decision-making process.
19	Ultimately, after considering both
20	direct and circumstantial evidence obtained
21	through discovery and depositions of
22	legislators, staff, and nonparty political
23	consultants, the State Supreme Court of
24	Florida ruled that the legislatures, senate,
25	and congressional plans had been drawn with

Common Cause, et al. v. Cord Byrd

	Page 14
1	improper intent.
2	The concurred with a trial court's
3	finding, and I'm quoting from the trial court
4	in the Apportionment 7 decision when it wrote,
5	"Political consultants or operatives did, in
6	fact, conspire to manipulate and influence the
7	redistricting process. They accomplished this
8	by writing scripts and organizing groups of
9	people to attend public hearings to advocate
10	for adoption of certain component or
11	characteristics in the maps and by submitting
12	maps, impartial maps, through the public
13	process. They made a mockery of the
14	legislature's proclaimed transparent and open
15	process of redistricting by doing all of this
16	in the shadow of that process."
17	After finding the plans to have been
18	drawn with unconstitutional and improper
19	intent, the Court flipped the burden of proof.
20	Legislative deference was lost, and the
21	presumption of constitutionality of the
22	legislature's redistricting plans was gone.
23	Fortunately, we now have the insight
24	into both the judiciary's expanded scope of
25	review and how courts have interpreted and

Common Cause, et al. v. Cord Byrd

	Page 15
1	applied the constitutional standards related
2	to redistricting.
3	I intend for this committee to conduct
4	the process in a manner that is consistent
5	with case law that developed during the last
6	decade is beyond reproach and free from any
7	hint of constitutional excuse me free
8	from any hint of unconstitutional intent. I
9	agree with the Florida Supreme Court when it
10	said, "Legislative apportionment is primarily
11	a matter for legislative consideration and
12	determination."
13	The Court has indicated that it will
14	defer to the legislature's decision to draw a
15	district in a certain way, so long as that
16	decision does not violate the constitutional
17	requirements, and it is my intention to
18	strictly adhere to the constitutional
19	requirements so that our legislative
20	discretion is preserved.
21	When we've talked about the issues of
22	communication and record retention, it is
23	important moving forward that all senators
24	should be aware that in prior redistricting
25	cycles, significant litigation has followed

Common Cause, et al. v. Cord Byrd

	Page 16
1	passage of new maps. Sitting legislators may
2	be compelled to produced records or to be
3	subject to questioning under oath about
4	conversations with colleagues, about
5	conversations with legislative staff, or with
6	outside parties who may attempt to persuade
7	the legislature to pass maps or disfavor
8	that favor or disfavor a political party or an
9	incumbent.
10	Senators should take care to insulate
11	themselves from interests that may
12	intentionally or unintentionally attempt to
13	inappropriately influence the redistricting
14	process. Senators should continue to adhere
15	to the Records Retention Policy as directed by
16	Article I, Section 24 of the Florida
17	Constitution, Section 11.0431 of the Florida
18	Statutes, and Senate Rule 1.48.
19	Senators and staff should, also, be
20	mindful that correspondence, emails, texts,
21	and other electronic communications related to
22	the enactment of new districts, whether sent
23	or received, on official senate accounts or
24	devices or personal email accounts or devices,
25	may be a permanent or archival value, and

Common Cause, et al. v. Cord Byrd

	Page 17
1	those records should be preserved accordingly.
2	If you have questions about record
3	retention, I encourage you to contact our
4	Senator General Counsel for guidance.
5	As we move forward, we're going to look
6	at what the approach to this process will be.
7	While remaining to committed to having an
8	open, transparent, and interactive process, we
9	are taking steps to safeguard against the kind
10	of shadow process that occurred in the last
11	cycle. We will protect our process against
12	the astroturfing that occurred in the past
13	where partisan, political operatives from both
14	parties wrote scripts and recruited speakers
15	to advocate for certain plans or district
16	configurations to create a false impression of
17	a wide-spread grassroots movement.
18	Anyone testifying before our committee
19	or select subcommittees must disclose certain
20	information. In addition to stating whether
21	or not they are a registered lobbyist,
22	speakers must disclosed whether or not they
23	received compensation or anything of value
24	travels, meals, lodgings, et cetera as part
25	of or exchange for their testimony. This

Common Cause, et al. v. Cord Byrd

	Page 18
1	policy is being adopted senate-wide in the
2	form of revised appearance cards.
3	To prevent secretive submissions by
4	partisan operatives, we are requiring publicly
5	submitted written comments, suggestions, and
6	maps with a signed form. This form must
7	contain the identity of the submitter.
8	Submitters must state whether or not they have
9	received any compensation or anything of value
10	from any groups or organizations that have an
11	interest in redistricting as part of or in
12	exchange for their comments, suggestions, or
13	map.
14	Submitter must list every person,
15	group, or organization they have collaborated
16	with on their comment, suggestion, or map.
17	And finally, submitters must acknowledge that
18	their communications and submissions may be
19	included, reviewed, and examined in all steps
20	of the legislative process until and even
21	after new district maps are enacted into law.
22	Additionally, our staff will not review
23	or consider publicly submitted comments,
24	suggestions, or maps for inclusion in their
25	work product unless and until a senator asks

Common Cause, et al. v. Cord Byrd

	Page 19
1	them to do so in writing. Publicly submitted
2	maps will be available on the joint website
3	the Senate is doing with the House,
4	www.floridaredistricting.gov, for members to
5	review.
6	Any member who requests staff to review
7	and consider such a submission should be
8	prepared to appear before a committee or its
9	select subcommittees and explain their
10	intentions for doing so. This is consistent
11	with all other aspects of our legislative
12	process and is akin to advocating for
13	inclusion of a policy in a proposed committee
14	bill.
15	My encouragement to each of you as
16	committee members is to make yourself
17	accessible to the public who wishes to have
18	their maps considered so that you meet with
19	them, listen to them, and give them that
20	access.
21	Are there any questions before we
22	proceed to the presentations on our agenda?
23	Senator Gibson, you're recognized.
24	MS. GIBSON: Thank you, Mr. Chair.
25	During the last redistricting cycle, there was

Common Cause, et al. v. Cord Byrd

	Page 20
1	a particular email address that we used to
2	send any emails or that we received related
3	to redistricting. There was this one
4	depository for forwarding those emails. Is
5	that will that be the case this time, or
6	can you clarify how such emails get sent?
7	Clarify, please. Sorry.
8	CHAIR RODRIGUES: And thank you for the
9	question. That is a good question. What we
10	have had staff do is prepare a response that
11	can be given to those who contact us directly
12	on the subject of redistricting. The response
13	will direct the contactor to the
14	www.floridaredistricting.gov website and ask
15	them to place their idea onto that website.
16	That website will serve as the official
17	repository of all our redistricting data.
18	What I have done as an individual senator is
19	created a redistricting file, and each person
20	who contacts me gets that response, and then
21	their email goes into my redistricting file so
22	that it is archived and available in the
23	future.
24	MS. GIBSON: Thank you.
25	CHAIR RODRIGUES: Sure.

Common Cause, et al. v. Cord Byrd

	Page 21
1	MS. GIBSON: May I have a follow-up for
2	clarity, please?
3	CHAIR RODRIGUES: Yeah.
4	MS. GIBSON: Thank you. And I
5	didn't I forgot to say my district when I
6	first introduced myself. I want to make sure
7	everyone knows Duval is in the house. Senator
8	Bean has a portion of Jacksonville, and I have
9	the other.
10	On the I talked about burning the
11	carpet in the last cycle, but it was for
12	amendments that I wanted to make with staff,
13	and so in your in your explanation, that is
14	still a legal process as a part of this
15	committee for any any senator, actually,
16	this committee or not, correct?
17	CHAIR RODRIGUES: That is correct.
18	MS. GIBSON: All right. Thank you very
19	much.
20	CHAIR RODRIGUES: Senator Stewart,
21	you're recognize for a question.
22	MS. STEWART: For clarification, so a
23	grassroots organization comes to me and asks
24	would I submit a map on their behalf, is that
25	form something that would have to be filled

Common Cause, et al. v. Cord Byrd

	Page 22
1	out as and come with the map that I they
2	ask me to submit?
3	CHAIR RODRIGUES: The grassroots
4	organization would need to submit that map
5	through the Florida Redistricting.gov website,
6	and then they would need to ask you to be the
7	sponsor of it.
8	And so they would need to complete
9	whatever is required to submit it on the
10	website, and there's as you go onto the
11	website, there are cues that will guide you
12	through the process. And once they've
13	completed that, then they can meet with you
14	and lobby you to champion their map, in which
15	case you can move forward, bring that map
16	forward, and say, I wish to sponsor this as
17	either a part of the process or as an
18	amendment, whatever the case may be.
19	Senator Rouson, you look like you may
20	have a question.
21	MR. ROUSON: Yes, thank you, Mr. Chair.
22	You indicated in your introductory remarks
23	that this would be an open and interactive
24	process. Could you expound upon interactive?
25	I expect that means the public will be able to

Common Cause, et al. v. Cord Byrd

	Page 23
1	participate both through comments, testimony,
2	and submission of maps. But is there any
3	other opportunity for public participation?
4	CHAIR RODRIGUES: The examples that
5	you've given are what has been contemplated
6	and agreed upon so far between the Florida
7	Senate and the Florida House.
8	So to begin with, we've agreed and
9	what's different in this cycle than in the
10	previous cycle is that the Senate and the
11	House are using the same vendor; we're using
12	the same software. As a result of that, we
13	can do a joint website to receive all of the
14	public submissions.
15	We will have committee meetings, which
16	will as all committee meetings are be
17	publicly noticed and have the opportunity for
18	public comment. So the public will have that
19	opportunity. And of course, the public can
20	reach out to any of us as individual senators
21	to meet with us and ask us to champion their
22	ideas that they have submitted through the
23	website.
24	MR. ROUSON: And thank you, Mr.
25	Chair for that explanation. Is there any

Common Cause, et al. v. Cord Byrd

	Page 24
1	guidance on how to handle media inquiries or
2	citizen inquiries of individual senators?
3	CHAIR RODRIGUES: The only guidance
4	that I've seen put together so far is the
5	guidance that directs them to put their ideas
6	into the interactive website. If we need
7	additional guidance, I'm sure we can work with
8	staff to come up with it.
9	MR. ROUSON: And do you anticipate
10	that you know, last time when we did this,
11	we took this show on the road, to borrow a
12	term, and people were able to come to their
13	local arena or venue to testify. Is there any
14	thought to virtual appearances by members of
15	the public?
16	CHAIR RODRIGUES: Both of those
17	concepts are still under consideration at this
18	time.
19	Do we have any questions on this side?
20	Seeing none, we'll move on to Agenda Item 2,
21	Tab 2. We'll actually go ahead and do Tabs 2,
22	3, and 4. And I'm going to recognize our
23	staff director, Mr. Ferrin, for presentations
24	on our committee's jurisdiction, redistricting
25	terminology, timeline, and on the census and

Common Cause, et al. v. Cord Byrd

	Page 25
1	census data. Mr. Ferrin, you're recognized.
2	MR. FERRIN: Thank you, Mr. Chairman,
3	and good afternoon, members. Happy to be here
4	or back here.
5	I wanted to we wanted to start out
6	today with a general overview of the committee
7	process, committee jurisdiction. Get make
8	sure everyone's familiar with a lot of the
9	terminology we'll use throughout this process.
10	I know a lot of you have been involved in it
11	in different capacities in the past, but this
12	is probably a good opportunity for a refresher
13	and review of the basic subject matter.
14	So today's presentations are a high-
15	level orientation of what redistricting is and
16	why we do it. I anticipate that in subsequent
17	meetings we'll have opportunities to delve a
18	little further into more detail on the legal
19	environment, the way that we measure the
20	criteria that we'll be using and talking about
21	today, and the methodology that we'll use to
22	draw districts.
23	So to begin with the committee's
24	jurisdiction, the Senate Committee on
25	Reapportionment creates redistricting plans

Common Cause, et al. v. Cord Byrd

Audio Transcription

	Page 26
1	for the Florida for Florida's congressional
2	and state legislative districts to account for
3	population shifts revealed by data from the
4	2020 census. As you know, we do this every
5	ten years, as directed by the Florida
6	Constitution, which states that the
7	legislature, at its regular session in the
8	second year following each decennial census,
9	shall apportion the state in accordance with
10	the constitution of the state and of the
11	United States.
12	This cycle of our regular session will
13	begin on January 11th, 2022, and as the census
14	data that was released in a Legacy format on
15	August 12th and formally delivered on
16	September 16th revealed, Florida grew by about
17	2.7 million people and gained one additional
18	seat in Congress. For various reasons that
19	we'll discuss later today, this data was
20	delivered more than four months after the
21	April 1st, 2021, deadline prescribed in
22	federal law.
23	The data that was released in August
24	was the same data that was delivered last
25	week. The difference between a Legacy format

www.DigitalEvidenceGroup.comDigital Evidence Group C'rt 2023

Common Cause, et al. v. Cord Byrd

	Page 27
1	data and the formal release that we got last
2	week is that the Legacy data is coded in a
3	series of tables. They're unformatted,
4	without clear field labels, and so they have
5	to be processed in order to be useful. The
6	formal data release is a much more pre-
7	formatted and user-friendly format that's
8	currently available on data.census.gov and is
9	being added to our redistricting software.
10	We can jump to the constitutional
11	authority for redistricting. The legislature
12	and its committees drive the authority to
13	redraw congressional districts from the
14	elections clause of the United States
15	Constitution. It directs state legislatures
16	to regulate the times, places, and manner of
17	conducting elections for Congress.
18	We derive our authority to redraw state
19	legislative districts from Article III,
20	Section 16 of the Florida Constitution, which
21	directs the legislature to adopt a
22	redistricting plan for state legislative
23	districts in the second year after each
24	census. In this case, that would be 2022.
25	As I previously mentioned, the regular

Common Cause, et al. v. Cord Byrd

	Page 28
1	session will begin on January 11th. In
2	redistricting years, the regular session has
3	always started in January rather than March,
4	and this is to afford the greatest amount of
5	time possible for adoption and implementation
6	of redistricting plans.
7	One of the questions that usually pops
8	up at some point during this process is, what
9	is the difference between reapportionment and
10	redistricting. They're frequently used
11	interchangeably, and for all intents and
12	purposes mean the drawing of new district
13	boundaries for the purposes of representation.
14	The term redistricting refers to the process
15	by which boundaries of electoral districts are
16	redrawn to adjust for uneven population growth
17	revealed by the latest decennial census.
18	State legislatures, county commissions, and
19	city commissions redistrict.
20	Reapportionment is the process of
21	assigning seats in a legislative body amongst
22	preexisting political subdivisions such as
23	states or counties. Following each census,
24	the 435 seats in the United States House of
25	Representatives are apportioned to each state

Common Cause, et al. v. Cord Byrd

Audio Transcription

	Page 29
1	based on state population. Each state gets at
2	least one seat, but the larger the state
3	population, the more congressional
4	representation the state will receive.
5	As I mentioned, based on the 2020
6	census, Florida received an additional seat to
7	bring the total number to 28, and that's in
8	the U.S. House. We have two United States
9	Senate representatives, as well.
10	The term reapportionment gets used in
11	Florida because it's used to assign because
12	Florida used to assign districts based on
13	county boundaries. Article III, Section 16 of
14	the Florida Constitution, also, refers to the
15	process of redrawing State House and State
16	Senate districts as legislative apportionment.
17	So aside from the constitutional
18	requirements to redraw boundaries every ten
19	years, why do we do this? The primary reason
20	is to comply with the equal population
21	requirements of the United States and Florida
22	Constitutions. The equal population standard
23	for the congressional districts is based on
24	Article I, Section 2 of the United States
25	Constitution, as interpreted by the U.S.

www.DigitalEvidenceGroup.comDigital Evidence Group C'rt 2023

Common Cause, et al. v. Cord Byrd

Audio Transcription

	Page 30
1	Supreme Court in Wesberry v. Sanders in 1964.
2	The Court stated that representatives
3	be chosen by the people of the several states
4	means that, as nearly as is practicable, one
5	person's vote in a congressional election is
6	to be worth as much as another's. This has
7	come to be known as the one-person, one-vote
8	principle and compels us to draw congressional
9	districts that have a population variance of
10	plus or minus one person.
11	The equal population standard for state
12	legislative districts is based on the 14th
13	Amendment's equal protection clause, as
14	interpreted by the United States Supreme Court
15	in Reynolds v. Sims in 1964.
16	The Court stated that because there is
17	a significantly larger number of seats in
18	state legislative bodies to be distributed
19	within a state than congressional seats, it
20	may be feasible to use the political
21	subdivision lines while still affording
22	adequate representation to all parts of the
23	state.
24	The Court, also, stated that
25	mathematical nicety is not a constitutional

www.DigitalEvidenceGroup.comDigital Evidence Group C'rt 2023

Common Cause, et al. v. Cord Byrd

Audio Transcription

	Page 31
1	requisite but nevertheless, states that the
2	overriding objective must be substantial
3	equality of the population amongst the various
4	districts. This has been interpreted and
5	applied to mean that districts should have no
6	more than a 10 percent difference in their
7	population.
8	Florida's Constitution also contains
9	provisions regarding equal population in
10	Article III, Section 20 and 21, which states
11	in Subsection B, the district shall be as
12	nearly equal in population as is practicable.
13	The equal population criteria contained
14	in the United States Constitution is contained
15	in Article I, Section 2, and in the Fourteenth
16	Amendment, but other redistricting criteria
17	exists in the Florida Constitution, the
18	Federal Voting Rights Act, and in Florida
19	statutes.
20	Protections against diminishment or
21	reduction in the ability of racial or language
22	minorities to elect representatives of their
23	choice are in the Florida Constitution and in
24	the Federal Voting Rights Act.
25	Prohibitions on drawing a plan or

www.DigitalEvidenceGroup.comDigital Evidence Group C'rt 2023

Common Cause, et al. v. Cord Byrd

	Page 32
1	district with intent to favor or just favor a
2	political party or incumbent are in the
3	Florida Constitution. Requirements for
4	districts to be contiguous are in contained
5	in the Florida Constitution.
6	Requestions for districts to be compact
7	are in the Florida Constitution, and
8	requirement for district boundaries to, where
9	feasible, utilize existing political and
10	geographic features are in the Florida
11	Constitution.
12	The requirement to use data from the
13	most recent decennial census is contained in
14	Section 11.031 of Florida Statutes and in
15	Article X, Section 8 of the Florida
16	Constitution.
17	The minority voting right excuse me.
18	The minority protections of the Voting Rights
19	Act are applied in the redistricting context.
20	The Voting Rights Act prohibits any state or
21	political subdivision from enacting a map that
22	results in the denial or abridgment of any
23	U.S. citizen's right to vote on account of
24	race, color, or status as a member of a racial
25	or language minority group. And it prohibits

Common Cause, et al. v. Cord Byrd

	Page 33
1	purposeful discrimination and protects against
2	retrogression or backsliding in the ability of
3	racial minorities to elect representatives of
4	their choice.
5	The Voting Rights Act contains a couple
6	of pertinent sections. Section 2 compels the
7	drawing of a majority/minority district or
8	excuse me compels the drawing of a district
9	that performs for racial and language minority
10	where what are known as the Gingles Conditions
11	are met. These conditions come from Thornburg
12	v. Gingles, a 1986 case out of North Carolina.
13	They require us to draw a performing
14	minority district where, one, a minority
15	population is geographically compact, and it's
16	sufficiently numerous to be a majority in a
17	single district; two, the minority population
18	is politically cohesive; three, the majority
19	votes sufficiently as a block to enable it to
20	usually defeat the minority-preferred
21	candidate; and four, under all of the
22	circumstances, minority population has less
23	opportunity than others to participate in the
24	political process and elect representatives of
25	its choice.

Common Cause, et al. v. Cord Byrd

	Page 34
1	The other pertinent section is Section
2	5, and Section 5 differs somewhat from Section
3	2 in that it doesn't necessarily compel the
4	creation of minority minority districts.
5	Rather, it prohibits purposeful discrimination
6	and protects against retrogression or
7	backsliding in the existing ability of racial
8	and language minorities to elect
9	representatives of their choice. It contains
10	a coverage formula that was applied to
11	determine if there was a history of
12	discrimination against racial or language
13	minorities in a particular jurisdiction.
14	In Florida, Hardee, Henry,
15	Hillsborough, and Monroe Counties were
16	coverage jurisdictions until the coverage
17	formula was invalidated by the United States
18	Supreme Court in 2013 in a case called Shelby
19	County v. Holder. It's worth noting that the
20	Shelby decision means that the pre-clearance
21	process established by the Voting Rights Act
22	is no longer in effect, but it does not affect
23	the validity of the diminishment standard in
24	the Florida Constitution.
25	The Florida Constitution contains

Common Cause, et al. v. Cord Byrd

Audio Transcription

	Page 35
1	several other provisions related to
2	redistricting. Article III, Section 16 is our
3	guidance to the the general rationale for
4	dividing House and Senate districts. It
5	requires the state to be divided in 30 or
6	30 to 40 contiguous and consequently-numbered
7	senatorial districts and into between 80 and
8	120 contiguous and consequently-numbered house
9	districts. A district is considered to be
10	contiguous if all of its territories in actual
11	contact and are uninterrupted by the territory
12	of another district. The courts have ruled
13	that contact at a corner or a right-angle is
14	insufficient, but territory may cross bodies
15	of water.
16	Consequently-numbered districts have
17	been interpreted to mean that districts cannot
18	skip numbers. We cannot, for example, number
19	all the Senate Districts with odd numbers. It
20	does not mean that District 1 has to share a
21	boundary with District 2 and District 2 has to
22	share a boundary with District 3 and so on and
23	so forth. And one other note on this is
24	provision in the constitution is that that
25	it technically does allow the state

www.DigitalEvidenceGroup.comDigital Evidence Group C'rt 2023

Common Cause, et al. v. Cord Byrd

	Page 36
1	legislative districts to overlap, either
2	partially or entirely. However, this has not
3	been done since the state switched to single-
4	member districts.
5	Moving on to Article III, Sections 20
6	and 21. These were added to the constitution
7	by the voters in 2010. Article III, Section
8	20, which deals with congressional, and
9	Section 21, which deals with legislative
10	provisions, prohibit line drawing that
11	intentionally favors or disfavors a political
12	party or incumbent. The sections, also,
13	afford protection to racial and language
14	minorities and provide additional standards
15	for the drawing of plans and districts.
16	Subsection A states that no
17	apportionment plan or district shall be drawn
18	with the intent to favor or disfavor a
19	political part of incumbent. Districts shall
20	not be drawn with the intent or a result of
21	denying or abridging the equal opportunity of
22	racial or language minorities to participate
23	in a pollical process or to diminish their
24	ability to elect representatives of their
25	choice. And then finally, districts shall

Common Cause, et al. v. Cord Byrd

	Page 37
1	be of consist of contiguous territory.
2	Subsection B states that unless
3	compliance with the standards of the
4	section subsection conflict with the
5	standards in Subsection A or with federal law,
6	districts shall be nearly equal in population
7	that is practicable. Districts shall be
8	compact, and districts shall, where feasible,
9	utilize existing political geographic
10	boundaries.
11	Subsection C clarifies that the order
12	in which the standards within Subsections A
13	and B are set forth shall not be read to
14	establish any priority of one standard over
15	the other within that subsection.
16	The criteria that we just went over has
17	been broken out into two tiers by the Florida
18	Supreme Court in Apportionment 1. Tier one
19	consists of the provisions contained in
20	Subsection A relating to diminishment and
21	intent to favor/disfavor a political party or
22	incumbent, as well as the contiguity
23	provision.
24	Tier two apply, unless these unless
25	they conflict with tier one or federal law,

Common Cause, et al. v. Cord Byrd

	Page 38
1	and these are dealing with the equal
2	population, district compactness, and
3	utilization of political and geographic
4	boundaries. And as I've already noted, as
5	long as they don't they cannot be read to
6	establish any one priority over another within
7	that tier.
8	We can take a breather or move on to
9	terminology.
10	CHAIR RODRIGUES: Do we have any do
11	the members have any questions? Yes, let's go
12	ahead and do questions before we move on.
13	Senator Gibson, you're recognized for a
14	question.
15	MS. GIBSON: Thank you, Mr. Chair. On
16	the districts shall be compact in tier two, I
17	know previously we used Reock scores, I think,
18	and Convex Hull scores ad nauseum, those
19	words. And so since it's not there's no
20	real definition in the materials that we have
21	that speaks to compactness, is there some
22	anticipation that or why did we use Convex
23	Hull and Reock scores?
24	And then, if you could talk about the
25	appropriateness of following that same method

Common Cause, et al. v. Cord Byrd

	Page 39
1	in this cycle. Thank you, Mr. Chair.
2	CHAIR RODRIGUES: You're recognized.
3	MR. FERRIN: Thank you, Mr. Chairman
4	and Senator Gibson. We you're correct. We
5	used a score called a Reock score, a Convex
6	Hull score, and then a Polsby-Popper score.
7	And those three scores are all on a they're
8	scored on a range of zero to one, so it's a
9	proportional measurement. They measure
10	different things.
11	Generally speaking, a Reock is going to
12	measure how much a district resembles a
13	circle. A Convex Hull is a test for,
14	basically, indentations. So a star would
15	score very poorly on a Convex Hull, but a
16	square or a rectangle would score highly. And
17	then Polsby-Popper is a perimeter ratio so
18	that that kind of tests for jagged edges,
19	so to speak. And so the smoother the edges of
20	a district, the higher the score would be
21	there.
22	Those are the three that I would
23	anticipate using in addition to, as the
24	Supreme Court stated, the Intraocular Test,
25	which is just a visual review for compactness.

Common Cause, et al. v. Cord Byrd

	Page 40
1	I believe that you will see those three
2	available in the software very soon.
3	CHAIR RODRIGUES: Any further
4	questions? Okay. Let's move on to the next
5	tab.
6	MR. FERRIN: Thank you, Mr. Chairman.
7	So the terminology, a lot of this I've already
8	kind of mentioned, and some of you may be
9	familiar with. We've talked about equal
10	population and the requirements in the U.S.
11	Constitution for equally-weighted votes.
12	The equal population, as I've
13	mentioned, for congressional districts is plus
14	or minus one person. It's generally higher in
15	terms of legislative districts. The courts
16	have allowed in the past in different
17	circumstances up to a 10 percent overall
18	range. The legislature here in Florida has
19	typically drawn Senate and House districts
20	with deviations of less than 1 or 2 percent.
21	The ideal population is the total state
22	population divided by the number of districts,
23	and so that's our target population as we're
24	drawing districts in terms of what we're
25	trying to get to. Ideal populations based on

Common Cause, et al. v. Cord Byrd

	Page 41
1	the 2020 census are as follows:
2	For congressional, it's 769,221. For
3	Florida Senate districts, it's going to be
4	538,455. And for the House, it'll be 4 or
5	excuse me 179,485.
6	Voting age population refers to the
7	number of
8	MR. BEAN: Mr. Chairman, I'm sorry to
9	interrupt. Can you give those numbers one
10	more time? I was writing them down. I
11	missed missed them. Starting with the
12	congressional.
13	MR. FERRIN: Thank you, Mr. Chairman
14	and Senator Bean. So congressional is 7-6-9-
15	2-2-1. The Senate districts will be 5-3-8-4-
16	5-5. The House districts will be $1-7-9-4-8-5$,
17	and I believe I've got a slide later on that's
18	going to have those numbers on it and compare
19	them to the old numbers.
20	And so back to the voting age
21	population, that's the number of people in a
22	district or a plan that are excuse me in
23	a district that are over 18 years of age and
24	represents the potential electorate in a
25	district.

Common Cause, et al. v. Cord Byrd

	Page 42
1	And then population deviation is the
2	difference between the ideal population and
3	the population of a district or plan. It's
4	calculated for individual districts and the
5	redistricting plan as a whole. We often
6	express this as a percentage, and that's
7	calculated by dividing the deviation of a
8	district by the ideal population.
9	At the district level, population
10	deviation is measured as the amount of a
11	district's total population minus its ideal
12	population, and that can be positive or
13	negative. At the plan level, population
14	deviation is the numeric range between the
15	smallest total population and the largest
16	total population of a district.
17	This slide contains some redistricting
18	terms related to map drawing and the criteria
19	found in the Florida Constitution. A
20	benchmark plan is the last legally-enforceable
21	redistricting plan enforcer effect. A
22	proposed redistricting plan is compared to a
23	benchmark plan to analyze its compliance with
24	protections for racial and language minorities
25	under federal and state law. In Florida, the

Common Cause, et al. v. Cord Byrd

	Page 43
1	benchmark plans will be named and referred to
2	as follows:
3	For the congressional plan, you'll see
4	that as FLCD 2016 for 2016 in its date of
5	adoption. FLHD 2012 would be the House
6	benchmark, and FLSD 2016 would be the Senate
7	benchmark. And those are your current
8	districts today.
9	Retrogression occurs when a
10	redistricting plan reduces the opportunity of
11	a racial or language minority to participate
12	in the political process or elect
13	representatives of their choice when compared
14	to the benchmark plan. Retrogression can
15	apply to a whole redistricting plan or to an
16	individual district.
17	Diminishment is similar in that it
18	occurs when a redistricting plan eliminates a
19	majority minority district or potentially
20	weakens a historically-performing minority
21	district where doing so would actually reduce
22	the ability of racial or language minority
23	groups to elect candidates of their choice, as
24	compared to the benchmark plan.
25	Geographic boundaries. For geographic

Common Cause, et al. v. Cord Byrd

	Page 44
1	boundaries, we use easily ascertainable and
2	commonly understood features, such as rivers,
3	railways, and primary and secondary roads.
4	Primary and secondary roads are actually
5	defined by the United States Census Bureau in
6	their their date geographical dataset.
7	They include interstates, U.S. highways, and
8	state highways. County roads are not included
9	in that as as some of the roads in those
10	categories can range from a six-lane highway
11	to a dirt road.
12	And then finally, political boundaries
13	in the redistricting context has been defined
14	by the courts as county or incorporated
15	municipality boundaries, so your cities, town,
16	villages, et cetera. We have 412 of those
17	here in Florida for this cycle.
18	This slide here has an image for the
19	geographical hierarchy that's used by the
20	census. So the smallest feature that we'll
21	use is the census block. Blocks are formed by
22	streets, roads, bodies of water, and other
23	physical features and legal boundaries that
24	are shown on U.S. Census Bureau maps.
25	Census block groups are clusters of

Common Cause, et al. v. Cord Byrd

	Page 45
1	census blocks within a census tract. Tracts
2	are small, relatively-permanent statical
3	subdivisions of a county and are delineated by
4	the local participants as part of the U.S.
5	Census Bureau's Participants Statistical Areas
6	Program.
7	Counties are the primary legal
8	subdivisions of the state and are used for
9	reporting census decennial census data. So
10	each of those nests within each other.
11	Here we have some definitions and terms
12	related to the different kinds of districts
13	that can be drawn for racial or language
14	minority opportunities. The these are kind
15	of listed in the order of significance. So a
16	majority minority district is a district in
17	which racial or language minority groups
18	comprise a majority, which is 50 percent plus
19	1 or more of the voting age population of the
20	district.
21	An effective minority district is a
22	district that contains sufficient voting age
23	population to provide the minority community
24	with an opportunity to elect a candidate of
25	choice but falls short of a majority.

Q	/2	n,	12	n	7	1
7	_	u,	~	v	4	1

Common Cause, et al. v. Cord Byrd

Audio Transcription

	Page 46
1	A crossover district is a district in
2	which a racial or language minority group is
3	not a numerical majority but is potentially
4	large enough to elect its preferred candidate
5	by persuading enough majority voters to cross
6	over to support the minorities' preferred
7	candidate.
8	A coalition district is a district in
9	which more than one racial or language
10	minority group working together can form a
11	majority to elect their candidates of choice.
12	And then lastly is an influence
13	district, which is a district in which the
14	racial or language minority community,
15	although not sufficiently large enough to
16	elect a candidate of its choice, is able to
17	influence the outcome of an election and elect
18	a candidate who will be responsive to the
19	interests and concerns of the minority
20	community.
21	That would conclude that portion of the
22	presentation, sir, Mr. Chairman.
23	CHAIR RODRIGUES: Do we have any
24	questions on this tab?
25	Seeing none, let's move on to Tab 4,

www.DigitalEvidenceGroup.comDigital Evidence Group C'rt 2023

Common Cause, et al. v. Cord Byrd

	Page 47
1	Census Census Data Explanation.
2	MALE VOICE: (Inaudible).
3	CHAIR RODRIGUES: Oh, I'm sorry. I
4	missed the timeline. Let's go back and
5	complete the timeline.
6	MR. FERRIN: Thank you, Mr. Chairman.
7	So the beginning of this this
8	process starts with April 1st, 2020, which is
9	the census day. And the census responses,
10	although they're collected over a period of
11	time, are used are tied to April 1st. So
12	if you're filling out a response later on in
13	the summer, the question that the Census
14	Bureau is asking you as a respondent is where
15	were you residing on April 1st, 2020.
16	April 26th was the day that the Census
17	Bureau released the state-wide population
18	totals for apportioning the seats in the
19	United States House of Representatives. That
20	was originally scheduled under the kind of
21	normal cycle to have been December 31st, 2020.
22	On August 12th, 2021, the Census Bureau
23	published tabular population demographic and
24	housing data for all 50 states. That was the
25	delivery and availability of the Legacy format

Common Cause, et al. v. Cord Byrd

	Page 48
1	census data. That should have been available
2	on April 1st, 2021.
3	Last week, on September 16th, we
4	received the formal delivery of the formatted,
5	P.L. 94-171 redistricting data, which is the
6	same data that was delivered as in the
7	Legacy format. That was delivered to the
8	states last week. That date should have,
9	also, been April 1st.
10	Typically, in a cycle, that data is
11	released together. It was broken up this
12	cycle. Due to the delays, the Census Bureau
13	opted to get the Legacy format data out there
14	as soon as possible and then continue working
15	to deliver the formatted data by the end of
16	September.
17	And then lastly there, you see in
18	later this month or within the month, we plan
19	on launching the joint website and the free
20	publicly-available map-drawing application.
21	Here we have a list of the interim
22	committee weeks and the prospective dates for
23	interim committee meetings. So our next week
24	that we would be available to meet would be
25	October 11th, followed by October 18th to

Common Cause, et al. v. Cord Byrd

	Page 49
1	22nd, November 1st through 5th, November 15th
2	through 19th, and November 29th through
3	December 3rd. Because we're kind of going
4	full-blast here and operating at full speed, I
5	would expect at this time, unless told
6	differently, that we would plan on meeting
7	each of those weeks.
8	This slide has some of the important
9	session and post-session dates on it. So we
10	will as I mentioned, we'll convene on
11	January 11th, 2022, for regular session. The
12	60th day of that session would be March 11th,
13	2022.
14	June 13th to 17th is qualifying for
15	state and federal offices. The mailing of the
16	overseas ballots, which is the first sort of
17	ballot delivery and and everything would
18	have to be finalized, not only in advance of
19	qualifying, but the date for supervisors to
20	mail the first ballots overseas is July 9th,
21	2022.
22	August 23rd is the primary election.
23	The supervisors will, also, have to send out
24	ballots on September 24th for the general
25	election, and then we have the general

Common Cause, et al. v. Cord Byrd

	Page 50
1	election date of November 8th, 2022.
2	Part of the timeline process is
3	governed by Article III, Section 16 of the
4	Florida Constitution, which includes the
5	provisions for the automatic facial review of
6	the state legislative redistricting plans.
7	Article III, Section 16 states that within 15
8	days after the passage of the joint resolution
9	of apportionment, the attorney general shall
10	petition the Supreme Court of the state for a
11	declaratory judgment determining the validity
12	of the apportionment.
13	The Supreme Court shall permit
14	adversary interests to present their views and
15	within 30 days from the filing of the petition
16	shall enter its judgment. A judgment of the
17	Supreme Court of the state determining that
18	the apportionment to be is to excuse
19	me determining the apportionment to be
20	valid, shall be binding upon all the citizens
21	of the state.
22	Should the Supreme Court determine that
23	the apportionment made by the legislature is
24	invalid, the governor by proclamation shall
25	reconvene the legislature within five days

Common Cause, et al. v. Cord Byrd

	Page 51
1	thereafter in extraordinary apportionment
2	session, during which the legislature shall
3	adopt a joint resolution of apportionment
4	conforming to the judgment of the Florida
5	Supreme Court.
6	Within 15 days after the adjournment of
7	an extraordinary apportionment session, the
8	attorney general is again required to file a
9	petition to the Supreme Court setting forth
10	the apportionment resolution adopted by the
11	legislature.
12	If none was adopted during the
13	extraordinary apportionment session, the
14	attorney general is required to report that
15	fact to the court. Otherwise, consideration
16	of the validity of the joint resolution shall
17	be had as provided in for in cases of
18	such joint resolution being adopted at a
19	regular or special apportionment session.
20	And then lastly, if the legislature
21	fails to adopt a resolution of apportionment
22	or if the Supreme Court finds the
23	apportionment to be invalid again, the court
24	has 60 days after receiving the petition from
25	the attorney general to file with the

Common Cause, et al. v. Cord Byrd

	Page 52
1	secretary of state an order making the
2	apportionment.
3	The next slide that we have here is a
4	bit of a flow chart that shows the path for
5	the state legislative redistricting plans that
6	we just walked through. The color coding here
7	indicates which paths were followed for which
8	decade. This will be available on the website
9	when we launch it, and so I won't walk through
10	the particulars of the past history. I think
11	we may have an opportunity to do that at
12	subsequent meetings, as well.
13	CHAIR RODRIGUES: Do we have any
14	questions on the timeline?
15	Seeing none, now we can move forward to
16	the Census/Census Data Explanation.
17	MR. FERRIN: Thank you, Mr. Chairman.
18	Established by the U.S. Constitution,
19	the census has been conducted every ten years
20	since 1790 to determine the number of people
21	living in the United States. Article I,
22	Section 2 of the U.S. Constitution requires
23	this to be an actual enumeration of all people
24	in the United States. Actual enumeration
25	means a physical count, and the Constitution

Common Cause, et al. v. Cord Byrd

	Page 53
1	has been determined to not allow for the use
2	of sampling in lieu of an actual count.
3	For redistricting, Florida is one of 21
4	states that explicitly requires the use of
5	census data for redistricting. As I mentioned
6	in Article X, Section 8, states that each
7	decennial census of the state taken by the
8	United States shall be an official census of
9	the state. The fourth statute the
10	statutory provision in Florida, also,
11	designates the most recently federally
12	conducted federal census as the official
13	census for redistricting.
14	I've already touched a little bit on
15	the hierarchy that's used by the census, but
16	it's worth noting that the geography comes
17	from a different source than the actual
18	demographic and population data. The
19	geographic data that we use for redistricting
20	comes in the form of TIGER/Line shape files
21	that are released by the Census Bureau.
22	And these are extracts of selected
23	geographic information from the United States
24	Census Bureau's database. It includes polygon
25	boundaries with geographic areas and features,

Common Cause, et al. v. Cord Byrd

	Page 54
1	linear features, including roads and
2	hydrography, and point features, such as
3	landmarks.
4	The state does not contain any
5	sensitive or information or data on
6	population on demographics. That's linked to
7	later from censuses and other surveys through
8	a standard geographic identifier that we refer
9	to as the geo ID. And one other note is that
10	Census Bureau is constantly updating this. We
11	use the 2020 version that was released earlier
12	this year.
13	We can talk a little bit about the race
14	and ethnicity categories in the census data,
15	so since 1980, the Census Bureau has asked
16	each person counted to identify their race and
17	whether or not they are of Hispanic or Latino
18	origin. An individual's response to the race
19	and ethnicity questions are based on self-
20	identification. The United States Office of
21	Management and Budget established these
22	standards in 1997, and they are as follows:
23	For racial categories, it's American
24	Indian or Native Alaskan. And these are
25	person having origins in any of the original

Common Cause, et al. v. Cord Byrd

	Page 55
1	peoples of North and South America, including
2	Centra America, and who maintains excuse
3	me maintains tribal affiliation or
4	community attachment.
5	Asian means a person having origins in
6	any of the original peoples of the Far East,
7	Southeast Asia or the Indian Subcontinent,
8	including for example Cambodia, China, India,
9	Japan, Korea, Malaysia, Pakistan, and the
10	Philippine Islands.
11	Black or African American means a
12	person having origins in any of the Black
13	racial groups of Africa.
14	Native or Hawaiian or Pacific Islander
15	is a person having origins of any of the
16	original people of Hawaii, Guam, Samoa, or
17	other Pacific Islands.
18	And then White is a person having
19	origins in any of the original peoples of
20	Europe, the Middle East, or North Africa.
21	The ethnicity question on the Census
22	Bureau or census forms asks whether or not a
23	respondent is of Hispanic or Latino origin or
24	if they are not Hispanic or Latino. Hispanic
25	or Latino has traditionally meant a person of

Common Cause, et al. v. Cord Byrd

Audio Transcription

	Page 56
1	Cuban, Mexican, Puerto Rican, South America
2	South or Central American, or other Spanish
3	culture origin, regardless of race.
4	So it's important to note that the
5	categories of race include the national origin
6	and sociocultural groups. People can chose to
7	report more than one race to indicate their
8	racial mixture, and in fact, race alone can
9	result in up to 63 different combinations.
10	And people who identify their origin as
11	Hispanic, Latino, and Spanish may be of any
12	race.
13	Talk briefly about group quarters. So
14	in 2020, the census continued Census Bureau
15	continued to count prisoners, college
16	students, and people in other resident
17	situations, such as nursing homes, at the
18	group location where they lived and slept most
19	of the time. This is the way it's been done
20	in the past, and by far, the majority of
21	states use population and residence data
22	reported in the census as is.
23	A handful of states have changed their
24	procedures for allocating incarcerated
25	incarcerated persons for redistricting

www.DigitalEvidenceGroup.comDigital Evidence Group C'rt 2023

Common Cause, et al. v. Cord Byrd

	Page 57
1	purposes. And these states, whenever it's
2	possible, they reallocate prisoners from the
3	prison location to their residence prior to
4	incarceration. To date, eight states, which
5	includes California, Colorado, Delaware,
6	Maryland, Nevada, New Jersey, New York,
7	Virginia, and Washington, have passed laws
8	about how incarcerated persons are counted and
9	allocated during the redistricting process.
10	Personal protecting privacy within
11	census data. So since 2000, the Bureau has
12	used a practice called data swapping between
13	census blocks as its main disclosure avoidance
14	technique. And for an example of data
15	swapping, we can consider a census block with
16	just 20 people in it, including one Filipino
17	American without any disclosure of
18	(inaudible), it might be possible to figure
19	out the identity of that individual.
20	With the data swapping applied, that
21	person's data might be swapped with that of an
22	Anglo-American from a nearby census block
23	where other Filipino Americans reside. The
24	details for that person would be aggregated
25	with the others, and therefore, it would be

Common Cause, et al. v. Cord Byrd

	Page 58
1	not be identifiable. Yet the total population
2	would remain accurate.
3	Since recent developments and the
4	advent of big data and technical advancement
5	make it theoretically possible to take the
6	many data products that the Census Bureau
7	produces and cross-reference them with each
8	other or with outside data sources to the
9	point that (inaudible) could be compromised,
10	the Census Bureau chose to review their
11	disclosure avoidance techniques and reconsider
12	other methods. In 2018, they selected
13	differential privacy for use during the 2020
14	census.
15	With differential privacy, the total
16	population in each state is as enumerated.
17	But all other levels of geography so tract,
18	counties, census block group have some
19	variance from the raw data. And the Census
20	Bureau refers to this as noise. And noise
21	would not be injected into the state
22	population, but the smaller units it can be
23	expected.
24	And it's important to note here that
25	when reaggregated, that level of noise is

Common Cause, et al. v. Cord Byrd

	Page 59
1	is goes away and results in a usable and
2	accurate count.
3	I mentioned the TIGER geometry that we
4	use in the geographical data. It's worth
5	noting that during the 2020 legislative
6	session, Florida the legislature passed two
7	bills that made changes to its political
8	subdivisions. Senate Bill 616 adjusted the
9	boundary lines of Indian River County and St.
10	Lucie County. That bill was signed into law
11	by Governor DeSantis on June 9th, 2020. And
12	Committee Substitute for House Bill 1215
13	abolished the City of Weeki Wachee, which was
14	one square mile and a population of nine.
15	That, also, took effect was signed and took
16	effect on June 9th, 2020.
17	Because we used the January 1, 2020,
18	data from the Census Bureau rather than the
19	census day or in addition to the fact that
20	these became law after census day, these
21	changes are not reflected in our geographical
22	population and demographic data, so we'll
23	still have the City of Weeki Wachee in our
24	dataset.
25	I've mentioned this a little bit before

Common Cause, et al. v. Cord Byrd

	Page 60
1	already related to the census delays, and this
2	slide is taken from a presentation that the
3	Census Bureau delivered to us back in, I
4	believe it was, May. But these are some of
5	the factors that the Bureau has cited for the
6	delay and the reasons the data was delivered
7	late.
8	This includes COVID-19, four tropical
9	systems that made landfall, wildfires on the
10	West Coast, civil unrest, and legal
11	challenges. And most of those occurred during
12	the door-to-door follow-up nonresponse
13	follow-up count portion of the census, which
14	did disrupt the collection and then,
15	subsequently, the processing of the data.
16	And we can go we can break there or
17	go right into same additional data points.
18	CHAIR RODRIGUES: Do we have questions
19	on what's been presented? Senator Gibson,
20	you're recognized for a question.
21	MS. GIBSON: Thank you, Mr. Chair.
22	Going back to the race and ethnicity in the
23	census data, I thought there were questions of
24	race that were not represented in the handout.
25	For example, I think there were individual

Common Cause, et al. v. Cord Byrd

	Page 61
1	do you know if these are all the categories
2	that were questions on the census, by any
3	chance? And if not, if we can make sure that
4	we have that for the next time because I
5	thought there were there was some biracial
6	or other questions, even an "other" that was
7	reported when it came to race and ethnicity.
8	And I'm asking that in light of as
9	we begin to look at districts and minority
10	districts and how those how those
11	categories of race play into any potential
12	diminishment or if you understand what I'm
13	saying.
14	CHAIR RODRIGUES: You're recognized.
15	MR. FERRIN: Thank you, Mr. Chairman
16	and Senator Gibson. That's, actually, an
17	excellent point. I did neglect to mention
18	that there is a field for other race. It's
19	available on the where respondents can
20	write in whatever they want, and the Census
21	Bureau will tabulate them that way.
22	But it's important to remember that for
23	redistricting purposes, we can we can
24	cross-tabulate. So so if a person can mark
25	multiple races and in fact, they can select

Common Cause, et al. v. Cord Byrd

	Page 62
1	all of them. And when they do that, we, in
2	the redistricting dataset that we compile and
3	use in our software, we will count every
4	person that has indicated that race as part of
5	that group.
6	So for example, with African Black
7	or African American population, we count
8	anyone who responded that they were any
9	combination of race that included Black or
10	African American, and we also include whether
11	or not they were Hispanic. And so all that's
12	accounted for, and when we do the functional
13	analysis and we review that, we're looking at
14	the categories of anyone who would have
15	responded that they were that race in any
16	combination. Hopefully, that answers your
17	question.
18	MS. GIBSON: So a sorry, Mr
19	CHAIR RODRIGUES: Go ahead. You're
20	recognized.
21	MS. GIBSON: A combination leans
22	towards a particular race, so if if someone
23	put that they were African American and White
24	or African American and Hispanic, what's the
25	dominant race that we're counting them as

Common Cause, et al. v. Cord Byrd

	Page 63
1	CHAIR RODRIGUES: You're recognized.
2	MS. GIBSON: because, obviously,
3	they're not counting themselves that way.
4	MR. FERRIN: Thank you, Mr. Chairman.
5	So we follow the OMB guidance, which I didn't
6	go into in great detail, but provides that for
7	the purposes of analyzing against,
8	essentially, discriminatory behavior and
9	Department of Justice review for things like
10	redistricting plans, we are supposed to count
11	all available population.
12	So so essentially, if you marked
13	that you were a a Black or African American
14	and White, you would be counted in the Black
15	population because you would, theoretically,
16	have standing to bring a discriminatory claim
17	in that circumstance.
18	CHAIR RODRIGUES: Senator Rouson,
19	you're recognized for a question.
20	MR. ROUSON: Thank you very much, Mr.
21	Chairman. And I think you mentioned it, but I
22	just want to be clear, and I want the public
23	to be clear. On group quarters, Florida
24	continues to count prisoners and college
25	students at the location where they were on

Common Cause, et al. v. Cord Byrd

	Page 64
1	April 1st of 2020, as opposed to their home or
2	before they were incarcerated?
3	CHAIR RODRIGUES: You're recognized.
4	MR. FERRIN: Thank you, Mr. Chairman
5	and Senator Rouson. The Census Bureau counts
6	them there. We do not edit the census data
7	and reassign them to another geographic
8	location.
9	CHAIR RODRIGUES: Any further
10	questions? Senator Bradley, you're
11	recognized.
12	MS. BRADLEY: Thank you, Mr. Chairman.
13	In the previous slide, you outlined what the
14	census delays. And I just wondered if you
15	could give a sense of the overall
16	participation rate, even with those delays, of
17	the 2020 census, maybe compared to prior years
18	or whether it was a what the participation
19	rate was in 2020.
20	CHAIR RODRIGUES: You're recognized.
21	MR. FERRIN: Thank you, Mr. Chairman
22	and Senator Bradley. This Florida had a
23	99.9 percent enumeration rate, so so the
24	Census Bureau calculates the total number of
25	households that they have on record, and 99.9

Common Cause, et al. v. Cord Byrd

	Page 65
1	percent of those households responded to the
2	census in 2020. I don't know the 2010 number
3	off the top of my head.
4	MS. BRADLEY: (Inaudible).
5	MR. FERRIN: But I know the 2021 was
6	99.9.
7	CHAIR RODRIGUES: Any further
8	questions?
9	Seeing none, let's move on to Census
10	Data.
11	MR. FERRIN: Thank you, Mr. Chairman.
12	And so to speak a little bit about some of the
13	trends that we've seen in the census data, one
14	of the underlying themes is the shift in or
15	continued trend towards population
16	congregation in metropolitan areas.
17	So the population of the U.S. metro
18	areas grew by 9 percent from 2010 to 2020,
19	resulting in 86 80 excuse me 86
20	percent of the population living in the United
21	States metro areas, as compared to 85 in 2010.
22	Around 52 percent of the counties in
23	the United States saw their 2020 census
24	populations decrease from the 2010 census.
25	The largest county remains Los Angeles County.

Common Cause, et al. v. Cord Byrd

	Page 66
1	The largest city remains New York. But across
2	the United States, 312 of the 384 metro areas
3	gained population. Only a few lost. But one
4	of the fastest growing ones in the United
5	States was, actually, The Villages. It grew
6	39 percent from about 93,000 people to 130,000
7	or so.
8	Here we have some of the Florida-
9	specific facts. So we did surpass New York,
10	become the third-largest state officially. As
11	we just discussed, 99.9 percent of the housing
12	units were counted in the 2020 census. Our
13	total growth was 2,736,877 people from 2010 to
14	2020, and that's almost 15 percent. As I
15	mentioned earlier, The Villages was the
16	fastest-growing metro area in the country and
17	also in the State of Florida.
18	Talking about the self-response rate,
19	which was for the first time this year
20	available online so in the past, self-
21	response meant that you received your Census
22	Bureau questionnaire in the mail, you filled
23	it out and responded. It didn't require a
24	door-to-door visit or a nonresponse follow-up.
25	We did improve that a little bit this this

Common Cause, et al. v. Cord Byrd

	Page 67
1	cycle and went from 63 percent to 63.8.
2	Additionally, Jacksonville remains the
3	largest incorporated place in Florida, and
4	it's got 9 million or excuse me 949,611
5	people. And Jacksonville, as many of you
6	know, is also coincide with the county
7	boundaries of Duval.
8	Osceola County had the largest county
9	growth rate at 45 percent and growing by about
10	120,000 people. Not surprisingly, then,
11	Florida State Senate District 15 had a similar
12	growth rate, 51 percent, growing 241,000
13	people, which is nearly half of what a senate
14	district used to be.
15	And in the same general area, Florida
16	House District 44 grew 51 percent, and that's
17	by about 80,000, and I believe an ideal
18	district last cycle was somewhere in the
19	neighborhood of 150,000. Congressional
20	District 9, similarly, grew by about a third.
21	So 259,000 people from 2010 to 2020.
22	One of the other things that's been
23	noted in the the census data across the
24	country has been that we've had some shifts in
25	how people identify themselves racially.

Common Cause, et al. v. Cord Byrd

Audio Transcription

	Page 68
1	So that being said, the White
2	population still remains the largest race or
3	ethnicity group in the United States, over 204
4	million people identifying as White alone.
5	Another 35 million bring the total to 235.4
6	million reported being either White alone or
7	in combination with another group. But
8	specifically, the White alone population
9	decreased, and what that means is that we're
10	seeing a trend in which more people are
11	identifying as being White in combination with
12	some other race.
13	Likewise, the multiracial or two or
14	more race population changed. The multiracial
15	population was measured at 9 million people
16	across the country in 2010, and that's now at
17	33.8 million people, which is a 276 percent
18	increase. In Florida, I believe, it exceeded
19	that.
20	The in-combination multiracial
21	populations for all race groups accounted for
22	most of the overall changes within each racial
23	categories, so it wasn't necessarily people
24	identifying as a single race African American
25	or single race Asian; it was people combining

www.DigitalEvidenceGroup.comDigital Evidence Group C'rt 2023

Common Cause, et al. v. Cord Byrd

	Page 69
1	them across different races.
2	And then the next largest races
3	racial populations were Asian alone or in
4	combination. They're up to 24 million
5	nationwide, and they exceed the American
6	Indian and Alaskan Native alone or in
7	combination group, followed by the Native
8	Hawaiian and other Pacific Islander Group.
9	Not surprisingly, as I'm sure many
10	people expected, the Hispanic or Latino
11	population, which includes people of any race,
12	was 61 62.1 million in 2020. This is a
13	growth of 23 percent. The population that has
14	identify itself of not being Hispanic or
15	Latino origin grew 4.3 percent since 2010.
16	A lot of this data is currently visible
17	and available via the Census website. They've
18	provided some demographic map viewers, as well
19	as access to the tabular data and now the
20	interactive tables that you can select which
21	types of information you would like to see in
22	which geographical level. That, also,
23	includes current state legislative and
24	congressional districts. That's all available
25	on data.census.gov. And that would conclude

Common Cause, et al. v. Cord Byrd

	Page 70
1	this portion. We can pause or keep going, Mr.
2	Chairman.
3	CHAIR RODRIGUES: Do we have any
4	questions on this portion?
5	Seeing no questions, let's continue on.
6	MR. FERRIN: Thank you, Mr. Chairman.
7	So the last thing we have for you today is
8	some maps to look at. So these these
9	display the over/under populations for the
10	different districts we have here in Florida,
11	so these are the current congressional
12	district boundaries.
13	Here you can see where we have listed
14	the 2010 population versus the state, as well
15	as the difference, the ideal population of the
16	old congressional districts, which was
17	696,000, and the new one, 769,000. So almost
18	a 73,000-person change there, as well as the
19	number of districts that we have.
20	One of the things to kind of note about
21	this map is that because we are gaining a
22	congressional district, the color coding there
23	is going to look a little different. It's
24	it's these districts are going to trend
25	show to be slightly more over-populated than

Common Cause, et al. v. Cord Byrd

	Page 71
1	they should, if we would to divide and color
2	them by 28 districts or excuse me 27
3	instead of 28.
4	Here we have the same map and same data
5	points for the State Senate districts, so you
6	can see here that a lot of the districts in
7	North Florida or currently underpopulated, as
8	are the districts in South Florida, as well as
9	some in the Tampa Bay area. Most of the
10	growth in the state, as is displayed by this,
11	occurred along the I-4 Corridor and up along
12	the First Coast in St. Johns and Flagler
13	Counties. Other districts that are
14	overpopulated include in Lee County, District
15	27, but the the one that's far and away the
16	most is District 15.
17	Lastly, we have the same kind of slide
18	for the Florida House and their current
19	districts, so looking at this at a more
20	granular level, smaller districts, is going to
21	display some of the population trends in a
22	little more detail. So you can see here,
23	really, the underpopulation and the
24	significance of it in the Big Bend area. You
25	can see the dark blue colors show the

Common Cause, et al. v. Cord Byrd

	Page 72
1	overpopulation, particularly in Central
2	Florida and along the I-4 Corridor, and then
3	you can see the bright red and shading and
4	colors down there in South Florida, as well.
5	All of these will be visible on our
6	website, when it launches in an interactive
7	manner that will allow users to click around
8	and get some more data on the specific
9	districts, including the population numbers
10	from 2010, 2020, and the percent differences,
11	as well. And that would include the
12	presentations, Mr. Chairman.
13	CHAIR RODRIGUES: Do we have any
14	questions on the map showing the under and
15	over populations of our various chambers?
16	Okay. Senator Rouson, you are recognized.
17	MR. ROUSON: Thank you very much. This
18	may go back to an earlier slide, but the
19	boundaries were adjusted in St in St.
20	Lucie and Martin Counties. Did that
21	significantly add or shed population because
22	of the boundary adjustment?
23	CHAIR RODRIGUES: You're recognized.
24	MR. FERRIN: Thank you, Mr. Chairman.
25	Let me the answer is no. The boundary

Common Cause, et al. v. Cord Byrd

	Page 73
1	shift between Indian River County and St.
2	Lucie County was one parcel that was six-
3	tenths of an acre that went from St. Lucie to
4	Indian River, and then Indian River excuse
5	me, five and a half acres of land were
6	transferred from Indian River to St. Lucie
7	County.
8	The land it's my understanding and
9	recollection was those five and a half
10	acres were vacant. There was one house that
11	had a piece of property. Their parcel was
12	divided by the counties, and so they took the
13	one parcel that had a house on it, moved it
14	all to one county, and the other one took some
15	vacant land in exchange, and it was should
16	have had little to no I mean, the residents
17	of that one house, but other than that, no
18	changes in population would have would have
19	occurred.
20	MR. ROUSON: Thank you.
21	CHAIR RODRIGUES: Any other questions?
22	Seeing none, that includes Tab 4.
23	We'll now move on to Tab 5, which is public
24	comment. We'll start with Jonathan Webber
25	with Florida Conservation Voters. Jonathan,

Common Cause, et al. v. Cord Byrd

	Page 74
1	you're recognized.
2	MR. WEBBER: Thank you, Chair. Good
3	morning afternoon. My name is Jonathan
4	Webber. I'm the deputy director of Florida
5	Conservation Voters. It's wonderful to be
6	back in the same room with all of you and
7	seeing your faces. We have a lot of important
8	work to do ahead of us, although I will say I
9	will miss the basketball buzzer, which did
10	happen in the civic center in the beginning
11	there. I'll miss that.
12	Fair political districts are the most
13	important aspect of our democratic republic.
14	The integrity integrity of our entire
15	system is in those little lines on the map,
16	which are now completely in your hands.
17	Eleven years ago, 63 percent of Florida
18	voters approved the two amendments related to
19	the redistricting process. Thank you so much
20	for reviewing them. These amendments are now
21	part of the state constitution, and like you,
22	I will be referring to these words in the
23	constitution regularly as we engage over the
24	coming weeks and months.
25	But the words in the constitution are

Common Cause, et al. v. Cord Byrd

	Page 75
1	only part of the story, and I strongly and
2	respectfully encourage you encourage the
3	following:
4	So please ensure that all map drafts
5	become visible in real time and that all
6	actual work of map-making is livestreamed with
7	audio and video. Preserve all communications
8	about redistricting and make them available as
9	public records.
10	Make all mapping data available in the
11	public to the public in a common, usable
12	format.
13	Solicit extensive input from the
14	public.
15	Seek out and work to understand
16	opposing perspectives and points of view.
17	Provide ample notice of all proceedings
18	and public comment opportunities.
19	Find ways to get the people of Florida
20	involved in a meaningful way, even if they do
21	not have the means to travel to Tallahassee,
22	which includes virtual verbal input
23	opportunities. Input and committee meetings
24	is not just enough, especially when Floridians
25	who want to comment on multiple maps sometimes

Common Cause, et al. v. Cord Byrd

	Page 76
1	cannot make it to multiple meetings.
2	And ensure language accessibility for
3	our rich and diverse population. Translation
4	services is a must.
5	And I know that each and every one of
6	you is taking this process seriously, and I
7	want you to know that so are the people of
8	Florida. I'll close by saying the
9	redistricting process demands your best. It
10	demands our best. Future generations are
11	watching, and current generations are counting
12	on you. Thank you all so much. Best of luck.
13	CHAIR RODRIGUES: Thank you for your
14	comments. Next we have Rich Templin with the
15	Florida AFL-CIO. Mr. Templin, you're
16	recognized.
17	MR. TEMPLIN: Thank you, Mr. Chairman.
18	What an awesome new space you guys have to
19	work in. This is my first time being in it,
20	so pretty cool.
21	I represent the Florida AFL-CIO. The
22	Florida AFL-CIO, we represent 1.3 million
23	union members, their families, and retirees in
24	every area of the state. We have ten central
25	labor councils in every single geographic

Common Cause, et al. v. Cord Byrd

	Page 77
1	region of Florida, and we have members in all
2	67 counties. And like Leader Gibson, I was
3	here ten years ago, participated in the
4	process, and I can tell you that our members
5	get very engaged in this. It's something that
6	they care a lot about. I actually think that
7	they enjoy it as much as it was interactive in
8	the past and I know will be again in the
9	future.
10	So I'm really just here to avail my
11	organization to you because in so much as
12	getting the word out about how the public can
13	participate and how the public can watch the
14	process and to get to the goals that you all
15	have set for transparency and clarity, we're
16	going to be doing that.
17	And we're going to be taking all of the
18	rules and procedures that you establish and
19	working within those to engage as much of our
20	members as possible, and so we really look
21	forward to watching this process move forward.
22	It was very encouraging what we heard
23	today, Mr. Chairman. Thank you. And we're
24	we're here, and our members want to be a part
25	of the process. We're a very bipartisan

Common Cause, et al. v. Cord Byrd

	Page 78
1	group, and so we just want to be here to help.
2	Thank you very much.
3	CHAIR RODRIGUES: Thank you. Next we
4	have Cecile Scoon with the Florida League of
5	Women Voters. She is the new president. Is
6	she in the room? Thank you. You're
7	recognized.
8	MS. SCOON: Thank you so much for this
9	opportunity. My name is Cecile Scoon, and as
10	stated, I'm the new president of the League of
11	Women Voters of Florida, and I'm coming here
12	as a citizen, I'm coming here as the
13	president, as a member of the league, and as
14	a or the league is a member of the Fair
15	Districts Coalition that was, also many of
16	these organizations were involved in the
17	redistricting in 2010 and everything that
18	transpired.
19	It's been really very good feeling to
20	hear the recounting of the actual history and
21	the problems that, you know, our state ran
22	into and the waste of time and energy and
23	upset in the, you know, creation of distrust
24	with the people when people in the past
25	represented to promise to follow the law and

Common Cause, et al. v. Cord Byrd

	Page 79					
1	then they didn't. They kind of, you know,					
2	went around the back door and did all those					
3	things.					
4	So one of the things that we came up					
5	with to try to win back the trust of the					
6	people is to ask for representatives and					
7	senators to sign a pledge.					
8	And the pledge is found on the Fair					
9	Districts website, which is					
10	fairdistrictscoalition.org, and essentially,					
11	it's a it's a paragraph, and it's basically					
12	just reiterating everything many of the					
13	things that you already said to being					
14	transparent, following the law, you know,					
15	adhering to the rules of fairness and					
16	everybody getting their equal say, no harm to					
17	minority, language, or racial groups, no					
18	political gerrymandering, and things of that					
19	nature.					
20	So it's basically just saying, would					
21	you pledge to follow the law that the citizens					
22	voted on over 63 percent in the Citizens'					
23	Initiative that led to the Fair District					
24	Amendments.					
25	So I would ask you all, since we're all					

Common Cause, et al. v. Cord Byrd

Audio Transcription

	Page 80
1	here and we're starting anew, to consider
2	signing that pledge and look it over, and if
3	there are any questions, please let us know.
4	So we're very excited about this opportunity.
5	We're looking forward to the continued
6	interaction and for public input.
7	We would ask that the public input be
8	interactionable, in other words the public
9	would have a question or statement and then
10	you would hear it in real time and then
11	respond. I know there are many avenues
12	available with digital and email and all the
13	other things, but it really lights a fire in
14	the citizens' heart to feel excited that they
15	spoke to their representative, they were heard
16	by the elected officials, and that there was a
17	response of some kind to their to a
18	question. So we really, really ask you for
19	that.
20	And the other thing I'd like to say is,
21	on the issue of I think Senator Rouson had
22	the question about how was the different
23	committees to interact with the media, and I'm
24	not sure I heard a specific answer to that
25	because we just want to know how we're going

www.DigitalEvidenceGroup.comDigital Evidence Group C'rt 2023

Common Cause, et al. v. Cord Byrd

	Page 81
1	to hear from you. Are you going to be
2	accessible to the media, also? Or you know,
3	how is that going to work out? Thank you.
4	CHAIR RODRIGUES: I just have one
5	question before you go.
6	MS. SCOON: Yes.
7	CHAIR RODRIGUES: The language in the
8	Fair Districts pledge is the language in
9	the Fair Districts pledge the exact language
10	that is in the Fair Districts Amendment that
11	was adopted into the constitution?
12	MS. SCOON: I don't think it's exact.
13	I've got it right here. It's like a paragraph
14	and a half. Would you like me to read it?
15	CHAIR RODRIGUES: No, ma'am.
16	MS. SCOON: Okay.
17	CHAIR RODRIGUES: I'm just going to
18	share with you my particular position
19	MS. SCOON: Sure.
20	CHAIR RODRIGUES: which is, if the
21	language is not exact, I can't pledge to it.
22	When I took my oath of office, I pledged to
23	uphold the Constitution of the State of
24	Florida, which includes the language that was
25	adopted by the voters in that Fair Districts

Common Cause, et al. v. Cord Byrd

	Page 82
1	Amendment. So if you're asking me to pledge
2	to do something that is outside of that
3	amendment, you're putting me in a position
4	where I would be violating my oath of office,
5	and I just can't do that.
6	MS. SCOON: Yes, I I
7	CHAIR RODRIGUES: But I appreciate your
8	participation.
9	MS. SCOON: yes.
10	CHAIR RODRIGUES: And I appreciate your
11	enthusiasm.
12	MS. SCOON: Thank you. I understand
13	your analysis. I don't think it's outside.
14	It's not it doesn't mirror the exact words,
15	but I think it's certainly well within the
16	intent, but I I respect what you're saying.
17	Thank you, sir.
18	CHAIR RODRIGUES: Thank you.
19	Appreciate it. Do we have any other public
20	comment?
21	Seeing none, do we have any comments
22	from the members before we conclude? Is there
23	any other business to appear before the
24	committee?
25	Seeing none, Senator Stargel moves that

9/20/2021 Common Cause, et al. v. Cord Byrd **Audio Transcription** Page 83 we adjourn. Without objection, we'll show that motion's been adopted. We are adjourned. (End of Video Recording.)

www.DigitalEvidenceGroup.comDigital Evidence Group C'rt 2023

Common Cause, et al. v. Cord Byrd

Audio Transcription

	Page 84
1	CERTIFICATE
2	I, Wendy Sawyer, do hereby certify that I was
3	authorized to and transcribed the foregoing recorded
4	proceedings, and that the transcript is a true record, to
5	the best of my ability.
6	DATED this 15th day of March, 2023.
7	
8	
9	
10	
11	
12	
13	
14	
15	
16	
17	
18	
19	
20	
21	
22	
23	
24	WENDY SAWYER, CDLT
25	

www.DigitalEvidenceGroup.comDigital Evidence Group C'rt 2023

Common Cause, et al. v. Cord Byrd

Audio Transcription

Page 1

	1	1		
A	address 20:1	24:20	Angeles 65:25	47:11,15,16
Aaron 5:8	adequate 30:22	aggregated 57:24	Anglo-American	48:2,9 64:1
ability 31:21 33:2	adhere 15:18	ago 7:4 74:17	57:22	archival 16:25
34:7 36:24	16:14	77:3	another's 30:6	archived 20:22
43:22 84:5	adhering 79:15	agree 15:9	answer 72:25	area 66:16 67:15
able 8:20 22:25	adjourn 83:1	agreed 23:6,8	80:24	71:9,24 76:24
24:12 46:16	adjourned 83:2	ahead 24:21	answers 62:16	areas 45:5 53:25
abolished 59:13	adjournment	38:12 62:19	anticipate 24:9	65:16,18,21
abridging 36:21	51:6	74:8	25:16 39:23	66:2
abridgment	adjust 28:16	aisle 7:21	anticipation	arena 24:13
32:22	adjusted 59:8	akin 19:12	38:22	Article 12:13
access 19:20	72:19	al 1:2	appear 19:8	16:16 27:19
69:19	adjustment	Alaskan 54:24	82:23	29:13,24 31:10
accessibility 76:2	72:22	69:6	appearance 3:23	31:15 32:15
accessible 19:17	administrative	allocated 57:9	18:2	35:2 36:5,7
81:2	4:13	allocating 56:24	appearances	50:3,7 52:21
accomplished	adopt 27:21 51:3	allow 13:14 35:25	24:14	53:6
14:7	51:21	53:1 72:7	Applause 3:18	ascertainable
account 26:2	adopted 18:1	allowed 40:16	applicable 3:21	44:1
32:23	51:10,12,18	altered 12:24	application 48:20	Asia 55:7
accounted 62:12	81:11,25 83:2	amazing 9:16	applied 15:1 31:5	Asian 55:5 68:25
68:21	adoption 12:10	amendment	32:19 34:10	69:3
accounts 16:23	14:10 28:5 43:5	22:18 31:16	57:20	aside 29:17
	advance 49:18	81:10 82:1,3	apply 37:24	asked 54:15
10:24	aurunce 15.10	1 01.10 02.1,0	appry 37.27	usixed 5 1.15
16:24 accurate 58:2	advancement	Amendment's	43:15	asking 47:14
16:24 accurate 58:2 59:2	3	i '	43:15 appointed 7:19	1
accurate 58:2 59:2	advancement	Amendment's	43:15	asking 47:14
accurate 58:2 59:2 acknowledge	advancement 58:4	Amendment's 30:13	43:15 appointed 7:19	asking 47:14 61:8 82:1
accurate 58:2 59:2 acknowledge 18:17	advancement 58:4 advent 58:4	Amendment's 30:13 amendments	43:15 appointed 7:19 12:2 apportion 26:9 apportioned	asking 47:14 61:8 82:1 asks 18:25 21:23
accurate 58:2 59:2 acknowledge 18:17 acre 73:3	advancement 58:4 advent 58:4 adversary 50:14 advocate 14:9 17:15	Amendment's 30:13 amendments 12:10,24 21:12	43:15 appointed 7:19 12:2 apportion 26:9	asking 47:14 61:8 82:1 asks 18:25 21:23 55:22 aspect 74:13 aspects 19:11
accurate 58:2 59:2 acknowledge 18:17 acre 73:3 acres 73:5,10	advancement 58:4 advent 58:4 adversary 50:14 advocate 14:9 17:15 advocating 19:12	Amendment's 30:13 amendments 12:10,24 21:12 74:18,20 79:24	43:15 appointed 7:19 12:2 apportion 26:9 apportioned 28:25 apportioning	asking 47:14 61:8 82:1 asks 18:25 21:23 55:22 aspect 74:13 aspects 19:11 assign 29:11,12
accurate 58:2 59:2 acknowledge 18:17 acre 73:3 acres 73:5,10 Act 31:18,24	advancement 58:4 advent 58:4 adversary 50:14 advocate 14:9 17:15	Amendment's 30:13 amendments 12:10,24 21:12 74:18,20 79:24 America 55:1,2	43:15 appointed 7:19 12:2 apportion 26:9 apportioned 28:25	asking 47:14 61:8 82:1 asks 18:25 21:23 55:22 aspect 74:13 aspects 19:11
accurate 58:2 59:2 acknowledge 18:17 acre 73:3 acres 73:5,10 Act 31:18,24 32:19,20 33:5	advancement 58:4 advent 58:4 adversary 50:14 advocate 14:9 17:15 advocating 19:12	Amendment's 30:13 amendments 12:10,24 21:12 74:18,20 79:24 America 55:1,2 56:1	43:15 appointed 7:19 12:2 apportion 26:9 apportioned 28:25 apportioning	asking 47:14 61:8 82:1 asks 18:25 21:23 55:22 aspect 74:13 aspects 19:11 assign 29:11,12
accurate 58:2 59:2 acknowledge 18:17 acre 73:3 acres 73:5,10 Act 31:18,24	advancement 58:4 advent 58:4 adversary 50:14 advocate 14:9 17:15 advocating 19:12 affect 34:22	Amendment's 30:13 amendments 12:10,24 21:12 74:18,20 79:24 America 55:1,2 56:1 American 54:23	43:15 appointed 7:19 12:2 apportion 26:9 apportioned 28:25 apportioning 47:18	asking 47:14 61:8 82:1 asks 18:25 21:23 55:22 aspect 74:13 aspects 19:11 assign 29:11,12 assigning 28:21
accurate 58:2 59:2 acknowledge 18:17 acre 73:3 acres 73:5,10 Act 31:18,24 32:19,20 33:5 34:21 actual 35:10	advancement 58:4 advent 58:4 adversary 50:14 advocate 14:9 17:15 advocating 19:12 affect 34:22 affiliation 55:3 afford 28:4 36:13 affording 30:21	Amendment's 30:13 amendments 12:10,24 21:12 74:18,20 79:24 America 55:1,2 56:1 American 54:23 55:11 56:2	43:15 appointed 7:19 12:2 apportion 26:9 apportioned 28:25 apportioning 47:18 apportionment 14:4 15:10 29:16 36:17	asking 47:14 61:8 82:1 asks 18:25 21:23 55:22 aspect 74:13 aspects 19:11 assign 29:11,12 assigning 28:21 assistant 4:14,18
accurate 58:2 59:2 acknowledge 18:17 acre 73:3 acres 73:5,10 Act 31:18,24 32:19,20 33:5 34:21	advancement 58:4 advent 58:4 adversary 50:14 advocate 14:9 17:15 advocating 19:12 affect 34:22 affiliation 55:3 afford 28:4 36:13 affording 30:21 AFL-CIO 76:15	Amendment's 30:13 amendments 12:10,24 21:12 74:18,20 79:24 America 55:1,2 56:1 American 54:23 55:11 56:2 57:17 62:7,10 62:23,24 63:13 68:24 69:5	43:15 appointed 7:19 12:2 apportion 26:9 apportioned 28:25 apportioning 47:18 apportionment 14:4 15:10 29:16 36:17 37:18 50:9,12	asking 47:14 61:8 82:1 asks 18:25 21:23 55:22 aspect 74:13 aspects 19:11 assign 29:11,12 assigning 28:21 assistant 4:14,18 astroturfing
accurate 58:2 59:2 acknowledge 18:17 acre 73:3 acres 73:5,10 Act 31:18,24 32:19,20 33:5 34:21 actual 35:10 52:23,24 53:2	advancement 58:4 advent 58:4 adversary 50:14 advocate 14:9 17:15 advocating 19:12 affect 34:22 affiliation 55:3 afford 28:4 36:13 affording 30:21 AFL-CIO 76:15 76:21,22	Amendment's 30:13 amendments 12:10,24 21:12 74:18,20 79:24 America 55:1,2 56:1 American 54:23 55:11 56:2 57:17 62:7,10 62:23,24 63:13 68:24 69:5 Americans 57:23	43:15 appointed 7:19 12:2 apportion 26:9 apportioned 28:25 apportioning 47:18 apportionment 14:4 15:10 29:16 36:17 37:18 50:9,12 50:18,19,23	asking 47:14 61:8 82:1 asks 18:25 21:23 55:22 aspect 74:13 aspects 19:11 assign 29:11,12 assigning 28:21 assistant 4:14,18 astroturfing 17:12 attachment 55:4 attempt 16:6,12
accurate 58:2 59:2 acknowledge 18:17 acre 73:3 acres 73:5,10 Act 31:18,24 32:19,20 33:5 34:21 actual 35:10 52:23,24 53:2 53:17 75:6	advancement 58:4 advent 58:4 adversary 50:14 advocate 14:9 17:15 advocating 19:12 affect 34:22 affiliation 55:3 afford 28:4 36:13 affording 30:21 AFL-CIO 76:15 76:21,22 Africa 55:13,20	Amendment's 30:13 amendments 12:10,24 21:12 74:18,20 79:24 America 55:1,2 56:1 American 54:23 55:11 56:2 57:17 62:7,10 62:23,24 63:13 68:24 69:5 Americans 57:23 amount 28:4	43:15 appointed 7:19 12:2 apportion 26:9 apportioned 28:25 apportioning 47:18 apportionment 14:4 15:10 29:16 36:17 37:18 50:9,12 50:18,19,23 51:1,3,7,10,13	asking 47:14 61:8 82:1 asks 18:25 21:23 55:22 aspect 74:13 aspects 19:11 assign 29:11,12 assigning 28:21 assistant 4:14,18 astroturfing 17:12 attachment 55:4 attempt 16:6,12 attend 14:9
accurate 58:2 59:2 acknowledge 18:17 acre 73:3 acres 73:5,10 Act 31:18,24 32:19,20 33:5 34:21 actual 35:10 52:23,24 53:2 53:17 75:6 78:20	advancement 58:4 advent 58:4 adversary 50:14 advocate 14:9 17:15 advocating 19:12 affect 34:22 affiliation 55:3 afford 28:4 36:13 affording 30:21 AFL-CIO 76:15 76:21,22 Africa 55:13,20 African 55:11	Amendment's 30:13 amendments 12:10,24 21:12 74:18,20 79:24 America 55:1,2 56:1 American 54:23 55:11 56:2 57:17 62:7,10 62:23,24 63:13 68:24 69:5 Americans 57:23 amount 28:4 42:10	43:15 appointed 7:19 12:2 apportion 26:9 apportioned 28:25 apportioning 47:18 apportionment 14:4 15:10 29:16 36:17 37:18 50:9,12 50:18,19,23 51:1,3,7,10,13 51:19,21,23	asking 47:14 61:8 82:1 asks 18:25 21:23 55:22 aspect 74:13 aspects 19:11 assign 29:11,12 assigning 28:21 assistant 4:14,18 astroturfing 17:12 attachment 55:4 attempt 16:6,12 attend 14:9 attorney 50:9
accurate 58:2 59:2 acknowledge 18:17 acre 73:3 acres 73:5,10 Act 31:18,24 32:19,20 33:5 34:21 actual 35:10 52:23,24 53:2 53:17 75:6 78:20 ad 38:18	advancement 58:4 advent 58:4 adversary 50:14 advocate 14:9 17:15 advocating 19:12 affect 34:22 affiliation 55:3 afford 28:4 36:13 affording 30:21 AFL-CIO 76:15 76:21,22 Africa 55:13,20 African 55:11 62:6,7,10,23,24	Amendment's 30:13 amendments 12:10,24 21:12 74:18,20 79:24 America 55:1,2 56:1 American 54:23 55:11 56:2 57:17 62:7,10 62:23,24 63:13 68:24 69:5 Americans 57:23 amount 28:4 42:10 ample 75:17	43:15 appointed 7:19 12:2 apportion 26:9 apportioned 28:25 apportioning 47:18 apportionment 14:4 15:10 29:16 36:17 37:18 50:9,12 50:18,19,23 51:1,3,7,10,13 51:19,21,23 52:2	asking 47:14 61:8 82:1 asks 18:25 21:23 55:22 aspect 74:13 aspects 19:11 assign 29:11,12 assigning 28:21 assistant 4:14,18 astroturfing 17:12 attachment 55:4 attempt 16:6,12 attend 14:9 attorney 50:9 51:8,14,25
accurate 58:2 59:2 acknowledge 18:17 acre 73:3 acres 73:5,10 Act 31:18,24 32:19,20 33:5 34:21 actual 35:10 52:23,24 53:2 53:17 75:6 78:20 ad 38:18 add 72:21	advancement 58:4 advent 58:4 adversary 50:14 advocate 14:9 17:15 advocating 19:12 affect 34:22 affiliation 55:3 afford 28:4 36:13 affording 30:21 AFL-CIO 76:15 76:21,22 Africa 55:13,20 African 55:11 62:6,7,10,23,24 63:13 68:24	Amendment's 30:13 amendments 12:10,24 21:12 74:18,20 79:24 America 55:1,2 56:1 American 54:23 55:11 56:2 57:17 62:7,10 62:23,24 63:13 68:24 69:5 Americans 57:23 amount 28:4 42:10 ample 75:17 Ana 8:23	43:15 appointed 7:19 12:2 apportion 26:9 apportioned 28:25 apportioning 47:18 apportionment 14:4 15:10 29:16 36:17 37:18 50:9,12 50:18,19,23 51:1,3,7,10,13 51:19,21,23 52:2 appreciate 82:7	asking 47:14 61:8 82:1 asks 18:25 21:23 55:22 aspect 74:13 aspects 19:11 assign 29:11,12 assigning 28:21 assistant 4:14,18 astroturfing 17:12 attachment 55:4 attempt 16:6,12 attend 14:9 attorney 50:9 51:8,14,25 audience 3:14
accurate 58:2 59:2 acknowledge 18:17 acre 73:3 acres 73:5,10 Act 31:18,24 32:19,20 33:5 34:21 actual 35:10 52:23,24 53:2 53:17 75:6 78:20 ad 38:18 add 72:21 added 27:9 36:6	advancement 58:4 advent 58:4 adversary 50:14 advocate 14:9 17:15 advocating 19:12 affect 34:22 affiliation 55:3 afford 28:4 36:13 affording 30:21 AFL-CIO 76:15 76:21,22 Africa 55:13,20 African 55:11 62:6,7,10,23,24	Amendment's 30:13 amendments 12:10,24 21:12 74:18,20 79:24 America 55:1,2 56:1 American 54:23 55:11 56:2 57:17 62:7,10 62:23,24 63:13 68:24 69:5 Americans 57:23 amount 28:4 42:10 ample 75:17	43:15 appointed 7:19 12:2 apportion 26:9 apportioned 28:25 apportioning 47:18 apportionment 14:4 15:10 29:16 36:17 37:18 50:9,12 50:18,19,23 51:1,3,7,10,13 51:19,21,23 52:2	asking 47:14 61:8 82:1 asks 18:25 21:23 55:22 aspect 74:13 aspects 19:11 assign 29:11,12 assigning 28:21 assistant 4:14,18 astroturfing 17:12 attachment 55:4 attempt 16:6,12 attend 14:9 attorney 50:9 51:8,14,25
accurate 58:2 59:2 acknowledge 18:17 acre 73:3 acres 73:5,10 Act 31:18,24 32:19,20 33:5 34:21 actual 35:10 52:23,24 53:2 53:17 75:6 78:20 ad 38:18 add 72:21 added 27:9 36:6 addition 17:20	advancement 58:4 advent 58:4 adversary 50:14 advocate 14:9 17:15 advocating 19:12 affect 34:22 affiliation 55:3 afford 28:4 36:13 affording 30:21 AFL-CIO 76:15 76:21,22 Africa 55:13,20 African 55:11 62:6,7,10,23,24 63:13 68:24 afternoon 5:15 6:5,22 8:21	Amendment's 30:13 amendments 12:10,24 21:12 74:18,20 79:24 America 55:1,2 56:1 American 54:23 55:11 56:2 57:17 62:7,10 62:23,24 63:13 68:24 69:5 Americans 57:23 amount 28:4 42:10 ample 75:17 Ana 8:23	43:15 appointed 7:19 12:2 apportion 26:9 apportioned 28:25 apportioning 47:18 apportionment 14:4 15:10 29:16 36:17 37:18 50:9,12 50:18,19,23 51:1,3,7,10,13 51:19,21,23 52:2 appreciate 82:7	asking 47:14 61:8 82:1 asks 18:25 21:23 55:22 aspect 74:13 aspects 19:11 assign 29:11,12 assigning 28:21 assistant 4:14,18 astroturfing 17:12 attachment 55:4 attempt 16:6,12 attend 14:9 attorney 50:9 51:8,14,25 audience 3:14 5:10 audio 1:12 75:7
accurate 58:2 59:2 acknowledge 18:17 acre 73:3 acres 73:5,10 Act 31:18,24 32:19,20 33:5 34:21 actual 35:10 52:23,24 53:2 53:17 75:6 78:20 ad 38:18 add 72:21 added 27:9 36:6 addition 17:20 39:23 59:19	advancement 58:4 advent 58:4 adversary 50:14 advocate 14:9 17:15 advocating 19:12 affect 34:22 affiliation 55:3 afford 28:4 36:13 affording 30:21 AFL-CIO 76:15 76:21,22 Africa 55:13,20 African 55:11 62:6,7,10,23,24 63:13 68:24 afternoon 5:15	Amendment's 30:13 amendments 12:10,24 21:12 74:18,20 79:24 America 55:1,2 56:1 American 54:23 55:11 56:2 57:17 62:7,10 62:23,24 63:13 68:24 69:5 Americans 57:23 amount 28:4 42:10 ample 75:17 Ana 8:23 analysis 13:4 62:13 82:13 analysts 4:17	43:15 appointed 7:19 12:2 apportion 26:9 apportioned 28:25 apportioning 47:18 apportionment 14:4 15:10 29:16 36:17 37:18 50:9,12 50:18,19,23 51:1,3,7,10,13 51:19,21,23 52:2 appreciate 82:7 82:10,19	asking 47:14 61:8 82:1 asks 18:25 21:23 55:22 aspect 74:13 aspects 19:11 assign 29:11,12 assigning 28:21 assistant 4:14,18 astroturfing 17:12 attachment 55:4 attempt 16:6,12 attend 14:9 attorney 50:9 51:8,14,25 audience 3:14 5:10
accurate 58:2 59:2 acknowledge 18:17 acre 73:3 acres 73:5,10 Act 31:18,24 32:19,20 33:5 34:21 actual 35:10 52:23,24 53:2 53:17 75:6 78:20 ad 38:18 add 72:21 added 27:9 36:6 addition 17:20 39:23 59:19 additional 24:7	advancement 58:4 advent 58:4 adversary 50:14 advocate 14:9 17:15 advocating 19:12 affect 34:22 affiliation 55:3 afford 28:4 36:13 affording 30:21 AFL-CIO 76:15 76:21,22 Africa 55:13,20 African 55:11 62:6,7,10,23,24 63:13 68:24 afternoon 5:15 6:5,22 8:21 10:17 25:3 74:3 age 41:6,20,23	Amendment's 30:13 amendments 12:10,24 21:12 74:18,20 79:24 America 55:1,2 56:1 American 54:23 55:11 56:2 57:17 62:7,10 62:23,24 63:13 68:24 69:5 Americans 57:23 amount 28:4 42:10 ample 75:17 Ana 8:23 analysis 13:4 62:13 82:13 analysts 4:17 analyze 42:23	43:15 appointed 7:19 12:2 apportion 26:9 apportioned 28:25 apportioning 47:18 apportionment 14:4 15:10 29:16 36:17 37:18 50:9,12 50:18,19,23 51:1,3,7,10,13 51:19,21,23 52:2 appreciate 82:7 82:10,19 approach 17:6	asking 47:14 61:8 82:1 asks 18:25 21:23 55:22 aspect 74:13 aspects 19:11 assign 29:11,12 assigning 28:21 assistant 4:14,18 astroturfing 17:12 attachment 55:4 attempt 16:6,12 attend 14:9 attorney 50:9 51:8,14,25 audience 3:14 5:10 audio 1:12 75:7 August 26:15,23 47:22 49:22
accurate 58:2 59:2 acknowledge 18:17 acre 73:3 acres 73:5,10 Act 31:18,24 32:19,20 33:5 34:21 actual 35:10 52:23,24 53:2 53:17 75:6 78:20 ad 38:18 add 72:21 added 27:9 36:6 addition 17:20 39:23 59:19 additional 24:7 26:17 29:6 36:14 60:17	advancement 58:4 advent 58:4 adversary 50:14 advocate 14:9 17:15 advocating 19:12 affect 34:22 affiliation 55:3 afford 28:4 36:13 affording 30:21 AFL-CIO 76:15 76:21,22 Africa 55:13,20 African 55:11 62:6,7,10,23,24 63:13 68:24 afternoon 5:15 6:5,22 8:21 10:17 25:3 74:3 age 41:6,20,23 45:19,22	Amendment's 30:13 amendments 12:10,24 21:12 74:18,20 79:24 America 55:1,2 56:1 American 54:23 55:11 56:2 57:17 62:7,10 62:23,24 63:13 68:24 69:5 Americans 57:23 amount 28:4 42:10 ample 75:17 Ana 8:23 analysis 13:4 62:13 82:13 analysts 4:17 analyze 42:23 analyzing 63:7	43:15 appointed 7:19 12:2 apportion 26:9 apportioned 28:25 apportioning 47:18 apportionment 14:4 15:10 29:16 36:17 37:18 50:9,12 50:18,19,23 51:1,3,7,10,13 51:19,21,23 52:2 appreciate 82:7 82:10,19 approach 17:6 appropriateness 38:25 approved 74:18	asking 47:14 61:8 82:1 asks 18:25 21:23 55:22 aspect 74:13 aspects 19:11 assign 29:11,12 assigning 28:21 assistant 4:14,18 astroturfing 17:12 attachment 55:4 attempt 16:6,12 attend 14:9 attorney 50:9 51:8,14,25 audience 3:14 5:10 audio 1:12 75:7 August 26:15,23 47:22 49:22 authority 27:11
accurate 58:2 59:2 acknowledge 18:17 acre 73:3 acres 73:5,10 Act 31:18,24 32:19,20 33:5 34:21 actual 35:10 52:23,24 53:2 53:17 75:6 78:20 ad 38:18 add 72:21 added 27:9 36:6 addition 17:20 39:23 59:19 additional 24:7 26:17 29:6 36:14 60:17 Additionally	advancement 58:4 advent 58:4 adversary 50:14 advocate 14:9 17:15 advocating 19:12 affect 34:22 affiliation 55:3 afford 28:4 36:13 affording 30:21 AFL-CIO 76:15 76:21,22 Africa 55:13,20 African 55:11 62:6,7,10,23,24 63:13 68:24 afternoon 5:15 6:5,22 8:21 10:17 25:3 74:3 age 41:6,20,23	Amendment's 30:13 amendments 12:10,24 21:12 74:18,20 79:24 America 55:1,2 56:1 American 54:23 55:11 56:2 57:17 62:7,10 62:23,24 63:13 68:24 69:5 Americans 57:23 amount 28:4 42:10 ample 75:17 Ana 8:23 analysis 13:4 62:13 82:13 analysts 4:17 analyze 42:23	43:15 appointed 7:19 12:2 apportion 26:9 apportioned 28:25 apportioning 47:18 apportionment 14:4 15:10 29:16 36:17 37:18 50:9,12 50:18,19,23 51:1,3,7,10,13 51:19,21,23 52:2 appreciate 82:7 82:10,19 approach 17:6 appropriateness 38:25	asking 47:14 61:8 82:1 asks 18:25 21:23 55:22 aspect 74:13 aspects 19:11 assign 29:11,12 assigning 28:21 assistant 4:14,18 astroturfing 17:12 attachment 55:4 attempt 16:6,12 attend 14:9 attorney 50:9 51:8,14,25 audience 3:14 5:10 audio 1:12 75:7 August 26:15,23 47:22 49:22
accurate 58:2 59:2 acknowledge 18:17 acre 73:3 acres 73:5,10 Act 31:18,24 32:19,20 33:5 34:21 actual 35:10 52:23,24 53:2 53:17 75:6 78:20 ad 38:18 add 72:21 added 27:9 36:6 addition 17:20 39:23 59:19 additional 24:7 26:17 29:6 36:14 60:17	advancement 58:4 advent 58:4 adversary 50:14 advocate 14:9 17:15 advocating 19:12 affect 34:22 affiliation 55:3 afford 28:4 36:13 affording 30:21 AFL-CIO 76:15 76:21,22 Africa 55:13,20 African 55:11 62:6,7,10,23,24 63:13 68:24 afternoon 5:15 6:5,22 8:21 10:17 25:3 74:3 age 41:6,20,23 45:19,22	Amendment's 30:13 amendments 12:10,24 21:12 74:18,20 79:24 America 55:1,2 56:1 American 54:23 55:11 56:2 57:17 62:7,10 62:23,24 63:13 68:24 69:5 Americans 57:23 amount 28:4 42:10 ample 75:17 Ana 8:23 analysis 13:4 62:13 82:13 analysts 4:17 analyze 42:23 analyzing 63:7	43:15 appointed 7:19 12:2 apportion 26:9 apportioned 28:25 apportioning 47:18 apportionment 14:4 15:10 29:16 36:17 37:18 50:9,12 50:18,19,23 51:1,3,7,10,13 51:19,21,23 52:2 appreciate 82:7 82:10,19 approach 17:6 appropriateness 38:25 approved 74:18	asking 47:14 61:8 82:1 asks 18:25 21:23 55:22 aspect 74:13 aspects 19:11 assign 29:11,12 assigning 28:21 assistant 4:14,18 astroturfing 17:12 attachment 55:4 attempt 16:6,12 attend 14:9 attorney 50:9 51:8,14,25 audience 3:14 5:10 audio 1:12 75:7 August 26:15,23 47:22 49:22 authority 27:11

www.DigitalEvidenceGroup.com Digital Evidence Group C'rt 2023

Common Cause, et al. v. Cord Byrd

Audio Transcription

Page 2

authorized 84:3	40:1 41:17 60:4	Bradley 2:13,14	45:24 46:4,7,16	Census/Census
automatic 50:5	67:17 68:18	10:2,3 11:2	46:18	52:16
avail 77:10	benchmark	64:10,12,22	candidates 43:23	censuses 54:7
availability 47:25	42:20,23 43:1,6	65:4	46:11	center 74:10
available 19:2	43:7,14,24	brand-new 12:23	capable 10:14	Centra 55:2
20:22 27:8 40:2	Bend 71:24	break 60:16	capacities 25:11	central 56:2 72:1
48:1,24 52:8	benefit 12:16	breather 38:8	capital 8:15	76:24
61:19 63:11	best 10:1 76:9,10	briefly 56:13	card 3:23	certain 14:10
66:20 69:17,24	76:12 84:5	bright 72:3	cards 18:2	15:15 17:15,19
75:8,10 80:12	better 8:16 10:13	bring 22:15 29:7	care 16:10 77:6	certainly 7:2,8,12
avenues 80:11	beyond 15:6	63:16 68:5	Carolina 33:12	82:15
avoidance 57:13	big 58:4 71:24	broken 37:17	carpet 7:3 21:11	CERTIFICATE
58:11	bill 19:14 59:8,10	48:11	case 15:5 20:5	84:1
aware 15:24	59:12	Broxson 2:7,8	22:15,18 27:24	certify 84:2
awesome 76:18	bills 59:7	7:17,17	33:12 34:18	cetera 17:24
	binding 50:20	Budget 54:21	cases 51:17	44:16
B	bipartisan 77:25	burden 14:19	categories 44:10	chair 2:2,5,6,7
B 31:11 37:2,13	biracial 61:5	Bureau 44:5,24	54:14,23 56:5	3:5,6,19 5:13
back 3:16,16	bit 8:5 52:4 53:14	47:14,17,22	61:1,11 62:14	5:13 6:21 7:16
5:12 6:23 7:4	54:13 59:25	48:12 53:21	68:23	7:17,19 8:8,13
8:15 10:21 25:4	65:12 66:25	54:10,15 55:22	Cause 1:2	10:25 19:24
41:20 47:4 60:3	Black 55:11,12	56:14 57:11	CDLT 84:24	20:8,25 21:3,17
60:22 72:18	62:6,9 63:13,14	58:6,10,20	Cecile 78:4,9	21:20 22:3,21
74:6 79:2,5	blessed 4:19	59:18 60:3,5	cellphones 3:9	23:4,25 24:3,16
backsliding 33:2	block 33:19	61:21 64:5,24	census 24:25	38:10,15 39:1,2
34:7	44:21,25 57:15	66:22	25:1 26:4,8,13	40:3 46:23 47:3
ballot 49:17	57:22 58:18	Bureau's 45:5	27:24 28:17,23	52:13 60:18,21
ballots 49:16,20	blocks 44:21 45:1	53:24	29:6 32:13 41:1	61:14 62:19
49:24	57:13	Burgess 2:15,16	44:5,20,21,24	63:1,18 64:3,9
based 29:1,5,12	blue 71:25	10:8 11:5	44:25 45:1,1,5	64:20 65:7 70:3
29:23 30:12	bodies 30:18	burned 7:3	45:9,9 47:1,1,9	72:13,23 73:21
40:25 54:19	35:14 44:22	burning 21:10	47:9,13,16,22	74:2 76:13 78:3
basic 25:13	body 28:21	business 82:23	48:1,12 52:19	81:4,7,15,17,20
basically 39:14	borrow 24:11	buzzer 74:9	53:5,7,8,12,13	82:7,10,18
79:11,20	boundaries 12:7	Byrd 1:6	53:15,21,24	chairing 11:3,5
basketball 74:9	13:3 28:13,15		54:10,14,15	Chairman 5:4,14
Bay 71:9	29:13,18 32:8	C	55:21,22 56:14	5:16 8:18,22
Beach 9:8	37:10 38:4	C 37:11	56:14,22 57:11	9:6,24 10:2,23
Bean 2:9,10 5:1,4	43:25 44:1,12	calculated 42:4,7	57:13,15,22	25:2 39:3 40:6
5:8 9:12 21:8	44:15,23 53:25	calculates 64:24	58:6,10,14,18	41:8,13 46:22
41:8,14	67:7 70:12	California 57:5	58:19 59:18,19	47:6 52:17
beginning 2:1	72:19	call 2:4	59:20 60:1,3,13	61:15 63:4,21
47:7 74:10	boundary 35:21	called 34:18 39:5	60:23 61:2,20	64:4,12,21
behalf 7:8,14	35:22 59:9	57:12	64:5,6,14,17,24	65:11 70:2,6
21:24	72:22,25	calling 10:5	65:2,9,13,23,24	72:12,24 76:17
behavior 63:8	Bracy 2:11,12	Cambodia 55:8	66:12,21 67:23	77:23
believe 12:20	3:7	candidate 33:21	69:17	chairs 9:25,25
L				

www.DigitalEvidenceGroup.com Digital Evidence Group C'rt 2023

Common Cause, et al. v. Cord Byrd

Audio Transcription

Page 3

				Page 3
aballanges 60:11	alarity 21.2	23:18 73:24	42.12.24.64.17	20.5 0 10 26.0
challenges 60:11 chamber 12:3	clarity 21:2 77:15	3	43:13,24 64:17 65:21	30:5,8,19 36:8
	1	75:18,25 82:20	i e	40:13 41:2,12
chambers 72:15	clause 27:14	comments 18:5	compel 34:3	41:14 43:3
champion 22:14	30:13	18:12,23 23:1	compelled 13:15	67:19 69:24
23:21	Clay 10:6	76:14 82:21	16:2	70:11,16,22
chance 61:3	clear 27:4 63:22	Commission 6:15	compels 30:8	consequently-n
change 70:18	63:23	commissions	33:6,8	35:6,8,16
changed 56:23	click 72:7	28:18,19	compensation	Conservation
68:14	close 76:8	committed 17:7	17:23 18:9	73:25 74:5
changes 59:7,21	clusters 44:25	committee 1:13	compile 62:2	consider 18:23
68:22 73:18	coalition 46:8	2:2 3:13,23 4:4	complete 22:8	19:7 57:15 80:1
Channel 1:14	78:15	4:5,12,13,17	47:5	consideration
characteristics	Coast 60:10	5:14,20 6:9,14	completed 22:13	15:11 24:17
14:11	71:12	6:19 7:1 8:23	completely 74:16	51:15
chart 52:4	coded 27:2	9:4,10,16,22	compliance 37:3	considered 19:18
China 55:8	codified 12:13	10:7,21 11:9,21	42:23	35:9
choice 31:23 33:4	coding 52:6	12:2 15:3 17:18	comply 29:20	considering
33:25 34:9	70:22	19:8,13,16	component 14:10	13:19
36:25 43:13,23	cohesive 33:18	21:15,16 23:15	comprise 45:18	consist 37:1
45:25 46:11,16	coincide 67:6	23:16 25:6,7,24	compromised	consistent 13:2
chose 56:6 58:10	collaborated	48:22,23 59:12	58:9	15:4 19:10
chosen 6:8 30:3	18:15	75:23 82:24	concepts 24:17	consists 37:19
circle 39:13	colleagues 6:23	committee's	concerns 46:19	conspire 14:6
circumstance	16:4	24:24 25:23	conclude 46:21	constantly 54:10
63:17	collected 47:10	committees 6:24	69:25 82:22	constitution
circumstances	collection 60:14	27:12 80:23	conclusion 3:14	12:14 16:17
33:22 40:17	college 56:15	common 1:2	concurred 14:2	26:6,10 27:15
circumstantial	63:24	75:11	conditions 33:10	27:20 29:14,25
13:20	color 32:24 52:6	commonly 44:2	33:11	31:8,14,17,23
cited 60:5	70:22 71:1	communication	conduct 15:3	32:3,5,7,11,16
cities 44:15	Colorado 57:5	15:22	conducted 52:19	34:24,25 35:24
citizen 24:2 78:12	colors 71:25 72:4	communications	53:12	36:6 40:11
citizen's 32:23	combination	16:21 18:18	conducting 27:17	42:19 50:4
citizens 6:1 7:9	62:9,16,21 68:7	75:7	confidence 9:19	52:18,22,25
11:22 50:20	68:11 69:4,7	communities	9:22	74:21,23,25
79:21	combinations	13:8	configurations	81:11,23
citizens' 79:22	56:9	community	17:16	constitutional
80:14	combining 68:25	45:23 46:14,20	conflict 37:4,25	6:3 7:8,25 9:20
city 28:19 59:13	come 2:3 6:17	55:4	conforming 51:4	12:5 15:1,7,16
59:23 66:1	9:19 22:1 24:8	compact 32:6	congregation	15:18 27:10
civic 74:10	24:12 30:7	33:15 37:8	65:16	29:17 30:25
civil 60:10	33:11	38:16	Congress 26:18	constitutionality
claim 63:16	comes 21:23	compactness	27:17	14:21
clarification	53:16,20	13:1 38:2,21	congressional	constitutionally
21:22	coming 74:24	39:25	11:4 12:6,12	10:9
clarifies 37:11	78:11,12	compare 41:18	13:25 26:1	Constitutions
clarify 20:6,7	comment 18:16	compared 42:22	27:13 29:3,23	29:22
J =,			,	
	•	•	•	•

www.DigitalEvidenceGroup.com Digital Evidence Group C'rt 2023

Common Cause, et al. v. Cord Byrd

Audio Transcription

Page 4

consultants	57:8 63:14	31:13,16 37:16	data.census.gov	48:15
13:16,23 14:5	66:12	42:18	27:8 69:25	delivered 26:15
contact 5:5 17:3	counties 5:19 8:4	cross 11:19 35:14	database 53:24	26:20,24 48:6,7
20:11 35:11,13	10:5 28:23	46:5	dataset 44:6	60:3,6
contactor 20:13	34:15 45:7	cross-reference	59:24 62:2	delivery 47:25
contacts 20:20	58:18 65:22	58:7	date 43:4 44:6	48:4 49:17
contain 18:7 54:4	71:13 72:20	cross-tabulate	48:8 49:19 50:1	delve 25:17
contained 31:13	73:12 77:2	61:24	57:4	demands 76:9,10
31:14 32:4,13	counting 62:25	crossover 46:1	DATED 84:6	democratic 74:13
37:19	63:3 76:11	Cuban 56:1	dates 48:22 49:9	demographic
contains 31:8	country 66:16	cues 22:11	day 5:11 47:9,16	47:23 53:18
33:5 34:9,25	67:24 68:16	culture 56:3	49:12 59:19,20	59:22 69:18
42:17 45:22	counts 64:5	current 43:7	84:6	demographics
contemplated	county 6:7,15	69:23 70:11	days 50:8,15,25	54:6
23:5	8:10 9:1,1,8	71:18 76:11	51:6,24	denial 32:22
context 32:19	10:6,19 28:18	currently 27:8	deadline 26:21	denying 36:21
44:13	29:13 34:19	69:16 71:7	dealing 38:1	Department 63:9
contiguity 37:22	44:8,14 45:3	cycle 12:20 17:11	deals 36:8,9	deposition 13:14
contiguous 32:4	59:9,10 65:25	19:25 21:11	decade 15:6 52:8	deposition 13:14
35:6,8,10 37:1	65:25 67:6,8,8	23:9,10 26:12	December 47:21	depositions 13.21 depository 20:4
continue 16:14	71:14 73:1,2,7	39:1 44:17	49:3	deputy 74:4
48:14 70:5	73:14	47:21 48:10,12	decennial 26:8	derive 27:18
continued 56:14	couple 7:22 33:5	67:1,18	28:17 32:13	DeSantis 59:11
56:15 65:15	course 7:7 23:19	cycles 15:25	45:9 53:7	designates 53:11
80:5	court 12:16 13:1	cycles 15.25	decision 14:4	detail 25:18 63:6
continues 63:24	13:6,11,13,23	D	15:14,16 34:20	71:22
convene 49:10	14:3,19 15:9,13	D.C 1:24	1	details 57:24
	1 ' '	Dana 2:4 4:13	decision-making 13:18	1
conversations	30:1,2,14,16,24 34:18 37:18	Danna 4:12	1	determination 15:12
16:4,5	3	dark 71:25	declaratory 50:11	1
Convex 38:18,22	39:24 50:10,13	Darryl 5:17	30:11	determine 34:11
20.5 12 15			daa	50.22 52.20
39:5,13,15	50:17,22 51:5,9		decrease 65:24	50:22 52:20
cool 76:20	51:15,22,23	data 7:10 20:17	decreased 68:9	determined 53:1
cool 76:20 Cord 1:6	51:15,22,23 court's 12:22	data 7:10 20:17 25:1 26:3,14,19	decreased 68:9 defeat 33:20	determined 53:1 determining
cool 76:20 Cord 1:6 corner 35:13	51:15,22,23 court's 12:22 14:2	data 7:10 20:17 25:1 26:3,14,19 26:23,24 27:1,2	decreased 68:9 defeat 33:20 defer 15:14	determined 53:1 determining 50:11,17,19
cool 76:20 Cord 1:6 corner 35:13 correct 21:16,17	51:15,22,23 court's 12:22 14:2 courts 14:25	data 7:10 20:17 25:1 26:3,14,19 26:23,24 27:1,2 27:6 32:12 45:9	decreased 68:9 defeat 33:20 defer 15:14 deference 14:20	determined 53:1 determining 50:11,17,19 develop 6:2
cool 76:20 Cord 1:6 corner 35:13 correct 21:16,17 39:4	51:15,22,23 court's 12:22 14:2 courts 14:25 35:12 40:15	data 7:10 20:17 25:1 26:3,14,19 26:23,24 27:1,2 27:6 32:12 45:9 47:1,24 48:1,5	decreased 68:9 defeat 33:20 defer 15:14 deference 14:20 defined 44:5,13	determined 53:1 determining 50:11,17,19 develop 6:2 developed 15:5
cool 76:20 Cord 1:6 corner 35:13 correct 21:16,17 39:4 correspondence	51:15,22,23 court's 12:22 14:2 courts 14:25 35:12 40:15 44:14	data 7:10 20:17 25:1 26:3,14,19 26:23,24 27:1,2 27:6 32:12 45:9 47:1,24 48:1,5 48:6,10,13,15	decreased 68:9 defeat 33:20 defer 15:14 deference 14:20 defined 44:5,13 definition 38:20	determined 53:1 determining 50:11,17,19 develop 6:2 developed 15:5 developments
cool 76:20 Cord 1:6 corner 35:13 correct 21:16,17 39:4 correspondence 16:20	51:15,22,23 court's 12:22 14:2 courts 14:25 35:12 40:15 44:14 coverage 34:10	data 7:10 20:17 25:1 26:3,14,19 26:23,24 27:1,2 27:6 32:12 45:9 47:1,24 48:1,5 48:6,10,13,15 52:16 53:5,18	decreased 68:9 defeat 33:20 defer 15:14 deference 14:20 defined 44:5,13 definition 38:20 definitions 45:11	determined 53:1 determining 50:11,17,19 develop 6:2 developed 15:5 developments 58:3
cool 76:20 Cord 1:6 corner 35:13 correct 21:16,17 39:4 correspondence 16:20 Corridor 11:15	51:15,22,23 court's 12:22 14:2 courts 14:25 35:12 40:15 44:14 coverage 34:10 34:16,16	data 7:10 20:17 25:1 26:3,14,19 26:23,24 27:1,2 27:6 32:12 45:9 47:1,24 48:1,5 48:6,10,13,15 52:16 53:5,18 53:19 54:5,14	decreased 68:9 defeat 33:20 defer 15:14 deference 14:20 defined 44:5,13 definition 38:20 definitions 45:11 Delaware 57:5	determined 53:1 determining 50:11,17,19 develop 6:2 developed 15:5 developments 58:3 deviation 42:1,7
cool 76:20 Cord 1:6 corner 35:13 correct 21:16,17 39:4 correspondence 16:20 Corridor 11:15 71:11 72:2	51:15,22,23 court's 12:22 14:2 courts 14:25 35:12 40:15 44:14 coverage 34:10 34:16,16 COVID- 3:20	data 7:10 20:17 25:1 26:3,14,19 26:23,24 27:1,2 27:6 32:12 45:9 47:1,24 48:1,5 48:6,10,13,15 52:16 53:5,18 53:19 54:5,14 56:21 57:11,12	decreased 68:9 defeat 33:20 defer 15:14 deference 14:20 defined 44:5,13 definition 38:20 definitions 45:11 Delaware 57:5 delay 60:6	determined 53:1 determining 50:11,17,19 develop 6:2 developed 15:5 developments 58:3 deviation 42:1,7 42:10,14
cool 76:20 Cord 1:6 corner 35:13 correct 21:16,17 39:4 correspondence 16:20 Corridor 11:15 71:11 72:2 councils 76:25	51:15,22,23 court's 12:22 14:2 courts 14:25 35:12 40:15 44:14 coverage 34:10 34:16,16 COVID- 3:20 COVID-19 60:8	data 7:10 20:17 25:1 26:3,14,19 26:23,24 27:1,2 27:6 32:12 45:9 47:1,24 48:1,5 48:6,10,13,15 52:16 53:5,18 53:19 54:5,14 56:21 57:11,12 57:14,20,21	decreased 68:9 defeat 33:20 defer 15:14 deference 14:20 defined 44:5,13 definition 38:20 definitions 45:11 Delaware 57:5 delay 60:6 delays 48:12 60:1	determined 53:1 determining 50:11,17,19 develop 6:2 developed 15:5 developments 58:3 deviation 42:1,7 42:10,14 deviations 40:20
cool 76:20 Cord 1:6 corner 35:13 correct 21:16,17 39:4 correspondence 16:20 Corridor 11:15 71:11 72:2 councils 76:25 counsel 4:12 17:4	51:15,22,23 court's 12:22 14:2 courts 14:25 35:12 40:15 44:14 coverage 34:10 34:16,16 COVID- 3:20 COVID-19 60:8 create 17:16	data 7:10 20:17 25:1 26:3,14,19 26:23,24 27:1,2 27:6 32:12 45:9 47:1,24 48:1,5 48:6,10,13,15 52:16 53:5,18 53:19 54:5,14 56:21 57:11,12 57:14,20,21 58:4,6,8,19	decreased 68:9 defeat 33:20 defer 15:14 deference 14:20 defined 44:5,13 definition 38:20 definitions 45:11 Delaware 57:5 delay 60:6 delays 48:12 60:1 64:14,16	determined 53:1 determining 50:11,17,19 develop 6:2 developed 15:5 developments 58:3 deviation 42:1,7 42:10,14 deviations 40:20 devices 3:10
cool 76:20 Cord 1:6 corner 35:13 correct 21:16,17 39:4 correspondence 16:20 Corridor 11:15 71:11 72:2 councils 76:25 counsel 4:12 17:4 count 52:25 53:2	51:15,22,23 court's 12:22 14:2 courts 14:25 35:12 40:15 44:14 coverage 34:10 34:16,16 COVID- 3:20 COVID-19 60:8 create 17:16 created 20:19	data 7:10 20:17 25:1 26:3,14,19 26:23,24 27:1,2 27:6 32:12 45:9 47:1,24 48:1,5 48:6,10,13,15 52:16 53:5,18 53:19 54:5,14 56:21 57:11,12 57:14,20,21 58:4,6,8,19 59:4,18,22 60:6	decreased 68:9 defeat 33:20 defer 15:14 deference 14:20 defined 44:5,13 definition 38:20 definitions 45:11 Delaware 57:5 delay 60:6 delays 48:12 60:1 64:14,16 deliberate 7:22	determined 53:1 determining 50:11,17,19 develop 6:2 developed 15:5 developments 58:3 deviation 42:1,7 42:10,14 deviations 40:20 devices 3:10 16:24,24
cool 76:20 Cord 1:6 corner 35:13 correct 21:16,17 39:4 correspondence 16:20 Corridor 11:15 71:11 72:2 councils 76:25 counsel 4:12 17:4 count 52:25 53:2 56:15 59:2	51:15,22,23 court's 12:22 14:2 courts 14:25 35:12 40:15 44:14 coverage 34:10 34:16,16 COVID-3:20 COVID-19 60:8 create 17:16 created 20:19 creates 25:25	data 7:10 20:17 25:1 26:3,14,19 26:23,24 27:1,2 27:6 32:12 45:9 47:1,24 48:1,5 48:6,10,13,15 52:16 53:5,18 53:19 54:5,14 56:21 57:11,12 57:14,20,21 58:4,6,8,19 59:4,18,22 60:6 60:15,17,23	decreased 68:9 defeat 33:20 defer 15:14 deference 14:20 defined 44:5,13 definition 38:20 definitions 45:11 Delaware 57:5 delay 60:6 delays 48:12 60:1 64:14,16 deliberate 7:22 7:25	determined 53:1 determining 50:11,17,19 develop 6:2 developed 15:5 developments 58:3 deviation 42:1,7 42:10,14 deviations 40:20 devices 3:10 16:24,24 dialogue 10:15
cool 76:20 Cord 1:6 corner 35:13 correct 21:16,17 39:4 correspondence 16:20 Corridor 11:15 71:11 72:2 councils 76:25 counsel 4:12 17:4 count 52:25 53:2 56:15 59:2 60:13 62:3,7	51:15,22,23 court's 12:22 14:2 courts 14:25 35:12 40:15 44:14 coverage 34:10 34:16,16 COVID-3:20 COVID-19 60:8 create 17:16 created 20:19 creates 25:25 creation 34:4	data 7:10 20:17 25:1 26:3,14,19 26:23,24 27:1,2 27:6 32:12 45:9 47:1,24 48:1,5 48:6,10,13,15 52:16 53:5,18 53:19 54:5,14 56:21 57:11,12 57:14,20,21 58:4,6,8,19 59:4,18,22 60:6 60:15,17,23 64:6 65:10,13	decreased 68:9 defeat 33:20 defer 15:14 deference 14:20 defined 44:5,13 definition 38:20 definitions 45:11 Delaware 57:5 delay 60:6 delays 48:12 60:1 64:14,16 deliberate 7:22 7:25 delighted 9:9	determined 53:1 determining 50:11,17,19 develop 6:2 developed 15:5 developments 58:3 deviation 42:1,7 42:10,14 deviations 40:20 devices 3:10 16:24,24 dialogue 10:15 difference 26:25
cool 76:20 Cord 1:6 corner 35:13 correct 21:16,17 39:4 correspondence 16:20 Corridor 11:15 71:11 72:2 councils 76:25 counsel 4:12 17:4 count 52:25 53:2 56:15 59:2	51:15,22,23 court's 12:22 14:2 courts 14:25 35:12 40:15 44:14 coverage 34:10 34:16,16 COVID-3:20 COVID-19 60:8 create 17:16 created 20:19 creates 25:25	data 7:10 20:17 25:1 26:3,14,19 26:23,24 27:1,2 27:6 32:12 45:9 47:1,24 48:1,5 48:6,10,13,15 52:16 53:5,18 53:19 54:5,14 56:21 57:11,12 57:14,20,21 58:4,6,8,19 59:4,18,22 60:6 60:15,17,23	decreased 68:9 defeat 33:20 defer 15:14 deference 14:20 defined 44:5,13 definition 38:20 definitions 45:11 Delaware 57:5 delay 60:6 delays 48:12 60:1 64:14,16 deliberate 7:22 7:25	determined 53:1 determining 50:11,17,19 develop 6:2 developed 15:5 developments 58:3 deviation 42:1,7 42:10,14 deviations 40:20 devices 3:10 16:24,24 dialogue 10:15

www.DigitalEvidenceGroup.com Digital Evidence Group C'rt 2023

Common Cause, et al. v. Cord Byrd

Audio Transcription

Page 5

				rage J
differences 72:10	district 5:17 7:18	40:22 73:12	46:17 49:22,25	equal 13:3 29:20
different 23:9	8:2,2,9,24 9:2,7	dividing 35:4	50:1	29:22 30:11,13
25:11 39:10	10:4,18 12:6	42:7	elections 27:14	31:9,12,13
40:16 45:12	13:6 15:15	doing 14:15 19:3	27:17	36:21 37:6 38:1
53:17 56:9 69:1	17:15 18:21	19:10 43:21	electoral 28:15	40:9,12 79:16
70:10,23 80:22	21:5 28:12	77:16	electorate 41:24	equality 31:3
differential 58:13	31:11 32:1,8	dominant 62:25	electronic 3:9	equally-weight
58:15	33:7,8,14,17	door 79:2	16:21	40:11
differently 49:6	35:9,12,20,21	door-to-door	Eleven 74:17	Escambia 8:4
differs 34:2	35:21,22 36:17	60:12 66:24	eliminates 43:18	especially 75:24
digital 1:23 80:12	38:2 39:12,20	Doug 7:17	email 16:24 20:1	essentially 63:8
diminish 36:23	41:22,23,25	drafts 75:4	20:21 80:12	63:12 79:10
diminishment	42:3,8,9,16	draw 15:14 25:22	emails 16:20 20:2	establish 37:14
31:20 34:23	43:16,19,21	30:8 33:13	20:4,6	38:6 77:18
37:20 43:17	45:16,16,20,21	drawing 28:12	embarked 12:8	established 34:21
61:12	45:22 46:1,1,8	31:25 33:7,8	embarking 12:1	52:18 54:21
direct 13:20	46:8,13,13	36:10,15 40:24	enable 33:19	et 1:2 17:24
20:13	67:11,14,16,18	42:18	enacted 18:21	44:16
directed 16:15	67:20 70:12,22	drawn 13:25	enacting 32:21	ethnicity 54:14
26:5	71:14,16 79:23	14:18 36:17,20	enactment 16:22	54:19 55:21
directly 13:17	district's 42:11	40:19 45:13	encourage 17:3	60:22 61:7 68:3
20:11	districts 9:21	drive 27:12	75:2,2	Europe 55:20
director 4:9	11:17,18 12:12	Due 48:12	encouragement	everybody 6:4,18
24:23 74:4	13:4 16:22	duty 7:8	19:15	8:14 79:16
directs 24:5	25:22 26:2	Duval 21:7 67:7	encouraging	everyone's 25:8
27:15,21	27:13,19,23		77:22	evidence 1:23
dirt 44:11	28:15 29:12,16	E	endeavor 8:20	13:15,20
disclose 17:19	29:23 30:9,12	earlier 54:11	energy 78:22	exact 81:9,12,21
disclosed 17:22	31:4,5 32:4,6	66:15 72:18	enforcer 42:21	82:14
disclosure 57:13	34:4 35:4,7,9	easily 44:1	engage 74:23	examined 18:19
57:17 58:11	35:16,17,19	East 55:6,20	77:19	example 35:18
discovery 13:21	36:1,4,15,19,25	easy 6:16	engaged 77:5	55:8 57:14
discretion 15:20	37:6,7,8 38:16	edges 39:18,19	enjoy 77:7	60:25 62:6
discrimination	40:13,15,19,22	edit 64:6	ensure 75:4 76:2	examples 23:4
33:1 34:5,12	40:24 41:3,15	effect 34:22	ensuring 11:11	exceed 69:5
discriminatory	41:16 42:4 43:8	42:21 59:15,16	enter 50:16	exceeded 68:18
63:8,16	45:12 61:9,10	effective 45:21	enthusiasm	excellent 61:17
discuss 26:19	69:24 70:10,16	eight 57:4	82:11	exchange 17:25
discussed 66:11	70:19,24 71:2,5	either 22:17 36:1	entire 11:11	18:12 73:15
disfavor 16:7,8	71:6,8,13,19,20	68:6	74:14	excited 5:11 7:1
36:18	72:9 74:12	elect 31:22 33:3	entirely 36:2	8:11,18 9:15
disfavors 36:11	78:15 79:9 81:8	33:24 34:8	enumerated	11:8 80:4,14
display 70:9	81:9,10,25	36:24 43:12,23	58:16	exciting 6:23
71:21	distrust 78:23	45:24 46:4,11	enumeration	excuse 15:7
displayed 71:10	diverse 76:3	46:16,17	52:23,24 64:23	32:17 33:8 41:5
disrupt 60:14	divide 71:1	elected 80:16	environment	41:22 50:18
distributed 30:18	divided 35:5	election 30:5	25:19	55:2 65:19 67:4

www.DigitalEvidenceGroup.com Digital Evidence Group C'rt 2023

Common Cause, et al. v. Cord Byrd

Audio Transcription

			t	
71:2 73:4	far 23:6 24:4	finds 51:22	follow-up 21:1	full-blast 49:4
excused 3:7	55:6 56:20	fire 80:13	60:12,13 66:24	functional 13:3
existing 32:9	71:15	first 3:13 4:2,3	followed 15:25	62:12
34:7 37:9	fastest 66:4	6:24 8:3 12:9	48:25 52:7 69:7	fundamentally
exists 31:17	fastest-growing	21:6 49:16,20	following 26:8	12:24
expanded 13:11	66:16	66:19 71:12	28:23 38:25	further 25:18
14:24	favor 16:8 32:1,1	76:19	75:3 79:14	40:3 64:9 65:7
expect 7:13 22:25	36:18	five 50:25 73:5,9	follows 41:1 43:2	future 20:23
49:5	favor/disfavor	Flagler 71:12	54:22	76:10 77:9
expected 58:23	37:21	FLCD 43:4	foregoing 84:3	
69:10	favoritism 13:9	FLHD 43:5	forgot 21:5	G
experience 4:20	favors 36:11	flipped 14:19	form 18:2,6,6	gained 26:17
4:21	feasible 30:20	Florida 1:14 3:16	21:25 46:10	66:3
explain 19:9	32:9 37:8	7:9,15 8:10,11	53:20	gaining 70:21
explanation	feature 44:20	9:2 10:5 11:13	formal 27:1,6	Gayle 9:6
21:13 23:25	features 32:10	11:14,14,15,16	48:4	general 17:4 25:6
47:1 52:16	44:2,23 53:25	11:20 12:14,16	formally 26:15	35:3 49:24,25
explicitly 53:4	54:1,2	12:22,25 13:24	format 26:14,25	50:9 51:8,14,25
expound 22:24	federal 26:22	15:9 16:16,17	27:7 47:25 48:7	67:15
express 42:6	31:18,24 37:5	22:5 23:6,7	48:13 75:12	generally 39:11
extensive 75:13	37:25 42:25	26:1,5,16 27:20	formatted 27:7	40:14
extracts 53:22	49:15 53:12	29:6,11,12,14	48:4,15	generations
extraordinary	federally 53:11	29:21 31:17,18	formed 44:21	76:10,11
51:1,7,13	feel 11:19 80:14	31:23 32:3,5,7	forms 55:22	geo 54:9
eye 5:5	feeling 78:19	32:10,14,15	formula 34:10,17	geographic 13:2
	Ferrin 4:10	34:14,24,25	forth 7:4 35:23	32:10 37:9 38:3
F	24:23 25:1,2	37:17 40:18	37:13 51:9	43:25,25 53:19
faces 8:16 74:7	39:3 40:6 41:13	41:3 42:19,25	Fortunately	53:23,25 54:8
facial 50:5	47:6 52:17	44:17 50:4 51:4	14:23	64:7 76:25
fact 14:6 51:15	61:15 63:4 64:4	53:3,10 59:6	forward 5:12 6:2	geographical
56:8 59:19	64:21 65:5,11	63:23 64:22	7:5,7 8:6 9:23	44:6,19 59:4,21
61:25	70:6 72:24	66:17 67:3,11	10:14,16,21,22	69:22
factors 60:5	field 27:4 61:18	67:15 68:18	11:7 15:23 17:5	
facts 66:9	figure 57:18	70:10 71:7,8,18	22:15,16 52:15	33:15
fails 51:21	file 1:12 20:19,21	72:2,4 73:25	77:21,21 80:5	geography 53:16
fair 6:3,10 7:22	51:8,25	74:4,17 75:19	forwarding 20:4	58:17
9:18,21 74:12	files 53:20	76:8,15,21,22	found 42:19 79:8	geometric 13:1
78:14 79:8,23	filing 50:15	77:1 78:4,11	four 26:20 33:21	geometry 59:3
81:8,9,10,25	Filipino 57:16,23	81:24	60:8	gerrymandering
fairdistrictscoa	fill 3:23	Florida's 26:1	Fourteenth 31:15	79:18
79:10	filled 21:25 66:22	31:8	fourth 53:9	getting 77:12
fairness 79:15	filling 47:12	Florida- 66:8	frankly 7:18	79:16
falls 45:25	finalized 49:18	Floridians 75:24	free 15:6,7 48:19	Gibson 2:17,18
false 17:16	finally 18:17	flow 52:4	frequently 28:10	19:23,24 20:24
familiar 25:8 40:9	36:25 44:12	FLSD 43:6	front 11:23	21:1,4,18 38:13
	Find 75:19	follow 63:5 78:25	fulfilling 12:4	38:15 39:4
families 76:23	finding 14:3,17	79:21	full 9:22 49:4	60:19,21 61:16
	 	<u> </u>		<u> </u>

Common Cause, et al. v. Cord Byrd

Audio Transcription

62:18,21 63:2	78:1	heartland 11:16	54:2	incarceration
77:2	groups 14:8	help 4:22 78:1		57:4
Gingles 33:10,12	18:10 43:23	Henry 34:14	<u> </u>	include 44:7 56:5
give 19:19 41:9	44:25 45:17	hierarchy 44:19	I-4 11:15 71:11	62:10 71:14
64:15	55:13 56:6	53:15	72:2	72:11
given 20:11 23:5	68:21 79:17	high- 25:14	Icromueler 4:16	included 18:19
gives 7:12	growing 66:4	higher 39:20	ID 54:9	44:8 62:9
glad 7:2	67:9,12	40:14	idea 20:15	includes 8:25
go 3:10 4:5 22:10	growth 28:16	highly 39:16	ideal 40:21,25	10:4 50:4 53:24
24:21 38:11	66:13 67:9,12	highway 44:10	42:2,8,11 67:17	57:5 60:8 69:11
47:4 60:16,17	69:13 71:10	highways 44:7,8	70:15	69:23 73:22
62:19 63:6	Guam 55:16	Hillsborough	ideas 23:22 24:5	75:22 81:24
72:18 81:5	guidance 17:4	5:18 34:15	identifiable 58:1	including 54:1
goals 77:14	24:1,3,5,7 35:3	hint 15:7,8	identification	55:1,8 57:16
goes 20:21 59:1	63:5	Hispanic 54:17	54:20	72:9
going 4:21 6:9	guide 4:22 22:11	55:23,24,24	identifier 54:8	inclusion 18:24
7:4 11:23 12:1	guiding 12:3	56:11 62:11,24	identify 54:16	19:13
17:5 24:22	guys 76:18	69:10,14	56:10 67:25	incorporated
39:11 41:3,18		historic 5:11	69:14	44:14 67:3
49:3 60:22 70:1	H	historically-pe	identifying 68:4	increase 68:18
70:23,24 71:20	half 67:13 73:5,9	43:20	68:11,24	increased 7:11
77:16,17 80:25	81:14	history 34:11	identity 18:7	incumbent 13:10
81:1,3,17	hand 3:24	52:10 78:20	57:19	16:9 32:2 36:12
good 5:9,10,15	handful 56:23	Holder 34:19	III 12:13 27:19	36:19 37:22
6:5,21 8:14,21	handle 24:1	home 10:6 64:1	29:13 31:10	indentations
10:17 11:20	handout 60:24	homes 56:17	35:2 36:5,7	39:14
20:9 25:3,12	hands 74:16	honor 8:7,19 9:3	50:3,7	India 55:8
74:2 78:19	happen 6:19	10:6,20	image 44:18	Indian 54:24
governed 50:3	74:10	hopefully 7:5	impartial 14:12	55:7 59:9 69:6
governing 12:10	happens 6:12	62:16	implementation	73:1,4,4,6
governor 50:24	happy 3:15 5:19	hoping 6:19	28:5	indicate 56:7
59:11	8:14,14 25:3	house 19:3 21:7	important 15:23	indicated 15:13
granular 71:20	hard 12:19	23:7,11 28:24	49:8 56:4 58:24	22:22 62:4
grassroots 17:17	Hardee 34:14	29:8,15 35:4,8	61:22 74:7,13	indicates 52:7
21:23 22:3	harm 79:16	40:19 41:4,16	impression 17:16	indicators 13:5
great 10:15,15	Harrell 2:19,20	43:5 47:19	improper 14:1	individual 20:18
63:6	9:5,6	59:12 67:16	14:18	23:20 24:2 42:4
greatest 28:4	Hawaii 55:16	71:18 73:10,13	improve 66:25	43:16 57:19
grew 26:16 65:18	Hawaiian 55:14	73:17	in-combination	60:25
66:5 67:16,20	69:8	households 64:25	68:20	individual's
69:15	head 65:3	65:1	inappropriately	54:18
group 1:23 10:13	hear 78:20 80:10	housing 47:24	16:13	influence 14:6
18:15 32:25	81:1	66:11	inaudible 47:2	16:13 46:12,17
46:2,10 56:13	heard 7:18 77:22	Hull 38:18,23	57:18 58:9 65:4	information
56:18 58:18	80:15,24	39:6,13,15	incarcerated	17:20 53:23
62:5 63:23 68:3	hearings 14:9	humble 11:1	56:24,25 57:8	54:5 69:21
68:7 69:7,8	heart 7:19 80:14	hydrography	64:2	Initiative 79:23

Common Cause, et al. v. Cord Byrd

Audio Transcription

injected 58:21	4:25	13:12	42:24 43:11,22	legislative 4:18
input 5:25 10:16	introduced 21:6	judiciary's 14:24	45:13,17 46:2,9	11:6 12:6,11
75:13,22,23	introducing 5:8	July 49:20	46:14 76:2	13:13,17 14:20
80:6,7	introductory	jump 27:10	79:17 81:7,8,9	15:10,11,19
inquiries 24:1,2	22:22	jumped 7:19	81:21,24	16:5 18:20
insight 14:23	invalid 50:24	June 49:14 59:11	large 46:4,15	19:11 26:2
insufficient 35:14	51:23	59:16	larger 29:2 30:17	27:19,22 28:21
insulate 16:10	invalidated 34:17	jurisdiction	largest 42:15	29:16 30:12,18
integrity 74:14	invest 7:23	24:24 25:7,24	65:25 66:1 67:3	36:1,9 40:15
74:14	involved 13:17	34:13	67:8 68:2 69:2	50:6 52:5 59:5
intend 15:3	25:10 75:20	jurisdictions	lastly 46:12	69:23
intent 13:5 14:1	78:16	34:16	48:17 51:20	legislators 13:15
14:19 15:8 32:1	Islander 55:14	Justice 63:9	71:17	13:22 16:1
36:18,20 37:21	69:8	Justin 4:16	late 60:7	legislature 12:8
82:16	Islands 55:10,17		latest 28:17	16:7 26:7 27:11
intention 15:17	issue 7:23 80:21	K	Latino 54:17	27:21 40:18
intentionally	issues 15:21	keep 70:1	55:23,24,25	50:23,25 51:2
16:12 36:11	it'll 41:4	Kelli 10:18	56:11 69:10,15	51:11,20 59:6
intentions 19:10	item 4:3 24:20	kind 17:9 39:18	launch 52:9	legislature's
intents 28:11	Ivey 2:5,7,9,11	40:8 45:14	launches 72:6	14:14,22 15:14
interact 80:23	2:13,15,17,19	47:20 49:3	launching 48:19	legislatures
interaction 80:6	2:21,23,25 3:2	70:20 71:17	law 15:5 18:21	13:24 27:15
interactionable	3:4 4:12	79:1 80:17	26:22 37:5,25	28:18
80:8		kinds 45:12	42:25 59:10,20	lessons 12:19,21
interactive 17:8	J	know 5:23 6:9,11	78:25 79:14,21	let's 4:24 10:23
22:23,24 24:6	Jacksonville 5:9	24:10 25:10	laws 57:7	38:11 40:4
69:20 72:6 77:7	21:8 67:2,5	26:4 38:17 61:1	lead 8:17	46:25 47:4 65:9
interchangeably	jagged 39:18	65:2,5 67:6	Leader 77:2	70:5
28:11	January 26:13	76:5,7 77:8	leadership 8:6	level 25:15 42:9
interest 13:8	28:1,3 49:11	78:21,23 79:1	10:23	42:13 58:25
18:11	59:17	79:14 80:3,11	leading 7:3	69:22 71:20
interested 6:11	Japan 55:9	80:25 81:2	league 78:4,10,13	levels 58:17
interests 16:11	Jason 4:11,19	known 30:7	78:14	Li 4:15
46:19 50:14	Jay 4:10,19 7:2	33:10	leans 62:21	lieu 53:2
interim 48:21,23	Jennifer 10:3	knows 21:7	learn 4:21 12:21	light 61:8
interpret 12:17	Jersey 57:6	Korea 55:9	learned 12:19	lights 80:13
interpretation	job 6:15 11:11,20		led 10:13 79:23	Likewise 68:13
12:23	11:23		Lee 8:10 71:14	limited 13:13
interpreted	Johns 8:4 71:12	labels 27:4	left 4:9,11	Linda 6:6
14:25 29:25	joint 19:2 23:13	labor 76:25	Legacy 26:14,25	line 36:10
30:14 31:4	48:19 50:8 51:3	Lake 10:19	27:2 47:25 48:7	linear 54:1
35:17	51:16,18	land 73:5,8,15	48:13	lines 30:21 59:9
interrupt 41:9	Jonathan 73:24	landfall 60:9	legal 21:14 25:18	74:15
interstates 44:7	73:25 74:3	landmarks 54:3	44:23 45:7	linked 54:6
Intraocular	judgment 50:11	language 31:21	60:10	list 18:14 48:21
39:24	50:16,16 51:4	32:25 33:9 34:8	legally-enforce	listed 45:15
introduce 4:4,6	judiciary 12:18	34:12 36:13,22	42:20	70:13

Common Cause, et al. v. Cord Byrd

Audio Transcription

Page 9

listen 19:19	maintains 55:2,3	25:13	methodology	motion's 83:2
litigation 15:25	majority 33:16	meals 17:24	25:21	move 4:24 17:5
little 8:5 25:18	33:18 43:19	mean 28:12 31:5	methods 58:12	22:15 24:20
53:14 54:13	45:16,18,25	35:17,20 73:16	metro 65:17,21	38:8,12 40:4
59:25 65:12	46:3,5,11 56:20	meaningful	66:2,16	46:25 52:15
66:25 70:23	majority/mino	75:20	metropolitan	65:9 73:23
71:22 73:16	33:7	means 22:25 30:4	65:16	77:21
74:15	makeup 11:8	34:20 52:25	Mexican 56:1	moved 73:13
lived 56:18	making 6:12 52:1	55:5,11 68:9	Miami-Dade	movement 17:17
livestreamed	Malaysia 55:9	75:21	8:25	moves 82:25
75:6	MALE 47:2	meant 55:25	Middle 55:20	moving 15:23
living 52:21	Management	66:21	mile 59:14	36:5
65:20	54:21	measure 25:19	million 26:17	multiple 61:25
lobby 22:14	manipulate 14:6	39:9,12	67:4 68:4,5,6	75:25 76:1
lobbyist 17:21	manner 15:4	measured 42:10	68:15,17 69:4	multiracial 68:13
local 24:13 45:4	27:16 72:7	68:15	69:12 76:22	68:14,20
location 56:18	map 18:13,16	measurement	mindful 16:20	municipality
57:3 63:25 64:8	21:24 22:1,4,14	39:9	minorities 31:22	44:15
lodgings 17:24	22:15 32:21	media 24:1 80:23	33:3 34:8,13	
long 15:15 38:5	42:18 69:18	81:2	36:14,22 42:24	N
longer 34:22	70:21 71:4	meet 9:20 19:18	minorities' 46:6	name 8:23 10:3
look 6:1 9:23	72:14 74:15	22:13 23:21	minority 13:4	74:3 78:9
10:14,16 11:7	75:4	48:24	32:17,18,25	named 43:1
11:12 17:5	map-drawing	meeting 3:8,11	33:9,14,14,17	national 56:5
22:19 61:9 70:8	48:20	4:2 49:6	33:22 34:4,4	nationwide 69:5
70:23 77:20	map-making	meetings 23:15	43:11,19,20,22	Native 54:24
80:2	75:6	23:16 25:17	45:14,16,17,21	55:14 69:6,7
looking 5:12 7:5	mapping 75:10	48:23 52:12	45:23 46:2,10	nature 79:19
7:7 8:6 10:21	maps 6:3 7:25	75:23 76:1	46:14,19 61:9	nauseum 38:18
10:22 62:13	9:20 14:11,12	Megan 4:17	79:17	nearby 57:22
71:19 80:5	14:12 16:1,7	member 3:24	minority-prefe	nearly 30:4 31:12
Los 65:25	18:6,21,24 19:2	19:6 32:24 36:4	33:20	37:6 67:13
lost 14:20 66:3	19:18 23:2	78:13,14	minus 30:10	necessarily 34:3
lot 25:8,10 40:7	44:24 70:8	members 4:5,24	40:14 42:11	68:23
69:16 71:6 74:7	75:25	4:25 7:20 10:25	mirror 82:14	need 22:4,6,8
77:6	March 28:3	19:4,16 24:14	missed 41:11,11	24:6
Lucie 9:8 59:10	49:12 84:6	25:3 38:11	47:4	negative 42:13
72:20 73:2,3,6	Marie 8:23	76:23 77:1,4,20	mixture 56:8	neglect 61:17
luck 76:12	mark 61:24	77:24 82:22	mockery 14:13	neighborhood
	marked 63:12	mention 61:17	moment 11:25	67:19
M	Martin 9:7 72:20	mentioned 27:25	Monday 8:14	nests 45:10
M 1:24	Maryland 57:6	29:5 40:8,13	Monroe 9:1	Nevada 57:6
ma'am 81:15	massive 8:19	49:10 53:5 59:3	34:15	nevertheless 31:1
Magnole 4:17	materials 38:20	59:25 63:21	month 48:18,18	new 16:1,22
mail 49:20 66:22	mathematical	66:15	months 26:20	18:21 28:12
mailing 49:15	30:25	met 3:13 33:11	74:24	57:6,6 66:1,9
main 57:13	matter 15:11	method 38:25	morning 74:3	70:17 76:18
			9	
L	-	-	-	-

www.DigitalEvidenceGroup.com Digital Evidence Group C'rt 2023

Common Cause, et al. v. Cord Byrd

Audio Transcription

Page 10

78:5,10	obtained 13:20	order 2:3 27:5	parcel 73:2,11,13	68:23,25 69:10
nicety 30:25	obviously 63:2	37:11 45:15	part 5:20 7:1 8:2	69:11 75:19
nine 59:14	occurred 17:10	52:1	9:15 10:7 17:24	76:7 78:24,24
	17:12 60:11	1	18:11 21:14	79:6
noise 58:20,20,25	71:11 73:19	organization 18:15 21:23	22:17 36:19	
nonparty 13:16 13:22	1	22:4 77:11	45:4 50:2 62:4	peoples 55:1,6,19
	occurs 43:9,18		ł .	percent 31:6
nonresponse 60:12 66:24	October 48:25,25	organizations 18:10 78:16	74:21 75:1 77:24	40:17,20 45:18
normal 47:21	odd 35:19	1	3	64:23 65:1,18 65:20,22 66:6
north 10:5,19	office 3:24 7:4 54:20 81:22	organizing 14:8 orientation 25:15	partially 36:2 participants 45:4	66:11,14 67:1,9
33:12 55:1,20	82:4	1	45:5	67:12,16 68:17
71:7	offices 49:15	origin 54:18 55:23 56:3,5,10	ł .	69:13,15 72:10
northeast 11:14	official 16:23	69:15	participate 23:1 33:23 36:22	74:17 79:22
northwest 11:13	20:16 53:8,12	original 54:25	43:11 77:13	1
northwest 11.13	officially 66:10	55:6,16,19	1	percentage 42:6
note 35:23 54:9	officials 80:16	1 ' '	participated 77:3	performance 7:21
56:4 58:24	Oh 47:3	originally 47:20 origins 54:25	participation 23:3 64:16,18	performing
70:20	Okay 40:4 72:16	55:5,12,15,19	82:8	33:13
noted 38:4 67:23	81:16	Orlando 6:6	particular 20:1	performs 33:9
notice 75:17	old 41:19 70:16	Osceola 67:8	34:13 62:22	periorms 33.9 perimeter 39:17
noticed 23:17	OMB 63:5	outcome 46:17	81:18	perineter 39.17 period 47:10
noting 34:19	once 22:12	outlined 64:13	particularly 6:16	period 47.10 permanent 16:25
53:16 59:5	once 22.12 once-in-a-decade	outside 16:6 58:8	72:1	permanent 10.23
November 49:1,1	8:17 10:8	1		permit 50.15 person 18:14
49:2 50:1	i e	82:2,13	particulars 52:10 parties 16:6	20:19 30:10
number 29:7	one-person 30:7 one-vote 30:7	over-populated 70:25	17:14	40:14 54:16,25
30:17 35:18	ones 66:4	over/under 70:9	partisan 13:8,9	55:5,12,15,18
40:22 41:7,21	online 66:20	overall 40:17	17:13 18:4	55:25 57:24
52:20 64:24	open 6:10 9:18	64:15 68:22	parts 9:8 30:22	61:24 62:4
65:2 70:19	14:14 17:8	overlap 36:1	party 16:8 32:2	person's 30:5
numbers 35:18	22:23	overpopulated	36:12 37:21	57:21
35:19 41:9,18	operating 49:4	71:14	pass 16:7	personal 16:24
41:19 72:9	operatives 14:5		; -	57:10
numeric 42:14	17:13 18:4	overpopulation 72:1	passage 16:1 50:8	persons 56:25
numerical 46:3	opportunities	overriding 31:2	passed 57:7 59:6	57:8
numerous 33:16	25:17 45:14	overseas 49:16	path 52:4	perspectives
nursing 56:17	75:18,23	49:20	path 52.7	75:16
NW 1:24	opportunity 5:16	overview 25:6	pause 70:1	persuade 16:6
14 44 1.24	7:12 8:12 23:3	Overview 25.0	people 7:14 9:16	persuading 46:5
0	23:17,19 25:12	P	14:9 24:12	pertinent 33:6
oath 16:3 81:22	33:23 36:21	P.L 48:5	26:17 30:3	34:1
82:4	43:10 45:24	Pacific 55:14,17	41:21 52:20,23	petition 50:10,15
objection 83:1	52:11 78:9 80:4	69:8	55:16 56:6,10	51:9,24
objective 13:5	opposed 64:1	Pakistan 55:9	56:16 57:16	phenomenally
31:2	opposing 75:16	Palm 9:8	66:6,13 67:5,10	7:11
obligation 12:5	opted 48:13	paragraph 79:11	67:13,21,25	Philippine 55:10
observation 3:20	Orange 6:7	81:13	68:4,10,15,17	phonetic 4:15,16
	Jiange U./	-	00.7,10,13,17	Phonetic 7.15,10
	I	I	I	I

www.DigitalEvidenceGroup.com Digital Evidence Group C'rt 2023

Common Cause, et al. v. Cord Byrd

Audio Transcription

physical 44:23	Polk/South 10:19	potential 41:24	38:6	promise 78:25
52:25	pollical 36:23	61:11	prison 57:3	proof 14:19
picked 8:17	Polsby-Popper	potentially 43:19	prisoners 56:15	property 73:11
piece 73:11	39:6,17	46:3	57:2 63:24	proportional
Pinellas 5:18	polygon 53:24	practicable 30:4	privacy 57:10	39:9
place 20:15 67:3	poorly 39:15	31:12 37:7	58:13,15	proportionality
places 27:16	pops 28:7	practice 57:12	privilege 13:13	13:9
plan 13:6 27:22	population 7:11	pre- 27:6	probably 25:12	proposed 19:13
31:25 36:17	13:3 26:3 28:16	pre-clearance	problems 78:21	42:22
41:22 42:3,5,13	29:1,3,20,22	34:20	procedures 56:24	prospective
42:20,21,22,23	30:9,11 31:3,7	precautions 3:21	77:18	48:22
43:3,10,14,15	31:9,12,13	preexisting 28:22	proceed 19:22	protect 17:11
43:18,24 48:18	33:15,17,22	preferred 46:4,6	proceedings	protecting 57:10
49:6	37:6 38:2 40:10	prepare 20:10	75:17 84:4	protection 13:10
plans 13:25	40:12,21,22,23	prepared 19:8	process 4:23 5:22	30:13 36:13
14:17,22 17:15	41:6,21 42:1,2	prescribed 26:21	6:10 8:17 9:18	protections 31:20
25:25 28:6	42:3,8,9,11,12	present 3:4 50:14	10:9,15,22 12:4	32:18 42:24
36:15 43:1 50:6	42:13,15,16	presentation	13:12,18 14:7	protects 33:1
52:5 63:10	45:19,23 47:17	46:22 60:2	14:13,15,16	34:6
play 12:19 61:11	47:23 53:18	presentations	15:4 16:14 17:6	proud 5:19
please 2:4 3:8	54:6 56:21 58:1	19:22 24:23	17:8,10,11	provide 36:14
20:7 21:2 75:4	58:16,22 59:14	25:14 72:12	18:20 19:12	45:23 75:17
80:3	59:22 62:7	presented 60:19	21:14 22:12,17	provided 51:17
pleased 5:7 6:7	63:11,15 65:15	Preserve 75:7	22:24 25:7,9	69:18
6:18	65:17,20 66:3	preserved 15:20	28:8,14,20	provides 63:6
pledge 79:7,8,21	68:2,8,14,15	17:1	29:15 33:24	provision 35:24
80:2 81:8,9,21	69:11,13 70:14	president 3:19	34:21 36:23	37:23 53:10
82:1	70:15 71:21	5:1 11:10 78:5	43:12 47:8 50:2	provisions 31:9
pledged 81:22	72:9,21 73:18	78:10,13	57:9 74:19 76:6	35:1 36:10
plus 30:10 40:13	76:3	President's 11:20	76:9 77:4,14,21	37:19 50:5
45:18	populations	presumption	77:25	public 14:9,12
point 28:8 54:2	40:25 65:24	14:21	processed 27:5	19:17 22:25
58:9 61:17	68:21 69:3 70:9	pretty 76:20	processing 60:15	23:3,14,18,18
points 60:17 71:5	72:15	prevent 18:3	proclaimed	23:19 24:15
75:16	portion 21:8	previous 12:20	14:14	63:22 73:23
policy 4:16 16:15	46:21 60:13	23:10 64:13	proclamation	75:9,11,11,14
18:1 19:13	70:1,4	previously 27:25	50:24	75:18 77:12,13
political 13:2,16	portions 5:18	38:17	produced 16:2	80:6,7,8 82:19
13:22 14:5 16:8	8:25	primarily 15:10	produces 58:7	publicly 18:4,23
17:13 28:22	position 4:1	primary 29:19	product 18:25	19:1 23:17
30:20 32:2,9,21	81:18 82:3	44:3,4 45:7	products 58:6	publicly-availa
33:24 36:11,19	positioned 7:24	49:22	Program 45:6	48:20
37:9,21 38:3	positive 42:12	principle 30:8	prohibit 36:10	published 47:23
43:12 44:12	possible 28:5	principles 13:7	Prohibitions	Puerto 56:1
59:7 74:12	48:14 57:2,18	prior 15:24 57:3	31:25	purposeful 33:1
79:18	58:5 77:20	64:17	prohibits 32:20	34:5
politically 33:18	post-session 49:9	priority 37:14	32:25 34:5	purposes 28:12

Common Cause, et al. v. Cord Byrd

Audio Transcription

28:13 57:1	43:11,22 45:13	recognized 19:23	9:10	Reock 38:17,23
61:23 63:7	45:17 46:2,9,14	25:1 38:13 39:2	redraw 12:5	39:5,11
put 24:4,5 62:23	54:23 55:13	60:20 61:14	27:13,18 29:18	report 51:14 56:7
putting 11:21	56:8 68:22 69:3	62:20 63:1,19	redrawing 12:11	reported 56:22
82:3	79:17	64:3,11,20	29:15	61:7 68:6
	racially 67:25	72:16,23 74:1	redrawn 28:16	reporting 45:9
Q	railways 44:3	76:16 78:7	reduce 43:21	repository 20:17
qualifying 49:14	ran 78:21	recollection 73:9	reduces 43:10	represent 5:9 8:9
49:19	range 39:8 40:18	reconsider 58:11	reduction 31:21	9:7 10:18 76:21
quarters 56:13	42:14 44:10	reconvene 50:25	refer 54:8	76:22
63:23	rate 64:16,19,23	record 3:7 4:1	referred 43:1	representation
question 20:9,9	66:18 67:9,12	15:22 17:2	referring 74:22	7:15 11:12,13
21:21 22:20	ratio 39:17	64:25 84:4	refers 28:14	28:13 29:4
38:14 47:13	rationale 35:3	recorded 84:3	29:14 41:6	30:22
55:21 60:20	raw 58:19	Recording 2:1	58:20	representative
62:17 63:19	Ray 8:8	83:3	reflected 59:21	80:15
80:9,18,22 81:5	reach 23:20	records 16:2,15	refresher 25:12	representatives
questioning 16:3	read 4:1 37:13	17:1 75:9	regarding 31:9	28:25 29:9 30:2
questionnaire	38:5 81:14	recounting 78:20	regardless 56:3	31:22 33:3,24
66:22	ready 7:16	recruited 17:14	region 77:1	34:9 36:24
questions 17:2	reaggregated	rectangle 39:16	registered 17:21	43:13 47:19
19:21 24:19	58:25	red 72:3	regular 26:7,12	79:6
28:7 38:11,12	real 38:20 75:5	redistrict 28:19	27:25 28:2	represented
40:4 46:24	80:10	redistricting 4:20	49:11 51:19	11:17,18 60:24
52:14 54:19	reallocate 57:2	5:24 6:14,25	regularly 74:23	78:25
60:18,23 61:2,6	really 11:19	8:3 9:11 10:20	regulate 27:16	representing
64:10 65:8 70:4	71:23 77:10,20	12:25 13:12	reiterating 79:12	5:17
70:5 72:14	78:19 80:13,18	14:7,15,22 15:2	rejected 13:7	represents 11:21
73:21 80:3	80:18	15:24 16:13	related 15:1	41:24
quorum 3:4	reapportionme	18:11 19:25	16:21 20:2 35:1	reproach 15:6
quoting 14:3	1:13 2:3 7:10	20:3,12,17,19	42:18 45:12	republic 74:13
	11:4,6 25:25	20:21 24:24	60:1 74:18	Requestions 32:6
R	28:9,20 29:10	25:15,25 27:9	relating 37:20	requests 19:6
race 32:24 54:13	reapportionme	27:11,22 28:2,6	relatively-per	require 33:13
54:16,18 56:3,5	5:21	28:10,14 31:16	45:2	66:23
56:7,8,12 60:22	reason 29:19	32:19 35:2 42:5	release 27:1,6	required 10:9
60:24 61:7,11	reasons 26:18	42:17,21,22	released 26:14,23	22:9 51:8,14
61:18 62:4,9,15	60:6	43:10,15,18	47:17 48:11	requirement
62:22,25 68:2	reassign 64:7	44:13 48:5 50:6	53:21 54:11	9:21 32:8,12
68:12,14,21,24	receive 23:13	52:5 53:3,5,13	relied 13:1	requirements
68:25 69:11	29:4	53:19 56:25	remain 58:2	15:17,19 29:18
races 61:25 69:1	received 16:23	57:9 61:23 62:2	remaining 17:7	29:21 32:3
69:2	17:23 18:9 20:2	63:10 74:19	remains 65:25	40:10
racial 31:21	29:6 48:4 66:21	75:8 76:9 78:17	66:1 67:2 68:2	requires 35:5
32:24 33:3,9	receiving 51:24	Redistricting.g	remarks 22:22	52:22 53:4
34:7,12 36:13	recognize 21:21	22:5	remember 9:13	requiring 18:4
36:22 42:24	24:22	redistricting/re	61:22	requisite 31:1
30.221	1 24:22	1 CCHNECTHO / CC	1 01.22	

Common Cause, et al. v. Cord Byrd

Audio Transcription

Page 13

F				
research 4:18	62:13 63:9	Rouson 2:23,24	33:6 34:1,1,2,2	60:19 61:16
resembles 39:12	reviewed 18:19	5:15,17 22:19	35:2 36:7,9	63:18 64:5,10
reside 57:23	reviewing 13:5	22:21 23:24	37:4 50:3,7	64:22 72:16
residence 56:21	74:20	24:9 63:18,20	52:22 53:6	80:21 82:25
57:3	revised 18:2	64:5 72:16,17	sections 11:22	senatorial 35:7
resident 56:16	Reynolds 30:15	73:20 80:21	12:13 33:6 36:5	senators 12:2
residents 6:1	Rican 56:1	row 5:2	36:12	15:23 16:10,14
73:16	rich 76:3,14	Rule 16:18	see 3:15 5:9,10	16:19 23:20
residing 47:15	right 4:10,10	ruled 13:24	6:23 7:2 8:15	24:2 79:7
resolution 6:17	7:13 21:18	35:12	40:1 43:3 48:17	send 20:2 49:23
50:8 51:3,10,16	32:17,23 60:17	rules 77:18 79:15	69:21 70:13	sense 64:15
51:18,21	81:13	rural 10:5 11:18	71:6,22,25 72:3	sensitive 54:5
respect 82:16	right-angle 35:13	Turai 10.5 11.16	seeing 24:20	sent 16:22 20:6
respectfully 75:2	Rights 31:18,24	S	46:25 52:15	September 1:15
respond 80:11	32:18,20 33:5	safeguard 17:9	65:9 68:10 70:5	26:16 48:3,16
responded 62:8	34:21	Samoa 55:16	73:22 74:7	49:24
62:15 65:1	River 59:9 73:1,4	sampling 53:2	82:21,25	sergeant's 3:24
66:23	73:4,6	Sanders 30:1	Seek 75:15	sergeant \$ 3.24
respondent 47:14	rivers 44:2	saw 7:21 65:23	seen 24:4 65:13	seriously 10:12
55:23	road 24:11 44:11	Sawyer 84:2,24	select 11:3,5	76:6
respondents	roads 44:3,4,8,9	saying 3:12 61:13	17:19 19:9	serve 6:8,13 13:4
61:19	44:22 54:1	76:8 79:20	61:25 69:20	20:16
response 20:10	rock 7:16	82:16	selected 53:22	served 5:23
20:12,20 47:12	Rodrigues 2:2,5	scheduled 47:20	58:12	services 76:4
54:18 66:21	2:6 3:6,19 8:8,9	Scoon 78:4,8,9	self- 54:19 66:20	serving 8:7 10:20
80:17	10:25 20:8,25	81:6,12,16,19	self-response	session 3:15 26:7
responses 47:9	21:3,17,20 22:3	82:6,9,12	66:18	26:12 28:1,2
responsibility	23:4 24:3,16	scope 14:24	senate 1:13 2:2	49:9,11,12 51:2
8:19 10:10 12:3	38:10 39:2 40:3	score 39:5,5,6,6	3:13,17 6:22	51:7,13,19 59:6
responsive 46:18	46:23 47:3	39:15,16,20	8:10 13:24	set 37:13 77:15
result 23:12	52:13 60:18	scored 39:8	16:18,23 19:3	setting 51:9
36:20 56:9	61:14 62:19	scores 38:17,18	23:7,10 25:24	shading 72:3
resulting 65:19	63:1,18 64:3,9	38:23 39:7	29:9,16 35:4,19	shadow 14:16
results 32:22	64:20 65:7 70:3	scripts 14:8	40:19 41:3,15	17:10
59:1	72:13,23 73:21	17:14	43:6 59:8 67:11	shape 53:20
retention 15:22	76:13 78:3 81:4	seat 26:18 29:2,6	67:13 71:5	share 9:12 35:20
16:15 17:3	81:7,15,17,20	seats 28:21,24	senate-wide 18:1	35:22 81:18
retirees 76:23	82:7,10,18	30:17,19 47:18	senator 2:9,11,13	shed 72:21
retrogression	Rodriguez 8:21	second 26:8	2:15,17,19,21	Shelby 34:18,20
33:2 34:6 43:9	8:23	27:23	2:23,25 3:2,7	shift 65:14 73:1
43:14	Rodriques 8:18	secondary 44:3,4	6:6 8:24 9:6,12	shifts 26:3 67:24
revealed 26:3,16	Rodriquez 2:21	secretary 52:1	10:4,8 11:2,4	short 45:25
28:17	2:22	secretive 18:3	17:4 18:25	show 3:7 24:11
review 14:25	Rojas 4:11	section 11:19	19:23 20:18	70:25 71:25
18:22 19:5,6	role 12:18 13:11	16:16,17 27:20	21:7,15,20	83:1
25:13 39:25	roll 2:4 7:16	29:13,24 31:10	22:19 38:13	showing 72:14
50:5 58:10	room 74:6 78:6	31:15 32:14,15	39:4 41:14	shown 44:24
00.0 00.10	100111 / 1.0 / 0.0	·	57.1 11.17	SILVYIII I 1.2-T
		1		1

www.DigitalEvidenceGroup.com Digital Evidence Group C'rt 2023

Common Cause, et al. v. Cord Byrd

Audio Transcription

Page 14

50.4	40.2.49.14	26:14:27:2.5.12	54.20.56.21.22	10.0
shows 52:4	soon 40:2 48:14	36:14 37:3,5,12	54:20 56:21,23	submitters 18:8
side 24:19	sorry 20:7 41:8	54:22	57:1,4 65:21,23	18:17
sides 7:20	47:3 62:18	standing 63:16	66:2,5 68:3	submitting 14:11
sign 79:7	sort 49:16	star 39:14	statical 45:2	subsection 31:11
signed 18:6 59:10	source 53:17	Stargel 2:25 3:1	stating 17:20	36:16 37:2,4,5
59:15	sources 58:8	10:17,18 82:25	Statistical 45:5	37:11,15,20
significance	South 55:1 56:1,2	start 3:17,20 4:3	status 32:24	Subsections
45:15 71:24	71:8 72:4	4:8 5:1,6,7 25:5	statute 53:9	37:12
significant 15:25	southeast 11:14	73:24	statutes 16:18	subsequent 25:16
significantly	55:7	started 28:3	31:19 32:14	52:12
30:17 72:21	southern-most	starting 41:11	statutory 53:10	subsequently
signing 80:2	9:2	80:1	steps 17:9 18:19	60:15
silence 3:9	southwest 8:11	starts 47:8	Stewart 3:2,3 6:5	substantial 31:2
similar 43:17	11:15	state 3:16 5:25	6:6 21:20,22	Substitute 59:12
67:11	space 76:18	7:9,14 8:10,24	story 75:1	sufficient 45:22
similarly 67:20	Spanish 56:2,11	9:2 10:3 11:12	Street 1:24	sufficiently 33:16
Sims 30:15	speak 39:19	12:25 13:23	streets 44:22	33:19 46:15
single 33:17	65:12	18:8 26:2,9,10	strictly 15:18	suggestion 18:16
68:24,25 76:25	speakers 17:14	27:15,18,22	strive 6:10	suggestions 18:5
single- 36:3	17:22	28:18,25 29:1,1	strongly 75:1	18:12,24
sir 8:6 46:22	speaking 3:25	29:2,4,15,15	students 56:16	Suite 1:24
82:17	39:11	30:11,18,19,23	63:25	summarily 13:6
sitting 4:9 13:14	speaks 38:21	32:20 35:5,25	subcommittee	summer 47:13
16:1	special 4:11	36:3 40:21	9:25 11:3,6	supervisors
situations 56:17	51:19	42:25 44:8 45:8	subcommittees	49:19,23
six- 73:2	specific 66:9 72:8	49:15 50:6,10	17:19 19:9	support 46:6
six-lane 44:10	80:24	50:17,21 52:1,5	Subcontinent	supposed 63:10
skip 35:18	specifically 68:8	53:7,9 54:4	55:7	Supreme 12:16
slept 56:18	speed 49:4	58:16,21 66:10	subdivision	12:22 13:23
slide 41:17 42:17	spoke 80:15	66:17 67:11	30:21 32:21	15:9 30:1,14
44:18 49:8 52:3	sponsor 22:7,16	69:23 70:14	subdivisions	34:18 37:18
60:2 64:13	square 39:16	71:5,10 74:21	28:22 45:3,8	39:24 50:10,13
71:17 72:18	59:14	76:24 78:21	59:8	50:17,22 51:5,9
slightly 70:25	St 8:4 9:7 59:9	81:23	subject 16:3	51:22
small 45:2	71:12 72:19,19	state-wide 47:17	20:12 25:13	sure 5:25 6:12
smaller 58:22	73:1,3,6	stated 30:2,16,24	subjective 13:7	20:25 21:6 24:7
71:20	staff 4:4,8,9,19	39:24 78:10	submission 19:7	25:8 61:3 69:9
smallest 42:15	6:2 7:3 9:23	statement 80:9	23:2	80:24 81:19
44:20	10:14 13:22	states 9:3 26:6,11	submissions 18:3	surpass 66:9
smiling 8:16	16:5,19 18:22	27:14 28:23,24	18:18 23:14	surprisingly
smoother 39:19	19:6 20:10	29:8,21,24 30:3	submit 21:24	67:10 69:9
sociocultural	21:12 24:8,23	30:14 31:1,10	22:2,4,9	surveys 54:7
56:6	standard 29:22	31:14 34:17	submitted 18:5	swapped 57:21
software 23:12	30:11 34:23	36:16 37:2 44:5	18:23 19:1	swapping 57:12
27:9 40:2 62:3	37:14 54:8	47:19,24 48:8	23:22	57:15,20
Solicit 75:13	standards 12:11	50:7 52:21,24	submitter 18:7	switched 36:3
somewhat 34:2	12:17 15:1	53:4,6,8,23	18:14	system 74:15

www.DigitalEvidenceGroup.com Digital Evidence Group C'rt 2023

Common Cause, et al. v. Cord Byrd

Audio Transcription

		I	·····	
systems 60:9	territory 35:11	66:10	TRANSCRIPT	understand
	35:14 37:1	Thornburg 33:11	1:12	61:12 75:15
T	test 39:13,24	thought 24:14	transferred 73:6	82:12
tab 24:21 40:5	testify 3:22 24:13	60:23 61:5	Translation 76:3	understanding
46:24,25 73:22	testifying 17:18	thoughtful 10:13	transparency	12:18 73:8
73:23	testimony 13:16	three 33:18 39:7	77:15	understood 44:2
tables 27:3 69:20	17:25 23:1	39:22 40:1	transparent	uneven 28:16
Tabs 24:21	tests 39:18	tied 47:11	14:14 17:8	unformatted
tabular 47:23	texts 16:20	tier 37:18,24,25	79:14	27:3
69:19	thank 3:6,19 5:4	38:7,16	transpired 78:18	unintentionally
tabulate 61:21	5:15 6:4,20,21	tiers 37:17	travel 75:21	16:12
take 10:10,11	7:16 8:8,13,20	TIGER 59:3	traveled 5:24	uninterrupted
11:19,25 16:10	8:22 9:4,5 10:1	TIGER/Line	travels 17:24	35:11
38:8 58:5	10:2,16,25	53:20	tremendous 10:6	union 76:23
taken 3:22 53:7	19:24 20:8,24	time 3:13,25 9:11	11:11,24	United 9:3 26:11
60:2	21:4,18 22:21	9:14 10:22 12:8	trend 65:15	27:14 28:24
talk 11:25 38:24	23:24 25:2	12:9 20:5 24:10	68:10 70:24	29:8,21,24
54:13 56:13	38:15 39:1,3	24:18 28:5	trends 65:13	30:14 31:14
talked 15:21	40:6 41:13 47:6	41:10 47:11	71:21	34:17 44:5
21:10 40:9	52:17 60:21	49:5 56:19 61:4	trial 14:2,3	47:19 52:21,24
talking 25:20	61:15 63:4,20	66:19 75:5	tribal 55:3	53:8,23 54:20
66:18	64:4,12,21	76:19 78:22	tropical 60:8	65:20,23 66:2,4
Tallahassee	65:11 70:6	80:10	true 12:17 84:4	68:3
75:21	72:17,24 73:20	timeline 24:25	trust 79:5	units 58:22 66:12
Tampa 71:9	74:2,19 76:12	47:4,5 50:2	try 79:5	unrest 60:10
target 40:23	76:13,17 77:23	52:14	trying 5:5 40:25	updating 54:10
task 12:1,9	78:2,3,6,8 81:3	times 27:16	two 8:3 29:8	uphold 81:23
technical 58:4	82:12,17,18	today 25:6,21	33:17 37:17,24	upset 78:23
technically 35:25	thanks 6:20	26:19 43:8 70:7	38:16 59:6	urban 11:17
technique 57:14	themes 65:14	77:23	68:13 74:18	usable 59:1 75:11
techniques 58:11	theoretically	today's 3:8 25:14	types 69:21	use 13:2,7 25:9
tell 77:4	58:5 63:15	told 49:5	typically 40:19	25:21 30:20
Templin 76:14	thing 7:14 70:7	top 65:3	48:10	32:12 38:22
76:15,17	80:20	total 29:7 40:21		44:1,21 53:1,4
ten 7:3 26:5	things 39:10 63:9	42:11,15,16	<u>U</u>	53:19 54:11
29:18 52:19	67:22 70:20	58:1,15 64:24	U.S 29:8,25 32:23	56:21 58:13
76:24 77:3	79:3,4,13,18	66:13 68:5	40:10 44:7,24	59:4 62:3
tenths 73:3	80:13	totals 47:18	45:4 52:18,22	useful 27:5
term 24:12 28:14	think 7:20,23	touched 53:14	65:17	user-friendly
29:10	10:12 11:10	tough 6:15	Ultimately 13:19	27:7
terminology	38:17 52:10	town 44:15	unconstitutional	users 72:7
24:25 25:9 38:9	60:25 63:21	tract 45:1 58:17	14:18 15:8	usually 28:7
40:7	77:6 80:21	Tracts 45:1	underlying 65:14	33:20
terms 7:9 40:15	81:12 82:13,15	traditionally	underpopulated	utilization 38:3
40:24 42:18	third 9:11,14	55:25	71:7	utilize 32:9 37:9
45:11	67:20	transcribed 84:3	underpopulation	T 7
territories 35:10	third-largest	transcript 84:4	71:23	V
.				

Common Cause, et al. v. Cord Byrd

Audio Transcription

v 1:4 30:1,15	 	22:5,10,11	41:10	66:14 67:11
33:12 34:19	Wachee 59:13,23	23:13,23 24:6	written 18:5	71:16
vacant 73:10,15	waive 3:25	48:19 52:8	wrote 14:4 17:14	150,000 67:19
valid 50:20	walk 52:9	69:17 72:6 79:9	www.floridare	15th 49:1 84:6
validity 34:23	walked 52:6	week 26:25 27:2	19:4 20:14	16 27:20 29:13
50:11 51:16	want 21:6 61:20	48:3,8,23		35:2 50:3,7
value 16:25	63:22,22 75:25	Weeki 59:13,23	X	16th 26:16 48:3
17:23 18:9	76:7 77:24 78:1	weeks 48:22 49:7	X 32:15 53:6	1730 1:24
variance 30:9	80:25	74:24		179,485 41:5
58:19	wanted 21:12	weighty 10:10	<u> </u>	1790 52:20
various 9:25	25:5,5	Welcome 3:16	Yeah 21:3	17th 49:14
26:18 31:3	Washington 1:24	Wendy 84:2,24	year 7:2 26:8	18 41:23
72:15	57:7	went 37:16 67:1	27:23 54:12	18th 48:25
vendor 23:11	wasn't 68:23	73:3 79:2	66:19	19 3:21 5:17
venue 24:13	waste 78:22	Wesberry 30:1	years 7:4,22 26:5	1964 30:1,15
verbal 75:22	waste 78:22 watch 77:13	West 8:25 60:10	28:2 29:19	1980 54:15
version 54:11	watching 76:11	White 55:18	41:23 52:19	1986 33:12
versus 70:14	77:21	62:23 63:14	64:17 74:17	1997 54:22
vice 2:7 9:25	water 35:15	68:1,4,6,8,11	77:3	19th 49:2
video 2:1 75:7	44:22	wide-spread	Yin 4:15,15	1st 26:21 47:8,11
83:3	wave 4:12,15	17:17	York 57:6 66:1,9	47:15 48:2,9
view 75:16	way 5:2 12:24	wildfires 60:9		49:1 64:1
viewers 69:18	15:15 25:19	win 79:5	Z	
views 50:14	56:19 61:21	wisdom 4:22	zero 39:8	2
villages 44:16	63:3 75:20	wish 22:16	0	2 24:20,21,21
66:5,15	ways 75:19	wishes 19:17	U	29:24 31:15
violate 15:16	we'll 24:20,21	wishing 3:22	1	33:6 34:3 35:21
violating 82:4	25:9,17,20,21	Women 78:5,11	1 7:18 8:2 35:20	35:21 40:20
Virginia 57:7	26:19 44:20	wondered 64:14	37:18 40:20	52:22
virtual 24:14	49:10 59:22	wonderful 9:16	45:19 59:17	2-2-1 41:15
75:22	73:23,24 83:1	9:23 74:5	1-7-9-4-8-5 41:16	2,736,877 66:13
visible 69:16 72:5	we're 4:21 17:5	word 77:12	1.3 76:22	2.7 26:17
75:5	23:11 40:23,24	words 4:6 38:19	1.48 16:18	20 1:15 12:13
visit 66:24	49:3 62:13,25	74:22,25 80:8	10 31:6 40:17	31:10 36:5,8
visual 39:25	68:9 77:15,17	82:14	11 10:5	57:16
VOICE 47:2	77:23,24,25	work 5:2 8:5	11.031 32:14	2000 57:11
vote 30:5 32:23	79:25 80:1,4,5	10:24 18:25	11.031 32.14 11.0431 16:17	20036 1:24
voted 79:22	80:25	24:7 74:8 75:6	11th 26:13 28:1	2010 5:24 9:13
voters 6:1 36:7	we've 8:4 11:12	75:15 76:19	48:25 49:11,12	10:21 36:7 65:2
46:5 73:25 74:5	11:17,18 15:21	81:3	120 35:8	65:18,21,24
74:18 78:5,11	23:8 40:9 65:13	working 5:12 6:2	120,000 67:10	66:13 67:21
81:25	67:24	9:24 11:7 46:10	120,000 07.10 1215 59:12	68:16 69:15
votes 33:19 40:11	weakens 43:20	48:14 77:19	12th 26:15 47:22	70:14 72:10
voting 31:18,24	Webber 73:24	worth 30:6 34:19	130,000 66:6	78:17
32:17,18,20	74:2,4	53:16 59:4	13th 49:14	2012 43:5
33:5 34:21 41:6	website 19:2	write 61:20	14th 30:12	2013 34:18
41:20 45:19,22	20:14,15,16	writing 14:8 19:1	15 50:7 51:6	2016 43:4,4,6
,	20.17,13,10		15.50.7.51.0	
L	-	-	-	-

Common Cause, et al. v. Cord Byrd

Audio Transcription

Page 17

			 Page .
2018 58:12	4	85 65:21	
202 1:25	4 24:22 41:4	86 65:19,19	
2020 3:14 26:4	46:25 73:22	8th 50:1	
29:5 41:1 47:8			
47:15,21 54:11	4.3 69:15	9	
56:14 58:13	4:22-cv-109 1:4	9 65:18 67:4,20	
59:5,11,16,17	40 35:6	68:15	
	412 44:16	93,000 66:6	
64:1,17,19 65:2	435 28:24	94-171 48:5	
65:18,23 66:12	44 67:16	949,611 67:4	
66:14 67:21	45 67:9	99.9 64:23,25	
69:12 72:10		65:6 66:11	
2021 1:15 26:21	5	. }	
47:22 48:2 65:5	5 10:4 34:2,2	9th 49:20 59:11	
2022 26:13 27:24	73:23	59:16	
49:11,13,21	5-3-8-4- 41:15		
50:1	5-5 41:16		
2023 84:6	50 45:18 47:24		
204 68:3	51 67:12,16		
21 12:13 31:10	52 65:22		
36:6,9 53:3	538,455 41:4		
22 10:18	5th 49:1		
22nd 49:1			
23 69:13	6		
232-0646 1:25	60 51:24		
235.4 68:5	60th 49:12		
23rd 49:22	61 69:12		
24 16:16 69:4	616 59:8		
241,000 67:12	62.1 69:12		
24th 49:24	63 56:9 67:1		
25 9:7	74:17 79:22		
	63.8 67:1		
259,000 67:21	67 77:2		
26th 47:16	696,000 70:17		
27 8:9 71:2,15	090,000 /0:1/		
276 68:17	7		
28 29:7 71:2,3	7 14:4	-	
29th 49:2	7-6-9- 41:14		
3	7-0-9-41:14 73,000-person		
	7 3,000-person 70:18		
3 24:22 35:22	}		
30 35:5,6 50:15	769,000 70:17		
312 66:2	769,221 41:2		
31st 47:21	8	-	
33.8 68:17			
35 68:5	8 32:15 53:6		
384 66:2	80 35:7 65:19		
39 8:24 66:6	80,000 67:17		
3rd 49:3	812 1:24		

www.DigitalEvidenceGroup.com Digital Evidence Group C'rt 2023

EXHIBIT 14



THE FLORIDA SENATE SENATOR WILTON SIMPSON President

MEMORANDUM

TO: All Senators FROM: Wilton Simpson

SUBJECT: Special Session 2022C

DATE: March 29, 2022

As many are aware, the Governor has vetoed CS/SB 102, passed during the regular session. For your early planning purposes, Senators should prepare to return to Tallahassee from April 19-22, 2022, for a special session for the purpose of establishing congressional districts for the state. Additional information will be forthcoming. Speaker Sprowls and I plan to issue a joint statement on this matter, which I have copied below for your reference.

Joint Statement: Florida Senate President Wilton Simpson, House Speaker Chris Sprowls on 2022 Redistricting

TALLAHASSEE, Fla. (March 29, 2022) -- Florida House Speaker Chris Sprowls (R-Palm Harbor) and Senate President Wilton Simpson (R-Trilby) issued the following joint statement regarding redistricting:

"Notwithstanding the delayed census, during the 2022 Regular Session, Florida's Legislature passed new House and Senate maps with strong bipartisan support. For the first time in nearly a century, the Legislature's maps were not challenged by a single party, and earlier this month were declared valid by the Florida Supreme Court.

"Unlike state legislative maps, the congressional map requires approval by the Governor, and Governor DeSantis has vetoed the legislation we passed earlier this month. Our goal is for Florida to have a new congressional map passed by the Legislature, signed by the Governor, and upheld by the court if challenged. Therefore, it is incumbent upon us to exhaust every effort in pursuit of a legislative solution. We look forward to working with our colleagues and Governor DeSantis during the upcoming special session on a congressional map that will earn the support of the Legislature and the Governor and fulfill our constitutional obligation for the 2022 redistricting process."

EXHIBIT 15

2/18/2022

Common Cause, et al. v. Cord Byrd Audio Transcription

	Pag
Common Cause, et al.)
)
V.) 4:22-cv-109
)
Cord Byrd)
)
TRANSCRIPTION OF	F VIDEO RECORDING
HOUSE CONGRESSIONAL REDI	ISTRICTING SUBCOMMITTEE
FEBRUARY	Y 18, 2022
DIGITAL EV	VIDENCE GROUP
	VIDENCE GROUP , NW, Suite 812
1730 M Street,	
1730 M Street, Washingtor	, NW, Suite 812

www.DigitalEvidenceGroup.comDigital Evidence Group C'rt 2023

2/18/2022

Common Cause, et al. v. Cord Byrd

Audio Transcription

	Page 2
1	February 18, 2022
2	CHAIRMAN SIROIS: Good morning, Members.
3	The Congressional Redistricting Subcommittee will
4	come to order.
5	DJ, please call the roll.
6	THE SECRETARY: Chair Sirois?
7	CHAIRMAN SIROIS: Here.
8	THE SECRETARY: Vice-Chair Tuck?
9	VICE-CHAIR TUCK: Here.
10	THE SECRETARY: Ranking Member Skidmore?
11	Ranking Member Skidmore?
12	Representative Benjamin has been excused.
13	Brown?
14	REPRESENTATIVE BROWN: Here.
15	THE SECRETARY: Fabricio?
16	REPRESENTATIVE FABRICIO: Here.
17	THE SECRETARY: Fetterhoff?
18	REPRESENTATIVE FETTERHOFF: Here.
19	THE SECRETARY: Giallombardo?
20	REPRESENTATIVE GIALLOMBARDO: Here.
21	THE SECRETARY: Harding?
22	REPRESENTATIVE HARDING: Here.
23	THE SECRETARY: Hunschofky? Hunschofky?
24	Joseph?
25	REPRESENTATIVE JOSEPH: Here.

2/18/2022

Common Cause, et al. v. Cord Byrd

Audio Transcription

	Page 3
1	THE SECRETARY: Maggard?
2	REPRESENTATIVE MAGGARD: Here.
3	THE SECRETARY: Massullo has been excused.
4	McClure?
5	REPRESENTATIVE MCCLURE: Here.
6	THE SECRETARY: Morales?
7	REPRESENTATIVE MORALES: Present.
8	THE SECRETARY: Perez?
9	REPRESENTATIVE PEREZ: Here.
10	THE SECRETARY: Plakon?
11	REPRESENTATIVE PLAKON: Here.
12	THE SECRETARY: Silvers? Silvers? Toledo?
13	REPRESENTATIVE TOLEDO: Here.
14	THE SECRETARY: Trabulsy?
15	REPRESENTATIVE TRABULSY: Here.
16	THE SECRETARY: Williamson?
17	REPRESENTATIVE WILLIAMSON: Here.
18	THE SECRETARY: Ex-officio Clemons?
19	EX-OFFICIO CLEMENS: Here.
20	THE SECRETARY: Ex-officio Davis?
21	UNIDENTIFIED FEMALE: On the way.
22	THE SECRETARY: Members present, Mr. Chair.
23	CHAIRMAN SIROIS: Thank you, DJ.
24	Members, a few reminders before we begin.
25 Plea	ase silence all electronic devices, and if you're

- 1 here today to give public testimony, please take
- 2 time now to fill out a speaker appearance form, and
- 3 turn it into the sergeant staff. Also, Members, if
- 4 you wish to speak, please make sure that you turn
- 5 your microphone on.
- On a personal note, I would ask the members
- 7 to bear with me. My voice has been faltering all
- 8 week, one of the occupational hazards of being a
- 9 legislator.
- 10 Representative Fetterhoff, I would like to
- 11 recognise you for an introduction.
- 12 REPRESENTATIVE FETTERHOFF: Thank you,
- 13 Chair. Good morning. I just wanted to introduce
- 14 our doctor of the today. Doctor Steven Golden has
- 15 travelled up from Charlotte County to visit with us
- 16 today, so if we have need of him today during
- 17 Committee, he is here to help. Thank you so much
- 18 for being here today, sir.
- 19 CHAIRMAN SIROIS: Thank you, Doctor. We're
- 20 glad to have you with us.
- 21 Thank you, Representative Fetterhoff.
- Members, welcome back to our Congressional
- 23 Subcommittee. I'm glad to see all of us together
- 24 again. For those following along at home, a quick
- 25 recap of the last few weeks. After we began

Page 5 session, the Governor requested an advisory opinion 1 2 from the Florida Supreme Court centered around 3 Congressional District 5 in North Florida. 4 House paused the congressional redistricting process 5 once this request was issued. Throughout this 6 process we've stated that we will follow the law. 7 And we knew if the Florida Supreme Court issued new 8 quidance, we would have to take that into account. 9 Last week the Supreme Court issued their 10 ruling, that they would decline to issue an advisory 11 opinion. And with that notice being issued and no 12 additional guidance being provided, we have now 13 resumed our process. The pause in our process was 14 the right thing to do to ensure that we continue to 15 follow all appropriate guardrails. And again, I'm 16 glad to be back here with all of you today. 17 Today we will present and consider the PCB 18 for our state's proposed congressional districts. 19 want to refocus this Committee on the task at hand. 20 There's been noise outside of our process dealing 21 with the congressional map. I would encourage all 22 members to put that noise aside. Those external 23 influences need to stay external, and our personal 24 preferences cannot override our constitutional 25 responsibility to follow the law.

Page 6 This Committee has undertaken several 1 2 months of education in order to understand the 3 redistricting process and uphold the high bar that 4 was set for this chamber last decade. The Proposed 5 Committee Bill, CRS22-01, establishes congressional 6 districts that will be used in election cycles beginning in 2022. This PCB has been drafted by 7 8 Committee staff with the advice of legal counsel 9 based on data from the 2020 census and to be in 10 alignment with the Florida constitution, state and 11 federal law, and court president. This map can also 12 be found on floridaredistricting.gov under the planned name H000C8011. 13 14 You may have noticed the lengthy bill test -- the bill text for the congressional map was not 15 16 included in the meeting materials for today's 17 meeting. The bill text reflects the technical 18 census block, block group, and track numbers that 19 comprise each district. These are the exact same 20 districts that are depicted in the printed map 21 before you. However, to save all of our printers, 22 and 150 pages of paper, we have printed a copy of 23 the full bill text for the community's viewing, and 24 that can be found right here in front of DJ. 25 Now, it is my pleasure to hand the gavel

Page 7 1 over to Vice-Chair Tuck. 2 VICE-CHAIR TUCK: Thank you, Mr. Chair. 3 Members, up for consideration today is PCB 4 CRS22-01, establishing the congressional districts 5 of the state. As a reminder we are holding 6 questions until the end of the PCB presentation to 7 ensure we have time to get through an explanation of 8 the entire state and no one region is rushed. 9 Chair Sirois, you're recognised to present 10 the PCB. 11 CHAIRMAN SIROIS: Thank you, Vice-Chair 12 Tuck. 13 The Florida Legislature is directed to 14 redistrict every ten years, following the decennial census, to account for growing and shifting 15 16 population across Florida. A decade ago, the 17 Florida Houses process and methodology for drawing 18 maps was lauded by the Florida Supreme Court, and 19 I'd like to read a quote from the 2012 ruling. 20 "A review of the House plan, and the record 21 reveals that the House engage in a consistent and 22 reasoned approach, balancing the two tier standards 23 by endeavouring to make districts compact and as 24 nearly equal in population as possible in utilising 25 political and geographical boundaries where feasible

Page 8 by endeavouring to keep counties and cities together 1 2 where possible. In addition, the House approached 3 the minority voting protection provisions by properly undertaking a functional analysis of voting 4 5 strength in minority districts." 6 As I mentioned earlier, this Committee has 7 undertaken several months of education in order to 8 understand the redistricting process and uphold the 9 high bar that was set for this chamber last decade. 10 Last week we released Proposed Committee Bill CRS22-11 01, which proposes congressional districts that will 12 be used in election cycles starting in 2022. As I 13 mentioned earlier this map, H000C8011, has been 14 drafted exclusively by Committee staff with the 15 advice of legal counsel based on data from the 2020 16 census, and to be in alignment with the Florida 17 constitution, state, and federal law, as well as 18 court president. 19 Members, I want to make sure that each of 20 you has a packet in front of you. This contains a 21 printout of the proposed map itself, the state-wide snapshot of statistics, the functional analysis data 22 23 used for protected minority districts, a list of 24 county shares of population, a list of city splits, 25 and finally the boundary analysis report.

Page 88 1 can you provide any stats on all of these 30 2 measures of compactness? 3 MR. POPPER: No. But I -- no, Madam 4 Chair. I can tell you that the social scientists 5 tended to focus on Polsby-Popper, Reock, sometimes, 6 total perimeter, and sometimes Convex Hull. For the 7 reasons I've given, I don't believe Convex Hull is a 8 very good measure. I do think that there are things 9 captured by Reock that are not captured by Polsby-10 I do believe there are things captured by 11 Polsby-Popper that are not captured by Reock. I 12 believe, as a professional in this field, that one 13 should focus on those two measures. But there are 14 many measures, and one can see -- if the chair has 15 any particular one in mind, one can see how they do 16 and don't work. I mean, there's a measure that you 17 look at north south divided by east west. Well, 18 that doesn't see a lot of convolutions that can 19 occur in the middle. 20 The Reock score doesn't necessarily see 21 serrations on a smaller level, while Polsby-Popper 22 does. But the Reock score is particularly good at picking up a district that stretches. And as I 23 24 pointed out, it is unusual for those two scores to 25 agree to this extent. Usually, the Reock score is

```
Page 89
 1
     more forgiving.
 2
               VICE-CHAIR TUCK: Now, are you aware of
 3
     which methodology was endorsed by the Supreme Court
 4
     in the last redistricting cycle?
 5
               MR. POPPER: We're speaking about the
 6
     Florida Supreme Court?
 7
               VICE-CHAIR TUCK: Correct.
 8
               MR. POPPER: I was, Madam Chair. I forget.
 9
               VICE-CHAIR TUCK: That's fine. Thank you.
10
     Keep on going, if that's okay.
11
               MR. POPPER: Please.
12
               VICE-CHAIR TUCK: Representative
13
     Giallombardo, you're recognized in questions? Good?
14
     okay.
15
               Representative Harding, any questions?
16
               REPRESENTATIVE HARDING: Thank you, Madam
17
     Chair.
18
               And thank you for being here, and I
     appreciate your experience and expertise you bring.
19
20
     And I would also preface this question by saying I
21
     come from a rural part of Florida, where we are the
22
     large and long districts or something that we are
23
     used to. And it's definitely a different
24
     perspective on this.
25
                 If you view current Congressional
```

Page 90 District 5 as racially gerrymandered, are you aware 1 2 of any court decision holding a state constitutional 3 provision that protects minority voting rights that 4 is insufficient to justify the use of race to draw a 5 district? 6 MR. POPPER: Well, no. But I am aware of Miller versus Johnson talking about section two and 7 8 section five, DS versus Silver talking about section two and section five, Cooper versus Harris talking 9 10 about section two. And these are federal statutes 11 that didn't do the job under the supremacy clause. I would imagine that the Tier 1, Tier 2 requirements 12 13 of federal law would be in an even weaker position, 14 but no. 15 VICE-CHAIR TUCK: Representative 16 Hunschofsky, any questions? 17 REPRESENTATIVE HUNSCHOFSKY: Thank you, 18 Madam Chair. I'm not an attorney, so please forgive 19 me in my elementary way of asking this question. 20 You talk about compactness and how important it is 21 from a federal law standpoint. When looking at 22 federal law, in your opinion, is compactness more 23 important than having an equal opportunity 24 representation in our districts? 25 MR. POPPER: I suppose my answer would be

- 1 that I don't think that they're pitted against each
- 2 other in the same way that they are under Florida
- 3 law. Compactness arises in the legal framework --
- 4 I'm talking about at the tail end of an analysis of
- 5 a race-based district violates the equal protection
- 6 clause unless it satisfies strict scrutiny. It
- 7 satisfies strict scrutiny if there's a compelling
- 8 justification that is narrowly tailored to achieve
- 9 its object.
- 10 And there in the narrow tailoring is where
- 11 the Supreme Court has said this doesn't work. So
- 12 they're not aligned in the same sentence or in the
- 13 same provision as they are in Article III, Section
- 14 20 of the Florida constitution. So I can't really -
- 15 as important is a difficult question.
- VICE-CHAIR TUCK: Follow up?
- 17 REPRESENTATIVE HUNSCHOFSKY: Thank you,
- 18 Madam Chair. So, again, I'm not an attorney, and
- 19 your focus on compactness is just kind of as a
- 20 layperson, made me incredibly curious that that
- 21 seems to be -- and I understand, you know, with your
- 22 last name and everything -- why it is your focus.
- 23 But in the reality, we're here, big picture, trying
- 24 to weigh what is best for the residents of the state
- 25 of Florida and Florida's representation.

Page 92 1 You mentioned the term "compelling 2 justification." Do you believe there is a 3 compelling justification to have less access for 4 racial or language minorities to less access and 5 less ability to elect their representatives of 6 choice? You believe there's a compelling 7 justification to have less of that in favor of more 8 compactness? 9 Thank you for the question. MR. POPPER: I 10 think I can address it both as a lawyer and as a 11 non-lawyer. As a lawyer, under Section 2 of the 12 Voting Rights Act, even under Section 5, it is 13 possible to show the strong basis and evidence that 14 permits a compelling justification that, for 15 example, a district drawn to enhance and equalize 16 the opportunity of minority populations to elect 17 their candidates of choice. This is all very much 18 as a lawyer. That can justify a race-based 19 district. It has been held to be that that can 20 happen. I'm saying that it's unlikely to happen 21 with a district that looks like this. 22 As a layperson, I think that's an entirely 23 ambiguous question, just in the sense of 42 percent 24 black voting age population in District 3, or 44 25 percent, as I believe the state's figures. Is that

```
Page 93
 1
     going to lead to more representation of the kind
 2
     that you're talking about than 10 percent in 4
 3
     districts? It's not clear, particularly when the 44
 4
     percent comes from other districts which now have
 5
     less black population. That's not -- speaking as a
 6
     non-lawyer, it's not clear -- as a politician, I
 7
     quess -- it's not clear what that does. So I don't
 8
     know that -- I wouldn't say that that's a compelling
 9
     explanation unless it's explained further.
10
               VICE-CHAIR TUCK: Follow up?
11
               REPRESENTATIVE HUNSCHOFSKY: I'm not an
12
     attorney, but I too am just a regular person.
                                                    And
13
     I'm asking this question because this is the
14
     question that we're faced with when we are making
15
     these decisions. This is a balancing act, as I
16
     think we've heard from everybody. So I ask again,
17
     if the two do come into conflict, that what we see
18
     is the Tier 1, the opportunity of racial or language
19
     minorities to participate in the political process
20
     or to diminish their -- we're not allowed to deny
21
     their -- or bridge the equal opportunity for racial
22
     or language minorities to participate in the
23
     political process or to diminish their ability to
24
     elect a representative of choice, or districts shall
25
     be compact. If the two come in conflict, which wins
```

```
Page 94
1
     out in law, in your opinion?
 2
               MR. POPPER: In law? That's a matter of
 3
     Florida law. I can't tell you. I don't know, and I
 4
     think there's some speculation about what the
 5
     Florida Supreme Court would do with that question.
 6
     In federal law, the district is in trouble.
 7
     federal law, it's not going to come down to that
 8
     way. And I shouldn't presume to be in your
 9
     difficult position making these difficult choices,
10
     and I don't mean to do that and second guess you on
11
     that.
12
               When I talk as a politician, I think I'm
13
     talking out of turn. I should talk only as a
     lawyer. And talking as a lawyer, this district is
14
15
     going to have problems in federal court. If I had a
16
     client, I would counsel them that way. And it's
17
     going to have problems as a question of narrow
18
     tailoring. And they, the federal court, are not
19
     going to care to the same extent that the Florida
20
     Supreme Court cares about Tier 1 and Tier 2.
21
     They're going to view it as not narrowly tailored.
22
     That's my prediction. Did that answer your
23
     question?
24
               REPRESENTATIVE HUNSCHOFSKY: Not really,
25
    but thank you.
```

```
Page 95
 1
               MR. POPPER: I would like to answer your
 2
     question.
 3
               Madam Chair.
 4
               VICE-CHAIR TUCK: Representative, you're
 5
     good? Hunschofsky?
 6
               REPRESENTATIVE HUNSCHOFSKY: Madam Chair,
 7
     I've asked my question in several ways, and it's the
 8
     same answer. So yes, I'm good. Thank you. And I
 9
     appreciate your indulgence on that.
10
              VICE-CHAIR TUCK: That's good. Thank you.
11
     Mr. Popper, do you agree that protecting minority
12
     voting ability from diminishment is a compelling
13
     state interest?
               MR. POPPER: It can be. Yes.
14
                                              If it's
15
     accomplished, Madam Chair, with a narrowly tailored
16
     remedy. Yes.
17
               VICE-CHAIR TUCK: So in that case, do you
18
     believe there should be any minority districts in
19
     North Florida, whether protected by state law or
20
     federal law?
21
               MR. POPPER: Madam Chair, you're asking me
22
     to act as a politician. I mean, I think my
23
     testimony -- the thing that I am an expert in -- I
24
     guess everyone's an expert in their own opinions.
25
     But the thing that I am an expert in is traditional
```

```
Page 96
 1
     districting criteria and narrow tailoring of
 2
     districts. And there's a problem. It's a difficult
 3
     weighing the kind of thing you all do.
 4
               VICE-CHAIR TUCK: Thank you.
 5
               Representative Joseph, any questions?
 6
               REPRESENTATIVE JOSEPH: Thank you, Madam
 7
     Chair.
 8
               So how many compact metrics are there that
 9
     you're aware of?
10
               MR. POPPER: There are a lot,
11
     Representative Joseph.
12
               REPRESENTATIVE JOSEPH: Estimation?
               MR. POPPER: I believe 20, perhaps, or 30.
13
               REPRESENTATIVE JOSEPH: 20 to 30?
14
15
               MR. POPPER: Yeah.
16
               REPRESENTATIVE JOSEPH: And some are better
17
     than others, correct.
18
               MR. POPPER: One is best, but yes.
19
               REPRESENTATIVE JOSEPH: The one that you
20
     believe is best, I would assume that's yours, yeah?
21
               MR. POPPER: It does happen to be that.
22
     Yes.
23
               REPRESENTATIVE JOSEPH: Okay. So since it
24
     happens to be that and you believe that it's best,
25
     why don't you tell me about some of the -- talk to
```

```
Page 97
     the Committee about some of the infirmities of that
 1
 2
     particular method.
 3
                           Well, okay. That's an
               MR. POPPER:
 4
     interesting question.
 5
               REPRESENTATIVE JOSEPH: Yes, it is.
 6
               MR. POPPER: I think what it does is a
 7
     number of things, and perhaps as I'm discussing what
 8
     it does, I can pick out the infirmities. What it
 9
     definitely does is it arrays along a scale, so more
10
     is more and less is less. There are some measures
11
     of compactness that just don't see certain kinds of
12
     contortions. For example, the Reock score, if a
13
     district was generally compact but there was a spike
14
     oriented down, it would score that as better because
15
     the circumscribing circle would be smaller than if
     that same spike were heading due east. There's no
16
     logical reason for that. The person drawing a map
17
18
     who's trying to gerrymander might want the spike to
19
     point in any particular direction. That's a problem
20
     with the Reock score, but Polsby-Popper doesn't have
21
     that problem. That spike score is exactly the same
22
     in both scenarios.
23
               I suppose focusing on the Reock score, it
24
     very much captures when a district is long, when a
25
     district is wandering, just the whole district is
```

```
Page 98
 1
     shooting through the state. Polsby-Popper may not
 2
     capture that as well. Polsby-Popper captures
 3
     indentations, and Convex Hull doesn't capture them
 4
     at all.
              In my opinion, barely captures them.
 5
               REPRESENTATIVE JOSEPH:
                                       Thank you.
 6
               Follow up?
 7
               So you compared and contrasted the Reock
 8
     score with the Polsby-Popper score, what about its
 9
     infirmities compared to any of the other metrics for
10
     compactness that can be used? Are there any other
11
     ones that are superior to yours, in your opinion, or
     that you've heard or heard criticized about that
12
13
     exceed your metric in any way, shape, or form?
14
               MR. POPPER:
                            I do not believe so. There's
15
     one qualification I would make: no one has perfectly
16
     compact districts. It would do -- wreak havoc on
17
     political subdivisions, on communities of interest.
18
     You can't have a honeycomb of hexagons. We can't be
19
     silly about it, but if the minimum district length
20
     were perfect, that would be a perfectly compact set
21
     of districts. That's the aggregate of all district
22
     lines added up the total.
23
               REPRESENTATIVE JOSEPH: Thank you, Madam
24
     Chair.
25
               And thank you for the response. My next
```

- 1 provided us with actually no functional analysis to
- 2 illustrate any of the testimony that he was sharing
- 3 with us. And, Chair Sirois, that's why I was going
- 4 back and forth with you with that functional
- 5 analysis versus the performance analysis, to just
- 6 make sure I was clear with that.
- 7 So with that, as you've heard from my
- 8 colleagues, there are concerns with CD 10 because
- 9 the House is not in the same position as the Senate
- 10 with that District. I know we can get to the middle
- 11 and find a common ground with that. But I am glad
- 12 that in both of these maps, we do have an existence
- of CD 3 in our map and CD 5 over in, I think, the
- 14 Senate map, and I would like to make sure I'm on
- 15 record to state that I appreciate wholeheartedly
- 16 that district being protected and being seen in both
- 17 maps and that we are not following the lead of an
- 18 administration who obviously has a different
- 19 mindset. So just wanted to put that on record.
- Today, I will be down on this map just
- 21 because simply I know we still have work to do. And
- I know the two Houses we'll get together and produce
- 23 maps that we eventually, hopefully, all can agree
- 24 on. So with that, I'll turn it back over to Chair
- 25 to close, and we get on our way. But today I will

```
Page 125
     be a no vote just because I know there's still work
 1
 2
     to be done. Thank you.
 3
               Representative Joseph in debate.
 4
               REPRESENTATIVE JOSEPH: Thank you, Madam
 5
     Chair.
 6
               Let me say that I'm grateful to be in a
 7
     country that has certain constitutional protections
 8
     and provisions, where we have a form of government
 9
     where there are checks and balances, and there is a
10
     separation of powers. And the Legislature has its
11
     function, and the Executive branch has its function.
12
     And they're not the same. Our job is to handle
13
     these maps. It is highly unusual for a Governor to
14
     do what our Governor has been doing.
15
               I look forward to ultimately getting to a
16
     point where we have some maps that we all can be
17
     proud of, and I'm hopeful that we can work towards
18
     that. And we've had some good conversations to get
19
     that started, and we'd heard some testimony to help
20
     guide us along that path. I still have my
21
     reservations about CD 10 and the things we talked
22
     about. We're going to work that through the
23
     process, but that's literally our job. Like, that's
24
     what we're here to do is to work through that
25
     process. So I'm grateful for the opportunity to do
```

- 1 what the people elected us to do.
- 2 My question for the Chair, if he would be
- 3 so kind as to address in debate if possible, is:
- 4 we've heard a lot of testimony, and we've gotten
- 5 some public feedback. But as we're continuing to
- 6 cook the cake or bake the cake out, I would say,
- 7 what is the best way to get the input from the
- 8 public to staff without exposing members to any
- 9 issues? I'm still a little unclear about how that
- 10 is ideally supposed to work in a way that does not
- 11 expose anybody to anything.
- So there were some comments made, like I
- want to know more about what's going on in 14 and 15
- 14 with respect to Latino districts. I can kind of
- 15 just put it out there in the ether for them to send
- 16 those stuff. But I want to figure out what's the
- 17 best way to do that so that we can communicate that
- 18 with staffs as we continue working on these maps.
- 19 So that's my question, and I thank you all for your
- 20 service.
- 21 Representative Hunschofsky in debate.
- 22 REPRESENTATIVE HUNSCHOFSKY: Thank you,
- 23 Madam Chair. And I'd first like to compliment you
- 24 on navigating this meeting so well. Never been in a
- 25 meeting like this one today, and I think you did a

Page 127 1 great job. And I appreciate that. 2 I've appreciated learning in this process. 3 I didn't realize there was as much to learn when I 4 originally got assigned to this Subcommittee. I 5 also appreciate the focus on cities being kept 6 whole. That has been important to me, and there has 7 been improvement in that area. I do still think 8 there is more room for improvement in this map, as 9 we've heard from my colleagues, and I do look 10 forward to the process continuing with the inclusion 11 of all these concerns that we've heard today from 12 members of the Subcommittee to make the map the best 13 map that can be. So thank you. 14 Additional members in debate? 15 Seeing none, Chair Sirois, you're 16 recognized to close on the PCB. 17 CHAIRMAN SIROIS: Thank you very much, 18 Madam Chair. 19 Members, I want to thank you for your questions and your time and attention this morning 20 21 and over the previous weeks. Some of you have said 22 redistricting might be the most complicated of all 23 of our constitutional duties both as a body and, 24 certainly, as individual members, and I want to say I share that as well. It's a historic task. It's 25

- one that happens every 10 years, and I'm personally
- 2 honored to have had the opportunity to work with all
- 3 of you through it.
- The process, as you know, requires us to
- 5 set personal interests aside. We had a lot to
- 6 learn. The external pressures are significant.
- 7 When it comes to our communities and neighborhoods,
- 8 emotions run high. But this process requires us to
- 9 follow the law, follow the law, specifically our
- 10 Tier 1 and Tier 2 constitutional standards. And I
- 11 want to mention, you know, I enjoy so much working
- 12 with Representative Hunschofsky because I've learned
- 13 that she has a way about her where she can just cut
- 14 to the heart of the matter, and I think she did that
- 15 today with her question.
- And I just wanted to -- I felt compelled
- 17 after hearing your question, Representative, to go
- 18 back to where we started our Committee meetings,
- 19 with a review of our constitutional standards, Tier
- 20 1 and Tier 2. "No apportionment plan or individual
- 21 districts shall be drawn with the interest of favor
- 22 or disfavor a political party or incumbent.
- 23 Districts shall not be drawn with the intent or
- 24 result of denying or abridging the equal opportunity
- 25 of racial or language minorities to participate in

Page 129 the political process or diminish their ability to 1 2 elect a representative of their choice. Districts 3 shall consist of contiguous territory." And then we move on to Tier 2. "Districts shall be as nearly 4 5 equal in population as practical. Districts shall 6 be compact. District shall where feasible utilizing 7 existing political and geographical boundaries 8 We have to follow the law. Representative 9 Joseph, I appreciate your questions about receiving 10 that input, and I would remind Committee members 11 that we continue to be the vehicle for that input. 12 Those information, if there's something that you 13 hear, if there's something that you think adds to 14 the process, I encourage you to bring it forward. 15 But you have to be prepared, as we have said 16 consistently from the beginning of this process, to 17 disclose who brought it to you and be prepared to 18 back it up. 19 Individuals out there who wish to provide 20 input and feedback on this process have the ability 21 to do so, floridaredistricting.gov, where nearly 100 22 individuals have utilized the website to create and 23 to submit maps of their own. In January, we noticed 24 a two-hour meeting to accept public input in 25 addition to public input at each of our meetings,

- 1 where we have received testimony. As elected
- 2 members of this House of Representatives, it is our
- 3 constitutional duty and responsibility to present
- 4 the views of our constituents in the conduct of
- 5 their business.
- 6 Members, you're going to have an
- 7 opportunity as you have had today throughout our
- 8 Committee meetings, at Chair Leeks Committee, on the
- 9 floor, when we reconciled with the Senate throughout
- 10 this process. You will have an opportunity to
- 11 provide that input, and I encourage you to get with
- 12 me and Chair Leek if there is something on your
- 13 mind. But we have to follow law. And once again, I
- 14 want to read to you the first line from the 2012
- 15 Supreme Court ruling that I started today's
- 16 presentation with. And this is what the Court said
- 17 then, "A review of the House plan and the record
- 18 reveals that the House engage in a consistent and
- 19 reasoned approach." Members, we hit that mark
- 20 again. We hit that mark again, and I'm proud of
- 21 this Committee's work product.
- Now, as I said, our PCB is going to work
- 23 through the normal process, just like any other
- 24 bill, and this PCB is going to move on to the Full
- 25 Redistricting Committee, where the conversation that

2/18/2022

Common Cause, et al. v. Cord Byrd

Audio Transcription

	Page 131
1	we started weeks ago will continue with our
2	colleagues. If you have further policy points for
3	discussion, please, please, Members, don't wait.
4	Get with me and Chair Leek, and we are happy to hear
5	you and to continue this conversation. But,
6	Members, I want to assuage any doubt that may be in
7	front of you today. This is a legally sound map.
8	It's a constitutionally compliant map. Please join
9	me in voting yes.
10	VICE-CHAIR TUCK: Chair Sirois having
11	closed, Members, please remember to turn on your
12	mics when you vote.
13	DJ, please call the roll on PCB CRS 22-01
14	and announced the vote.
15	THE SECRETARY: Chair Sirois?
16	CHAIRMAN SIROIS: Yes
17	THE SECRETARY: Representative Benjamin has
18	been excused.
19	Brown?
20	REPRESENTATIVE BROWN: No.
21	THE SECRETARY: Fabricio?
22	REPRESENTATIVE FABRICIO: Yes.
23	THE SECRETARY: Fetterhoff?
24	REPRESENTATIVE FETTERHOFF: Yes.
25	THE SECRETARY: Giallombardo?

EXHIBIT 16

4/21/2022

Common Cause, et al. v. Cord Byrd Audio Transcription

		Page 1
Common Cause, et al.)	
)	
V.) 4:22-cv-109	
)	
Cord Byrd)	
)	
TRANSCRIPTION	OF AUDIO RECORDING	
НС	USE SESSION	
APR	XIL 21, 2022	
1	0:00 A.M.	
DIGITAL	EVIDENCE GROUP	
1730 M Stre	et, NW, Suite 812	
	ton D C 20026	
Washing	ton, D.C. 20036	

www.DigitalEvidenceGroup.comDigital Evidence Group C'rt 2023

202-232-0646

```
Page 2
     APRIL 21, 2022
 1
 2
               SPEAKER SPROWLS: Members, the House will
 3
     come to order. Members, please take your seats.
 4
     Members and visitors in the gallery, please rise for
 5
     the prayer. The prayer today will be led by
 6
     Representative Massullo.
 7
               Representative Massullo, you may approach
     the well.
 8
 9
               REPRESENTATIVE MASSULLO: Thank you,
10
    Mr. Speaker.
11
               Members, let's pray.
12
               Father God, thank you for this beautiful
13
     day that you have made. Thank you for the House
14
     that you've brought us to, that you have allowed us
     the ability to serve your people in this state.
15
16
     Thank you for this beautiful government that we have
17
     where we can deliberate ideas and disagree with each
18
     other and yet move our state continuing forward.
19
               Unlike any other country in the world,
20
     Lord, you've blessed us. Let us never forget that
21
     it's because of your guidance that we have life.
22
     It's because of your will that we breathe. It's
    because of your grace and mercy that we can have a
23
24
     place in this world, that we can make a difference
25
     because you indwell us; you empower us. And I pray,
```

```
Page 3
 1
     Lord, that we never forget that.
 2
               As we go through this day, as we finish our
 3
     work here, as we go home to our friends and our
 4
     families, let us not forget, Lord, that our duty is
 5
     to glorify you with our lives. And I pray that you
 6
     would make that so in our hearts, that it may be our
 7
     desire as we live this day and the rest of our
 8
     lives. In your name we pray, Amen.
 9
               ALL:
                     Amen.
10
               SPEAKER SPROWLS: Thank you, Representative
11
     Massullo.
12
               The clerk will unlock the machine and
13
     members will record their presence. Have all
14
     members recorded their presence? Have all members
15
     recorded their presence? Clerk will lock the
16
     machine and announce the presence of a quorum.
17
               THE CLERK: 106 members voting. A quorum
18
     is present, Mr. Speaker.
19
               SPEAKER SPROWLS: Yep. Members and
20
     visitors, please remain standing for the Pledge of
21
     Allegiance to the flag. The pledge this morning
22
     will be led by Representative Will Robinson from his
23
     desk.
24
               (Pledge of Allegiance)
25
               SPEAKER SPROWLS: Are there corrections to
```

```
Page 4
1
     the journal? Hearing none, show the journal
 2
     approved. Are there matters on induction and
 3
     reference?
 4
               THE CLERK: None on the desk, Mr. Speaker.
 5
               SPEAKER SPROWLS: Are there communications?
 6
               THE CLERK: None on the desk, Mr. Speaker.
 7
               SPEAKER SPROWLS: Are there messages from
 8
     the Senate?
 9
               THE CLERK: None on the desk, Mr. Speaker.
10
               SPEAKER SPROWLS: Are there reports from
     standing committees and subcommittees?
11
12
               THE CLERK: None on the desk, Mr. Speaker.
13
               SPEAKER SPROWLS:
                                Are there motions
14
     relating to committee and subcommittee references?
15
     Are there matters on reconsideration? Are there
16
     bills and joint resolutions on third reading?
17
               THE CLERK: On the desk, Mr. Speaker.
18
               SPEAKER SPROWLS: Read the first bill.
19
               THE CLERK: By Senator Rodriguez, Senate
20
     Bill 2-C, a bill to be entitled an act establishing
21
     the congressional districts of the state.
22
               SPEAKER SPROWLS: All right, members. We
23
     are going to get into the first bill. In a moment
24
     we're going to enter into structured debate.
25
     Structured debate this morning on the redistricting
```

```
Page 5
     bill we'll have -- be 75 minutes per side in 15
 1
 2
     minute total increments. I'll go back and forth
 3
     between representative Willhite, who will be
 4
     representing the con side of the bill, and Leader
 5
     Grant on the pro side.
 6
               Representative Leek, you're recognized to
 7
     explain the bill.
 8
               REPRESENTATIVE LEEK: Thank you,
 9
    Mr. Speaker.
10
               This is the congressional redistricting
11
     bill we heard yesterday.
12
               SPEAKER SPROWLS: Are there amendments?
13
               THE CLERK: None on the desk, Mr. Speaker.
14
               SPEAKER SPROWLS: All right. Let's begin
15
     debate. Representative Willhite, you're recognized.
16
               REPRESENTATIVE WILLHITE: Thank you,
17
    Mr. Speaker. In the difference of opinion side of
18
     this bill, would you recognize Representative
19
     Geller?
20
               SPEAKER SPROWLS: Representative Geller for
21
    his different side of opinion. You're recognized.
22
               REPRESENTATIVE GELLER: Thank you,
23
    Mr. Speaker. I appreciate that.
24
               So members, here we are. Months of looking
25
     at this. This House took a position. Our
```

- 1 Callie, the 7-year old, when I got elected to
- 2 office, or -- I got in early. I was confirmed as a
- 3 state representative elect on qualifying day. And
- 4 Callie took me into the bathroom like -- which is
- 5 common for her -- and asked me, "What the heck does
- 6 it mean, Aunty Nica, to be a state representative?"
- 7 And I went through all these analogies for Callie.
- 8 I told her, "Well, I'm going to make laws, and I'm
- 9 going to help balance the budget, and I'm going to"
- 10 -- and Callie said, "What does it really mean?" And
- I said, "Callie we're going to learn together.
- 12 We're going to learn together what it means for me.
- 13 And every time I learn something, I'll tell you
- 14 something more."
- 15 Callie doesn't understand what the heck is
- 16 going on, and she's brilliant; she tested gifted.
- 17 And I'm sure that when they test her again, she'll
- 18 probably be on the spectrum of something amazing
- 19 because that's who she is. She came here with me
- 20 when I got sworn in. She sat right next to me, and
- 21 she heard when I took my oath of office.
- So it's back in your hands now. I failed.
- 23 But I'm looking forward to my colleagues not failing
- 24 the State of Florida. We have our duty as
- 25 legislators to do what is right for Floridians,

```
Page 65
 1
     regardless of our party affiliations.
 2
               MADAM SPEAKER: Representative Willhite.
 3
               REPRESENTATIVE WILLHITE:
                                         Will you
 4
     recognize Representative McCurdy?
 5
               MADAM SPEAKER: Representative McCurdy in
 6
     debate.
 7
               REPRESENTATIVE MCCURDY:
                                        Thank you, Madam
 8
     Speaker.
 9
               I want to talk to the people at home.
10
     Hello, black Floridians at home today that's
11
     watching this. The Florida house is about to cut
12
     your representation by 50 percent before lunchtime.
13
     We shouldn't be in here begging for representation
14
     in 2022 or begging you to not diminish minorities'
15
     ability to elect representatives of their choice.
16
     Alarming, but not that all surprising. Being
17
     elected to the Florida Legislature is the one job
18
     that you can have in this state. Come to work, and
19
     then refuse to do your job.
20
               You've heard over and over that the state's
21
     Constitution directs the Legislature, directs the
22
     Legislature, directs the Legislature to redraw
23
     district boundaries. And this charade playing out
24
     today will further negatively impact people, people
25
     that I represent; people that look like me; people
```

Page 66 that talk like me; people that struggle like me; 1 2 people that already don't have. And we're trying to 3 take more away from them. 4 What this body is saying is that people 5 that already don't have, won't have. People already 6 that -- people that already don't have opportunities 7 won't have representation now. I've had enough of 8 being kicked around in this building, in this 9 chamber, and still being expected to smile and shake 10 your hands and engage in conversation with the same 11 people who are trying to oppress my people. 12 In the words of the late Congressman John 13 Lewis, "Where is the heart of this body? Where is our soul? Where's our more leadership? Where's our 14 15 courage?" Today it's not in this chamber. By 16 lacking the courage to stand up to Governor 17 DeSantis, his bullying, reject his political games, 18 and uphold our duty as legislators who draw

- 19 constitutional maps, we have totally failed the
- 20 people of this state. Vote no.
- 21 MADAM SPEAKER: Time having expired, Leader
- 22 Grant, you're recognized.
- 23 REPRESENTATIVE GRANT: Thank you, Madam
- 24 Speaker. Please recognize Representative Fine in
- 25 debate.

```
Page 67
 1
               MADAM SPEAKER: Representative Fine, you're
 2
     recognized in debate.
 3
               REPRESENTATIVE FINE: Thank you, Madam
 4
     Speaker.
 5
               It's been fascinating to watch this
 6
     process, and I want to thank the speaker and Chair
 7
     Leek for allowing me to be the Vice Chair of the
 8
     full Redistricting Committee. We spent months
 9
     learning about the law, Tier 1 and Tier 2.
10
     learned more about redistricting case law than I
11
     ever thought I would. It's reconfirmed my belief
12
     that I'm very glad that I turned down the
13
     opportunity to become a lawyer from my alma mater.
14
     And I'm glad I did not go through that process, very
15
     much so.
16
               You know, there was an allegation yesterday
17
     that's frankly brought through today that there was
18
     an abrupt change in philosophy, presumably in the
19
     configuration of the districts. We've abruptly
20
     changed at the behest of the Governor. That's
21
     something I'll talk about a little bit. What
22
     strikes me as odd though is yesterday in all the
23
     time we had for questions, there wasn't one about
     the Governor's veto or his General Counsel's
24
25
     testimony from committee this week.
```

Page 68 1 Now, it's a novel legal question. I don't 2 think there's any debate that there is unresolved 3 legal issues that are going to have to be resolved. 4 And by the way, the maps we pass before I believe 5 had already been heading for the courts. But with 6 any novel legal question, there's going to be many unanswered questions. This is only the second 7 redistricting cycle since the constitutional 8 9 standard. Courts providing clarity is part of the 10 process. 11 And by the way, there are many people who believe that when that 2016 map was finished for the 12 13 2010 redistricting, that it was unconstitutional for 14 the same reasons we're going in a different 15 direction today. You know, however, even though 16 there was zero questions of clarification, not a 17 single one, there was plenty of rhetoric, and it's 18 continued today, alleging the definitive 19 unconstitutionality of those districts and in turn 20 the disparagement of a community. Maybe it's a 21 facade. It's inauthentic line of questioning set up 22 for alternative purposes. Perhaps it's set up for 23 future plaintiffs or just to perpetuate a hateful 24 message. 25 So I'd like to talk about three things that

1

2

3

4

5

6

7

8

9

10

11

12

13

14

15

16

17

18

19

20

21

22

23

24

all.

Page 69 relate to that. The first is: we got to hear a recitation of the oath that we swore when we got elected to follow the State Constitution and the U.S. Constitution. I'd encourage people to go back and take a look at the U.S. Constitution, because many of you don't appear to know it, lawyers and See, we do not live in a parliamentary democracy where the percentage of people who look like you, or act like you, or think like you determine your representation. If you want that, there are other countries you can move to where they aggregate the votes of the entire area and then they

25 black -- the seat, you know, that would be right

assign that percentage to seats in their

Legislature. That's not how it works here.

But I also want to talk about the inherent

The Jacksonville District that we talked a

racism in the concept that many of you support, when

you say that minorities have the right or any group

I want to use one example from the maps

has the right to elect the candidates of their

that we passed before, because I remember it.

lot about before, I remember the staff, as I was

reviewing it, telling me that it was 35 percent

www.DigitalEvidenceGroup.comDigital Evidence Group C'rt 2023

- 1 there in the middle of Duval County, 35 black, and
- 2 that would be enough to guarantee the selection of
- 3 the candidate of their choice.
- I want you to think about what that means.
- 5 It means the other 65 percent don't get a say at
- 6 all. See, when we guarantee that a group of people
- 7 gets to select the candidate of their choice, what
- 8 we're saying is we're guaranteeing those who aren't
- 9 part of that group get no say. Chew on that one for
- 10 a little bit.
- 11 The second thing that I find a little bit
- 12 hateful is the notion that we violate separation of
- 13 powers. That we're mindless automatons of the
- 14 Governor. I would remind all of you that the vast
- 15 majority of us in the front rows voted against what
- 16 the Governor -- we were in this room debating the
- maps when he put out the message saying, "I will
- 18 veto what you are going to do." He sent it out in
- 19 Twitter while we were here having that discussion.
- Very few people in this room have worked as
- 21 closely with that team downstairs on various issues
- 22 as I have, and yet I voted against it. We are not
- 23 mindless automatons. We don't do this because we
- 24 are bullied. We do this because we think it is
- 25 right.

Page 71 1 And lastly, I would like to remind us of 2 Because as my good friend, Rep. Alexander, 3 reminded us, history is appropriate to share. there is a shameless history -- shameful history 4 5 where there was an effort after reconstruction to 6 make sure that certain groups of people had no say 7 in the process. 8 In 1875 reconstruction ended in Florida, 9 and it was not the Republican Party that was put in 10 charge. In 1880 redistricting was done in this 11 state to disenfranchise minorities, and it was not 12 the Republican Party. In 1890 redistricting was 13 done to disenfranchise minority voters, and it was 14 not the Republican Party. In 1900 it was not the 15 Republican Party. In 1910, and 1920, and 1930, and 16 1940, and 1950, and 1960, and 1970, and 1980 and 17 1990, all those shameful years that you all want to 18 remind us of, it wasn't the predecessors of folks in 19 the front rows who came up with those maps. 20 Today we pass maps that are constitutional. 21 And they will be litigated, and we will learn 22 whether the 14th Amendment of the U.S. Constitution 23 reigns supreme over the Florida State Constitution. 24 That is the discussion at hand. There are some very 25 smart lawyers in this room that I respect quite a

- 1 bit, who told me that they think that will happen.
- 2 I'm going to trust them. I believe these maps are
- 3 constitutional, and I encourage all of you to vote
- 4 for them.
- 5 MADAM SPEAKER: Representative Grant.
- 6 REPRESENTATIVE GRANT: Thank you, Madam
- 7 Speaker. We yield the remainder of our time in this
- 8 segment.
- 9 MADAM SPEAKER: Okay. Thank you. Having
- 10 yielded the time, Representative Alexander to give a
- 11 point of order.
- 12 REPRESENTATIVE ALEXANDER: Just a point of
- 13 clarification to the body, I would like to put in
- 14 the record the word neo-conservatism for the record.
- 15 MADAM SPEAKER: Representative Willhite,
- 16 you're recognized.
- 17 REPRESENTATIVE WILLHITE: Thank you, Madam
- 18 Speaker. Would you recognize Representative
- 19 Learned?
- 20 MADAM SPEAKER: Representative Learned,
- 21 you're recognized.
- 22 REPRESENTATIVE LEARNED: Thank you, Madam
- 23 Speaker.
- And thank you, you know, to the clerk's
- 25 office for making sure we had the time stamp on the

- on the board today. I think it's important we have
- 2 the date up there, because I honestly -- based on
- 3 the last debate I wouldn't know if it's 2022 or 1965
- 4 with the debate against the abolishment of the
- 5 Voting Rights Act that we just heard.
- 6 You know, I'm a simple trigger puller. And
- 7 I'm certainly not a Harvard-educated lawyer, so I
- 8 have no idea what any of that means. But what I do
- 9 know is you all found a way to divide and carve a
- 10 50/50 state into a 22 to 8 partisan gerrymander.
- 11 That's what's before us right now. And you found a
- 12 way to cut minority representation in half at the
- 13 same time. The outcome speaks louder than your
- 14 words.
- 15 People should choose their representatives,
- 16 not politicians choosing their voters. This flies
- in the face of the U.S. Constitution, the Florida
- 18 Constitution, and more importantly, every democratic
- 19 ideal that we hold dear.
- When gerrymandered districts make
- 21 legislators more afraid of primaries than they are
- 22 of general elections, you end up with folks fighting
- 23 TV, CNN and Fox News over who can be more divisive.
- 24 And we saw how that resulted on January 6th of last
- 25 year.

```
Page 74
 1
               St. Petersburg and Tampa are two different
 2
              This idea that water makes it contiguous
 3
     and satisfies a math formula is absurd. Manatees do
 4
     not vote. This map is a blatant partisan
 5
     gerrymander. It is designed so the Governor can
 6
     raise money in California and New York and solidify
 7
     his primary chances against former President Trump,
 8
     and he's willing to put black voters in the state of
 9
     Florida under the bus to do it.
10
               MADAM SPEAKER: Representative Willhite.
11
               REPRESENTATIVE WILLHITE: Thank you, Madam
12
     Speaker. Would you recognize Representative Joseph?
13
               MADAM SPEAKER: Representative Joseph in
14
     debate.
15
               REPRESENTATIVE JOSEPH: Thank you, Madam
16
     Speaker.
17
               Florida is made up of a beautiful mix of
18
     peoples, from our Native American communities, the
19
     descendants of colonial settlers, the descendants of
20
     enfranchised slaves, and a multi-partisan,
21
     multicultural group of immigrants who come here all
22
     the time. Our Representatives should be reflective
23
     of that diversity to ensure that all of our voices
24
     are heard. Those closest to the pain should be
25
     closest to decision making. And no one knows our
```

Page 75 communities better and the pain better of those 1 2 communities than those experiencing those pains. 3 So rather than accepting the gerrymandering that had been done by politicians, carving up our 4 5 communities to silence the voices from and deny 6 resources to certain communities, Florida voters, 7 Democrats and Republicans, voted to amend our 8 constitution to require that we draw Fair Districts. 9 But right now the GOP has the power, and we get 10 that. But there's no need to cheat. You really don't need to stack the deck. 11 12 By sacrificing black representation on the 13 altar of the Governor's political ambition, we are 14 now stacking the deck 20 to 8, and have the gall to 15 say that somehow this is not partisan. 16 Governor's map blatantly favors his political party; 17 but not for the benefit of Republicans, certainly 18 not for Democrats, and absolutely not for the people 19 of Florida, but rather to continue to ignore the 20 pains of the people of Florida in favor of lining 21 campaign coffers and financial interests of friends. 22 He claims it's supposed to protect us from 23 discrimination, but does so by discriminating 24 against black representation. But the funny thing 25 is his maps were still able to protect Hispanic

EXHIBIT 17

Case 4:22-cv-00109-AW-MAF Document 156-17 Filed 05/19/23 Page 2 of 2

From: House Speaker's Office

Date: February 25, 2022 8:25:17 AM (-05)

To: House Speaker's Office

Subject: Redistricting Committee - Amendment

Attachments: Amendment_Redistricting Committee.pdf;

MEMORANDUM

To: Members of the Florida House of Representatives

From: Chris Sprowls, Speaker

Date: February 25, 2022

Re: Redistricting Committee - Amendment

Last night, an amendment to HB 7503 was filed for consideration at today's Redistricting Committee meeting. This amendment contains a primary map (<u>H000C8017</u>) that addresses concerns about the shape of Congressional District 5 by creating a more compact North Florida district that should enable minority voters to elect the candidates of their choice. We believe this solution creates a singular exception to the diminishment standard. The amendment also contains a secondary map (<u>H000C8015</u>), which is postured to take immediate effect should the courts find the primary map's North Florida configuration illegal. This secondary map is one the Legislature knows is legally compliant under current law and keeps the previously-proposed configuration of District 5.

Outside of the districts impacted by the change to District 5, the structure of both maps is exactly the same throughout the rest of the state. The amendment also includes other adjustments that have been made – the same in both maps – to bring us more in alignment with our Senate partners so we can bring this process in for a landing prior to the conclusion of regular session.

I appreciate all Members' continued dedication to this once-in-a-decade process and to getting it right. We hope this option provides a pathway for passage by the House and Senate, and ultimate clarity for Floridians going into the 2022 election cycle.

EXHIBIT 18

4/20/2022

Common Cause, et al. v. Cord Byrd

Audio Transcription

Common Cause, et al.) v.) 4:22-cv-109) Cord Byrd) TRANSCRIPTION OF AUDIO RECORDING HOUSE SESSION - THE FLORIDA CHANNEL APRIL 20, 2022 10:00 A.M. DIGITAL EVIDENCE GROUP 1730 M Street, NW, Suite 812 Washington, D.C. 20036 (202) 232-0646			Page
DIGITAL EVIDENCE GROUP 1730 M Street, NW, Suite 812 Washington, D.C. 20036	Common Cause, et al.)	
DIGITAL EVIDENCE GROUP 1730 M Street, NW, Suite 812 Washington, D.C. 20036)	
TRANSCRIPTION OF AUDIO RECORDING HOUSE SESSION - THE FLORIDA CHANNEL APRIL 20, 2022 10:00 A.M. DIGITAL EVIDENCE GROUP 1730 M Street, NW, Suite 812 Washington, D.C. 20036	V .) 4:22-cv-109	
TRANSCRIPTION OF AUDIO RECORDING HOUSE SESSION - THE FLORIDA CHANNEL APRIL 20, 2022 10:00 A.M. DIGITAL EVIDENCE GROUP 1730 M Street, NW, Suite 812 Washington, D.C. 20036)	
TRANSCRIPTION OF AUDIO RECORDING HOUSE SESSION - THE FLORIDA CHANNEL APRIL 20, 2022 10:00 A.M. DIGITAL EVIDENCE GROUP 1730 M Street, NW, Suite 812 Washington, D.C. 20036	Cord Byrd)	
HOUSE SESSION - THE FLORIDA CHANNEL APRIL 20, 2022 10:00 A.M. DIGITAL EVIDENCE GROUP 1730 M Street, NW, Suite 812 Washington, D.C. 20036)	
HOUSE SESSION - THE FLORIDA CHANNEL APRIL 20, 2022 10:00 A.M. DIGITAL EVIDENCE GROUP 1730 M Street, NW, Suite 812 Washington, D.C. 20036			
HOUSE SESSION - THE FLORIDA CHANNEL APRIL 20, 2022 10:00 A.M. DIGITAL EVIDENCE GROUP 1730 M Street, NW, Suite 812 Washington, D.C. 20036			
DIGITAL EVIDENCE GROUP 1730 M Street, NW, Suite 812 Washington, D.C. 20036	TRANSCRIPTION	N OF AUDIO RECORDING	
DIGITAL EVIDENCE GROUP 1730 M Street, NW, Suite 812 Washington, D.C. 20036	HOUSE SESSION -	- THE FLORIDA CHANNEL	
DIGITAL EVIDENCE GROUP 1730 M Street, NW, Suite 812 Washington, D.C. 20036	APF	RIL 20, 2022	
1730 M Street, NW, Suite 812 Washington, D.C. 20036	1	10:00 A.M.	
1730 M Street, NW, Suite 812 Washington, D.C. 20036			
1730 M Street, NW, Suite 812 Washington, D.C. 20036			
1730 M Street, NW, Suite 812 Washington, D.C. 20036			
1730 M Street, NW, Suite 812 Washington, D.C. 20036			
1730 M Street, NW, Suite 812 Washington, D.C. 20036			
1730 M Street, NW, Suite 812 Washington, D.C. 20036			
1730 M Street, NW, Suite 812 Washington, D.C. 20036			
1730 M Street, NW, Suite 812 Washington, D.C. 20036			
1730 M Street, NW, Suite 812 Washington, D.C. 20036			
1730 M Street, NW, Suite 812 Washington, D.C. 20036			
1730 M Street, NW, Suite 812 Washington, D.C. 20036			
1730 M Street, NW, Suite 812 Washington, D.C. 20036			
Washington, D.C. 20036			
	DIGITAI	L EVIDENCE GROUP	
(202) 232-0646			
	1730 M Stre	eet, NW, Suite 812	

www.DigitalEvidenceGroup.comDigital Evidence Group C'rt 2023

202-232-0646

Page 2 APRIL 20, 2022 1 2 MR. SPEAKER: Members of the House will 3 come to order. Members, please take your seats. 4 Members and visitors in the gallery, please rise for 5 the prayer. The prayer today will be given by 6 Representative Payne. 7 Representative Payne, you may approach the 8 wall. 9 REPRESENTATIVE PAYNE: Thank you, Speaker. 10 Members, please join me in prayer. 11 Father, today we come before you this 12 morning anticipating for what you have in store for 13 us today. Let us not forget to praise, honor, and 14 worship you. We are expecting to hear your voice, 15 and we will be willing to be used by you in order to fulfill our faithful duties. Father, we ask your 16 blessing on all the members of the Legislature, our 17 18 House and Senate colleagues, our speaker, our senate 19 president, upon our governor, cabinet members and 20 their families. 21 Lord, we are grateful to be living in a 22 democracy, where so many play a part of making sure 23 the needs of Floridians are met. As we work 24 together to find solutions to difficult problems, we 25 ask that you guide our words so that we speak with

- 1 respect and humility to one another.
- 2 And, Father, finally, we ask a special
- 3 blessing and prayer for those suffering in the war-
- 4 torn regions of the Ukraine. Help there be an end
- 5 to the suffering and violence soon. Protect those
- 6 in harm's way. All these things we ask in your holy
- 7 name. Amen.
- 8 MR. SPEAKER: Amen. Thank you,
- 9 Representative Payne.
- The clerk will unlock the machine, and
- 11 members will record their presence.
- Have all members recorded their presence?
- 13 All members recorded their presence.
- 14 Clerk will lock the machine after presence
- 15 of a quorum.
- 16 THE CLERK: One hundred and six members
- 17 voting in quorum as present, Mr. Speaker
- 18 MR. SPEAKER: Members and visitors in the
- 19 gallery, please remain standing for the pledge. The
- 20 pledge this morning will be embedded by
- 21 Representative Tant from her desk.
- 22 REPRESENTATIVE TANT: I pledge allegiance
- 23 to the flag of the United States of America and to
- 24 the Republic for which it stands, one nation under
- 25 God, indivisible, with liberty and justice for all.

	Doggo A
1	Page 4 MR. SPEAKER: Are there corrections to the
2	journal?
3	Hearing none. Show the journal approved.
4	Are there matters on induction in reference?
5	THE CLERK: None on the desk, Mr. Speaker.
6	MR. SPEAKER: Are there communications?
7	THE CLERK: None on the desk, Mr. Speaker.
8	MR. SPEAKER: Are there messages from the
9	Senate?
10	THE CLERK: None on the desk, Mr. Speaker.
11	MR. SPEAKER: Are there reports of the
12	standing committees and subcommittees.
13	THE CLERK: On the desk, Mr. Speaker.
14	MR. SPEAKER: Read the report.
15	THE CLERK: The Honorable Chris Sprowls,
16	speaker, House of Representative. Dear Mr. Speaker,
17	your rules committee herewith submits a special
18	order for Wednesday, April 20, 2022.
19	Reading of the report, Mr. Speaker.
20	MR. SPEAKER: Representative Renner, you're
21	recognized in the report?
22	REPRESENTATIVE RENNER: Mr. Speaker, the
23	report sets the special order calendar and
24	allocation of times for questions and debate
25	contained in the letter, and I move the adoption of

```
Page 5
     the special order report for today, April 20, 2022.
 1
 2
               MR. SPEAKER: Are there questions?
 3
     there questions? Is there a debate? All in favor
 4
     of adoption of the special order calendar, say yea.
 5
               (Multiple yays)
 6
               MR. SPEAKER: All opposed, no.
 7
               (Multiple nos)
 8
               MR. SPEAKER: Show the special order
 9
     calendar as adopted. Are there motions relating to
10
     committee and subcommittee references?
11
               Representative Geller, you're recognized.
12
               REPRESENTATIVE GELLER: Thank you,
13
    Mr. Speaker. I rise to make a motion.
14
               MR. SPEAKER: You're recognized.
15
               REPRESENTATIVE GELLER: I rise pursuant to
     -- thank you, Mr. Speaker. I rise to -- pursuant to
16
17
     House Rule 11.12 and now move to refer House Bill
18
     1C, establishing the congressional districts to the
19
     state to the full redistricting committee and to the
20
     appropriations committee. And with your permission,
21
     Mr. Speaker, at the time, I'd like to debate the
22
    motion.
23
               MR. SPEAKER: All right. Members,
24
     Representative Geller has moved to move the
25
     redistricting bill, which is 1C, to the larger
```

Audio Transcription

```
Page 31
 1
     compliant.
 2
               MR. SPEAKER:
                             Representative Driskell.
 3
               REPRESENTATIVE DRISKELL: Thank you,
 4
     Mr. Speaker.
 5
               And given that the Legislature seems to be
 6
     following the Governor's direction at this, from
 7
     what I understood from the Governor, his only
 8
     complaints were about Northeast Florida, really
 9
     about CD 5 and maybe CD 4. That being the case, why
10
     are we making adjustments to CD 14 and CD 15 in
11
     Tampa Bay?
12
               MR. SPEAKER: Representative Leek.
13
               REPRESENTATIVE LEEK: Thank you,
14
     Mr. Speaker.
15
               Again, not speaking to the Governor's
16
     process but I don't think that's a fair premise.
17
     You know, if you looked back at the various maps
18
     that have come through, they have changed over and
19
     over and over again. And it is still true that you
20
     cannot change one line without changing most lines.
     And so in this instance, we were -- the Governor was
21
22
     able to pick up ten of our districts that we had
23
     drafted. So I don't think that it's fair to say
     that the Governor's premise was only on CD 5 in the
24
25
     northeast area. I think that what this map
```

```
Page 32
 1
     represents is an entire improvement on the map.
 2
               MR. SPEAKER: Representative Driskell.
 3
               REPRESENTATIVE DRISKELL:
                                         Thank you,
 4
     Mr. Speaker.
 5
               So I noticed that here there's a lot of
 6
     talk about following county lines and trying to
 7
     minimize county splits, but how is following county
 8
     lines not just a pretext for partisan gerrymandering
 9
     here? 8019 splits pretty much just as many counties
10
     as your map. So if 8060 were adapted to make CD 5
11
     just in Duvall, it would actually split two fewer
12
     counties than your map. So how is what we're seeing
13
     today by following county lines not really just a
14
     pretext for the partisan gerrymandering, as we see
     that the map that the Governor has presented results
15
16
     in a significant Republican advantage over the
17
     benchmark maps?
18
               MR. SPEAKER: Representative Leek.
19
               REPRESENTATIVE LEEK: Thank you,
20
     Mr. Speaker.
21
               As is the case with the prior maps, I'm not
22
     -- we haven't done a performance analysis to know
23
     those types of things. Maybe you guys have, but we
24
     have not, so I can't speak to the partisan
25
     performance of it.
```

4/20/2022

Common Cause, et al. v. Cord Byrd

Audio Transcription

```
Page 33
 1
               MR. SPEAKER: Representative Willhite.
 2
               Representative Brown, you're recognized.
 3
               REPRESENTATIVE BROWN: Thank you,
 4
     Mr. Speaker.
 5
               We heard yesterday there was a compromise
 6
     by -- that this was a compromising product. Can you
 7
     speak to that compromise? What were some of the
 8
     compromises?
 9
               MR. SPEAKER: Representative Leek.
               REPRESENTATIVE LEEK: Thank you,
10
11
     Mr. Speaker.
12
               I want to make one thing clear. Governor's
13
     office drew the map. Our folks did not draw the
          It is apparent that the Governor's office drew
14
15
     a map that was informed by the prior maps that we
     have driven. You can see that because of the 10
16
17
     exactly identical districts that we had in our prior
18
     maps. I believe that that's what the Governor's
19
     office meant by compromise.
20
               MR. SPEAKER: Representative Willhite.
21
               REPRESENTATIVE WILLHITE: Thank you,
22
    Mr. Speaker.
23
               Do you recognize Representative Davis?
24
               MR. SPEAKER: Representative Davis, you're
25
     recognized.
```

```
Page 34
 1
               REPRESENTATIVE DAVIS:
                                      Thank you,
 2
    Mr. Speaker.
 3
               Representative, will either District 4 or 5
 4
     perform for black candidates of choice?
 5
               MR. SPEAKER: Representative Leek.
 6
               REPRESENTATIVE LEEK: Thank you,
 7
    Mr. Speaker.
 8
               No.
 9
               MR. SPEAKER: Representative Davis.
               REPRESENTATIVE DAVIS: Thank you,
10
11
    Mr. Speaker.
12
               Has any analysis been done to prove yes or
13
    no?
14
               MR. SPEAKER: Representative Leek.
15
               REPRESENTATIVE LEEK: Thank you,
16
    Mr. Speaker.
17
               Yes. Recall on the prior maps that we did
18
     a functional analysis on CD 5.
19
               MR. SPEAKER: Representative Davis.
20
               REPRESENTATIVE DAVIS:
                                      Thank you,
21
    Mr. Speaker.
22
               So no analysis, again, just for clarity,
23
    has been performed on these maps -- on this map?
24
               MR. SPEAKER: Representative Leek.
25
               REPRESENTATIVE LEEK: Thank you,
```

```
Page 35
 1
     Mr. Speaker.
 2
                     On CD 4, our staff did a functional
 3
     analysis and confirmed that it does not perform.
 4
               MR. SPEAKER: Representative Davis.
 5
               REPRESENTATIVE DAVIS:
                                       Thank you,
 6
     Mr. Speaker.
 7
               In terms of compactness, have you looked at
     whether the Governor's version or the version where
 8
 9
     Districts 4 and 5 stack up on top of each other with
10
     the line going straight through Duvall, and would it
11
     be better on compactness?
12
               MR. SPEAKER: Representative Leek.
13
               REPRESENTATIVE LEEK: Thank you,
14
     Mr. Speaker.
15
               I'm not sure I understand that question.
16
     Can you rephrase it?
17
               MR. SPEAKER: Representative Davis.
18
               REPRESENTATIVE DAVIS: I would.
                                                 And
19
     looking at the Governor's versions of the map, the
20
     version where CD 4 and CD 5 are stacked on top of
21
     each other with the line going straight through,
22
     would it be a difference if we reconfigured that for
23
     compactness?
24
               MR. SPEAKER: Representative Leek.
25
               REPRESENTATIVE LEEK:
                                     Thank you,
```

```
Page 36
 1
     Mr. Speaker.
 2
               We can't do that hypothetically, so we
 3
     would have to see an exact configuration. Remember,
 4
     each district will result in a unique compactness
 5
     score.
 6
               MR. SPEAKER: Representative Davis.
 7
               REPRESENTATIVE DAVIS:
                                      Thank you,
 8
     Mr. Speaker. I think this is my last question for
 9
     now.
               When we were -- when we charged the
10
11
     Governor's office with the ability to draw these
12
     constitutional maps using the constitutional
13
     criteria, do you have any idea of the hierarchy,
14
     because these are the Governor's maps, with the
15
     geographic boundaries? For example, did we say that
     it was more important to follow the major roads and
16
17
     highways as boundaries?
18
               MR. SPEAKER: Representative Leek.
19
               REPRESENTATIVE LEEK: Thank you,
20
     Mr. Speaker.
21
               I don't want to give the indication that
22
     I'm accepting your premise, but I can tell you what
23
     they told us yesterday in committee about the
24
     hierarchy. And they said they came in more in
25
     alliance with -- alignment with the House and
```

```
Page 37
     Senate's use of Tier 2 criteria than they had
 1
 2
     previously.
 3
               MR. SPEAKER: Representative Davis.
 4
               REPRESENTATIVE DAVIS: Thank you,
 5
     Mr. Speaker. And last question.
 6
               Because the Governor drew -- Governor's
 7
     office drew these maps, were these maps ever
 8
     presented to you or your team prior to being here
 9
     today or prior to being in the committee room
10
     yesterday?
11
               MR. SPEAKER: Representative Leek.
12
               REPRESENTATIVE LEEK: Thank you,
13
     Mr. Speaker.
               Yes. I believe, as has been indicated, I
14
15
     got a preview of the maps, the map that you are
16
     seeing today, the Governor's office explained those
17
     maps to me, to Chair Seroy (phonetic), and to Ms.
18
     Kelly. I think the Senate has also indicated that
19
     that same week, they got the same briefing on those
20
     maps, but it is the map that you see today without
21
     changes.
22
               MR. SPEAKER: Representative Willhite.
23
               REPRESENTATIVE WILLHITE: Thank you,
24
     Mr. Speaker. Would you recognize Representative
     Williams?
25
```

```
Page 38
 1
               MR. SPEAKER: Representative Williams,
 2
     you're recognized.
 3
               REPRESENTATIVE WILLIAMS: Thank you,
 4
     Mr. Speaker.
 5
               Chair Leek, when you spoke of the Tiers,
     you said we're using Tier 2 now instead of Tier 1.
 6
 7
     Could you tell why are we choosing to go to Tier 2
 8
     instead of Tier 1?
 9
               MR. SPEAKER: Representative Leek.
10
               REPRESENTATIVE LEEK: Thank you,
11
     Mr. Speaker.
12
               No.
                    I did not say that.
13
               MR. SPEAKER: Representative Williams.
14
               REPRESENTATIVE WILLIAMS: Are we using Tier
15
     2 now instead of Tier 1?
16
               MR. SPEAKER: Representative Leek.
17
               REPRESENTATIVE LEEK: Thank you,
18
    Mr. Speaker.
19
               No.
20
               MR. SPEAKER: Representative Williams.
21
               REPRESENTATIVE WILLIAMS: You spoke of
22
     unique compacts in each one of these districts. Can
23
     you tell me why?
24
               MR. SPEAKER: Representative Leek.
25
               REPRESENTATIVE LEEK: Thank you,
```

EXHIBIT 19

Li, Alvin (x2184)

From: Mohammad O. Jazil <mjazil@holtzmanvogel.com>

Sent: Tuesday, February 28, 2023 5:51 AM

To: Portorreal, Newton (x2854); Michael Beato; Zack Bennington; Gary V. Perko; Jason

Torchinsky; cam@consovoymccarthy.com; taylor@consovoymccarthy.com;

ashley.davis@dos.myflorida.com; McVay, Brad R.

Cc: Diskant, Gregory L. (x2710); Baker, H. Gregory (x2871); Li, Alvin (x2184);

~katelin@scsj.org; hmc@bedellfirm.com; MEL@bedellfirm.com

Subject: Re: Common Cause v. Byrd - Subpoena for Deposition - Adam Foltz

Caution: External Email!

Yes, that works for us.

Get Outlook for iOS

From: Portorreal, Newton (x2854) <nportorreal@pbwt.com>

Sent: Monday, February 27, 2023 8:59:52 PM

To: Mohammad O. Jazil <mjazil@holtzmanvogel.com>; Michael Beato <mbeato@HoltzmanVogel.com>; Zack Bennington <zbennington@HoltzmanVogel.com>; Gary V. Perko <gperko@HoltzmanVogel.com>; Jason Torchinsky <jtorchinsky@HoltzmanVogel.com>; cam@consovoymccarthy.com <cam@consovoymccarthy.com>; taylor@consovoymccarthy.com <taylor@consovoymccarthy.com>; ashley.davis@dos.myflorida.com <ashley.davis@dos.myflorida.com>; McVay, Brad R. <brackets.com>

Cc: Diskant, Gregory L. (x2710) <gldiskant@pbwt.com>; Baker, H. Gregory (x2871) <hbaker@pbwt.com>; Li, Alvin (x2184) <ali@pbwt.com>; ~katelin@scsj.org <katelin@scsj.org>; hmc@bedellfirm.com <hmc@bedellfirm.com>; MEL@bedellfirm.com <MEL@bedellfirm.com>

Subject: RE: Common Cause v. Byrd - Subpoena for Deposition - Adam Foltz

You don't often get email from nportorreal@pbwt.com. Learn why this is important

Mo,

Thank you for confirming. We can agree to stay the deposition in this case so long as the federal court's ruling on the parameters for Mr. Kelly's deposition will also govern Mr. Foltz's deposition. If that is acceptable, please let us know.

Best, Newton

Newton Portorreal, Jr. | Patterson Belknap Webb & Tyler LLP | T: 212.336.2854 | nportorreal@pbwt.com

From: Mohammad O. Jazil <mjazil@holtzmanvogel.com>

Sent: Monday, February 27, 2023 1:43 PM

To: Portorreal, Newton (x2854) <nportorreal@pbwt.com>; Michael Beato <mbeato@HoltzmanVogel.com>; Zack Bennington <zbennington@HoltzmanVogel.com>; Gary V. Perko <gperko@HoltzmanVogel.com>; Jason Torchinsky <jtorchinsky@HoltzmanVogel.com>; cam@consovoymccarthy.com; taylor@consovoymccarthy.com;

ashley.davis@dos.myflorida.com; McVay, Brad R. <brad.mcvay@dos.myflorida.com>

Cc: Diskant, Gregory L. (x2710) <gldiskant@pbwt.com>; Baker, H. Gregory (x2871) <hbaker@pbwt.com>; Li, Alvin

Case 4:22-cv-00109-AW-MAF Document 156-19 Filed 05/19/23 Page 3 of 4

(x2184) <ali@pbwt.com>; ~katelin@scsj.org <katelin@scsj.org>; hmc@bedellfirm.com; MEL@bedellfirm.com **Subject:** RE: Common Cause v. Byrd - Subpoena for Deposition - Adam Foltz

Caution: External Email!

Newton-

We'll be representing Mr. Foltz. As you know, Mr. Foltz served as an outside consultant for the Executive Office of Governor DeSantis. And, in the state court case, Mr. Foltz's deposition will be subject to the same limitations imposed by Judge Marsh's order for J. Alex Kelly.

Can we agree to stay Mr. Foltz's deposition until the three-judge federal court resolves the issues already raised concerning Mr. Kelly's deposition? This should save the parties time in re-briefing an issue that's already set for a resolution.

Thanks, Mo

From: Portorreal, Newton (x2854) < nportorreal@pbwt.com >

Sent: Thursday, February 23, 2023 12:12 PM

To: Mohammad O. Jazil <<u>mjazil@holtzmanvogel.com</u>>; Michael Beato <<u>mbeato@HoltzmanVogel.com</u>>; Zack Bennington <<u>zbennington@HoltzmanVogel.com</u>>; Gary V. Perko <<u>gperko@HoltzmanVogel.com</u>>; Jason Torchinsky <<u>itorchinsky@HoltzmanVogel.com</u>>; <u>cam@consovoymccarthy.com</u>; <u>taylor@consovoymccarthy.com</u>; <u>ashley.davis@dos.myflorida.com</u>; McVay, Brad R. <<u>brad.mcvay@dos.myflorida.com</u>>

Cc: Diskant, Gregory L. (x2710) <<u>gldiskant@pbwt.com</u>>; Baker, H. Gregory (x2871) <<u>hbaker@pbwt.com</u>>; Li, Alvin (x2184) <<u>ali@pbwt.com</u>>; <u>katelin@scsj.org</u> <<u>katelin@scsj.org</u>>; <u>hmc@bedellfirm.com</u>; <u>MEL@bedellfirm.com</u>

Subject: Common Cause v. Byrd - Subpoena for Deposition - Adam Foltz

You don't often get email from nportorreal@pbwt.com. Learn why this is important

Counsel:

Good afternoon. Do you represent non-party Adam Foltz in this litigation? If so, will you accept service of the attached subpoena for a deposition on his behalf? If not, please see the attached Notice and copy of the subpoena.

Very Truly Yours,

Newton Portorreal, Jr.

He | Him | His Associate

Patterson Belknap Webb & Tyler LLP 1133 Avenue of the Americas New York, NY 10036

T 212.336.2854

nportorreal@pbwt.com

Privileged/Confidential Information may be contained in this message. If you are not the addressee indicated in this message (or responsible for delivery of the message to such person), you may not copy or deliver this message to anyone. In such case, you should destroy this message and kindly notify the sender by reply email. Please advise immediately if you or your employer do not consent to receiving email messages of this kind.

Privileged/Confidential Information may be contained in this message. If you are not the addressee indicated in this message (or responsible for delivery of the message to such person), you may not copy or deliver this message to anyone. In such case, you should destroy this message and kindly notify the sender by reply email. Please advise immediately if you or your employer do not consent to receiving email messages of this kind.

EXHIBIT 20

Li, Alvin (x2184)

From: John Cycon <jcycon@HoltzmanVogel.com>

Sent: Friday, May 19, 2023 11:00 AM

To: Li, Alvin (x2184); Jason Torchinsky; Mohammad O. Jazil; Portorreal, Newton (x2854);

Michael Beato; Zack Bennington; Gary V. Perko; Cam Norris; Taylor Meehan;

ashley.davis@dos.myflorida.com; McVay, Brad R.; Zack Henson

Cc: Diskant, Gregory L. (x2710); Baker, H. Gregory (x2871); ~katelin@scsj.org;

HMC@bedellfirm.com; MEL@bedellfirm.com; Djang, Catherine (x2817)

Subject: Re: Common Cause v. Byrd - Rule 45 Notice of Subpoena

Caution: External Email!

Thanks. We agree.

Best, John

John Cycon
Of Counsel
Holtzman Vogel
Office: 540.341.8808
Mobile: 202.941.6621

jcycon@HoltzmanVogel.com // www.HoltzmanVogel.com

From: Li, Alvin (x2184) <ali@pbwt.com> Date: Friday, May 19, 2023 at 10:55 AM

To: John Cycon <jcycon@HoltzmanVogel.com>, Jason Torchinsky <jtorchinsky@HoltzmanVogel.com>, Mohammad O. Jazil <mjazil@holtzmanvogel.com>, Portorreal, Newton (x2854) <nportorreal@pbwt.com>, Michael Beato <mbeato@HoltzmanVogel.com>, Zack Bennington <zbennington@HoltzmanVogel.com>, Gary V. Perko <gperko@HoltzmanVogel.com>, Cam Norris <cam@consovoymccarthy.com>, Taylor Meehan <taylor@consovoymccarthy.com>, ashley.davis@dos.myflorida.com <ashley.davis@dos.myflorida.com>, McVay, Brad R. <bra>

Co: Diskant, Gregory L. (x2710) <gldiskant@pbwt.com>, Baker, H. Gregory (x2871) <hbaker@pbwt.com>, ~katelin@scsj.org <katelin@scsj.org>, HMC@bedellfirm.com <HMC@bedellfirm.com>, MEL@bedellfirm.com < MEL@bedellfirm.com>, Djang, Catherine (x2817) <cdjang@pbwt.com>

Subject: RE: Common Cause v. Byrd - Rule 45 Notice of Subpoena

Good morning John,

Yes. We will be providing proposed questions for Mr. Kelly and Mr. Bryan. We will also be providing proposed questions for Mr. Foltz, who we agreed will be governed by the same parameters as Mr. Kelly in the attached email.

Best regards,

Alvin

Alvin Li

Case 4:22-cv-00109-AW-MAF Document 156-20 Filed 05/19/23 Page 3 of 7

He | Him | His Associate

Patterson Belknap Webb & Tyler LLP

1133 Avenue of the Americas | New York, NY 10036

T: 212.336.2184

ali@pbwt.com | www.pbwt.com

From: John Cycon < jcycon@HoltzmanVogel.com>

Sent: Friday, May 19, 2023 10:49 AM

To: Jason Torchinsky <itorchinsky@HoltzmanVogel.com>; Li, Alvin (x2184) <ali@pbwt.com>; Mohammad O. Jazil

<mjazil@holtzmanvogel.com>; Portorreal, Newton (x2854) <nportorreal@pbwt.com>; Michael Beato

<mbeato@HoltzmanVogel.com>; Zack Bennington <zbennington@HoltzmanVogel.com>; Gary V. Perko

<gperko@HoltzmanVogel.com>; Cam Norris <cam@consovoymccarthy.com>; Taylor Meehan

<taylor@consovoymccarthy.com>; ashley.davis@dos.myflorida.com; McVay, Brad R.

<brad.mcvay@dos.myflorida.com>; Zack Henson <zhenson@HoltzmanVogel.com>

Cc: Diskant, Gregory L. (x2710) <gldiskant@pbwt.com>; Baker, H. Gregory (x2871) <hbaker@pbwt.com>;

~katelin@scsj.org <katelin@scsj.org>; HMC@bedellfirm.com; MEL@bedellfirm.com; Djang, Catherine (x2817)

<cdjang@pbwt.com>

Subject: Re: Common Cause v. Byrd - Rule 45 Notice of Subpoena

Caution: External Email!

Alvin,

To confirm, you'll be providing the proposed questions for Mr. Kelly and Mr. Bryan, correct?

Thanks, John

John Cycon
Of Counsel
Holtzman Vogel
Office: 540.341.8808
Mobile: 202.941.6621

jcycon@HoltzmanVogel.com // www.HoltzmanVogel.com

From: Jason Torchinsky < jtorchinsky@HoltzmanVogel.com>

Date: Friday, May 19, 2023 at 8:11 AM

To: Li, Alvin (x2184) <<u>ali@pbwt.com</u>>, Mohammad O. Jazil <<u>mjazil@holtzmanvogel.com</u>>, Portorreal, Newton

(x2854) <<u>nportorreal@pbwt.com</u>>, Michael Beato <<u>mbeato@HoltzmanVogel.com</u>>, Zack Bennington

<zbennington@HoltzmanVogel.com>, Gary V. Perko <gperko@HoltzmanVogel.com>, Cam Norris

<<u>cam@consovoymccarthy.com</u>>, Taylor Meehan <<u>taylor@consovoymccarthy.com</u>>,

ashley.davis@dos.myflorida.com <ashley.davis@dos.myflorida.com>, McVay, Brad R.

<brad.mcvay@dos.myflorida.com>, John Cycon <jcycon@HoltzmanVogel.com>, Zack Henson

<zhenson@HoltzmanVogel.com>

Cc: Diskant, Gregory L. (x2710) <<u>gldiskant@pbwt.com</u>>, Baker, H. Gregory (x2871) <<u>hbaker@pbwt.com</u>>, ~katelin@scsj.org <katelin@scsj.org>, HMC@bedellfirm.com <HMC@bedellfirm.com>, MEL@bedellfirm.com

Case 4:22-cv-00109-AW-MAF Document 156-20 Filed 05/19/23 Page 4 of 7

<MEL@bedellfirm.com>, Djang, Catherine (x2817) <cdjang@pbwt.com>

Subject: Re: Common Cause v. Byrd - Rule 45 Notice of Subpoena

Alvin,

Mo is on trial this morning as he has been nearly all week. I request that you give him a chance to review and respond.

Thanks Jason

Get Outlook for iOS

Jason Torchinsky

Partner

Holtzman VogelOffice: 202.737.8808
Mobile: 202.302.6768

jtorchinsky@HoltzmanVogel.com // www.HoltzmanVogel.com

From: Li, Alvin (x2184) <<u>ali@pbwt.com</u>> Sent: Friday, May 19, 2023 8:07:45 AM

To: Mohammad O. Jazil <mjazil@holtzmanvogel.com>; Portorreal, Newton (x2854) <nportorreal@pbwt.com>; Michael

Beato < <u>mbeato@HoltzmanVogel.com</u>>; Zack Bennington < <u>zbennington@HoltzmanVogel.com</u>>; Gary V. Perko

<gperko@HoltzmanVogel.com>; Jason Torchinsky < itorchinsky@HoltzmanVogel.com>; Cam Norris

<<u>cam@consovoymccarthy.com</u>>; Taylor Meehan <<u>taylor@consovoymccarthy.com</u>>; <u>ashley.davis@dos.myflorida.com</u>

<ashley.davis@dos.myflorida.com>; McVay, Brad R. <brad.mcvay@dos.myflorida.com>; John Cycon

<jcycon@HoltzmanVogel.com>; Zack Henson <zhenson@HoltzmanVogel.com>

Cc: Diskant, Gregory L. (x2710) <<u>gldiskant@pbwt.com</u>>; Baker, H. Gregory (x2871) <<u>hbaker@pbwt.com</u>>;

~katelin@scsj.org <katelin@scsj.org>; HMC@bedellfirm.com <HMC@bedellfirm.com>; MEL@bedellfirm.com

< MEL@bedellfirm.com >; Djang, Catherine (x2817) < cdjang@pbwt.com >

Subject: RE: Common Cause v. Byrd - Rule 45 Notice of Subpoena

Good morning Mo,

Just bumping this up again to get confirmation, in writing, before our filings this morning.

Best regards,

Alvin

Alvin Li

He | Him | His Associate

Patterson Belknap Webb & Tyler LLP

1133 Avenue of the Americas | New York, NY 10036

T: 212.336.2184

ali@pbwt.com | www.pbwt.com

From: Li, Alvin (x2184)

Sent: Thursday, May 18, 2023 5:56 PM

To: Mohammad O. Jazil <<u>mjazil@holtzmanvogel.com</u>>; Portorreal, Newton (x2854) <<u>nportorreal@pbwt.com</u>>; Michael

Beato < <u>mbeato@HoltzmanVogel.com</u>>; Zack Bennington < <u>zbennington@HoltzmanVogel.com</u>>; Gary V. Perko

Case 4:22-cv-00109-AW-MAF Document 156-20 Filed 05/19/23 Page 5 of 7

<gperko@HoltzmanVogel.com>; Jason Torchinsky <jtorchinsky@HoltzmanVogel.com>; Cam Norris

<cam@consovoymccarthy.com>; Taylor Meehan <taylor@consovoymccarthy.com>; ashley.davis@dos.myflorida.com;

McVay, Brad R. <<u>brad.mcvay@dos.myflorida.com</u>>; John Cycon <<u>jcycon@HoltzmanVogel.com</u>>; Zack Henson <<u>zhenson@HoltzmanVogel.com</u>>

Cc: Diskant, Gregory L. (x2710) <<u>gldiskant@pbwt.com</u>>; Baker, H. Gregory (x2871) <<u>hbaker@pbwt.com</u>>; <u>~katelin@scsj.org</u> <<u>katelin@scsj.org</u>>; <u>HMC@bedellfirm.com</u>; <u>MEL@bedellfirm.com</u>; Djang, Catherine (x2817) <cdjang@pbwt.com>

Subject: RE: Common Cause v. Byrd - Rule 45 Notice of Subpoena

Good afternoon Mo,

I just wanted to confirm in writing that—consistent with a conversation that I had with John Cycon a few weeks ago—we agreed that (1) the parameters for Mr. Kelly's deposition will also govern Mr. Bryan's deposition and that (2) we would wait for the Court's ruling on Mr. Kelly's deposition before taking Mr. Bryan's deposition.

Best regards,

Alvin

Alvin Li

He | Him | His Associate

Patterson Belknap Webb & Tyler LLP

1133 Avenue of the Americas | New York, NY 10036

T: 212.336.2184

ali@pbwt.com | www.pbwt.com

From: Mohammad O. Jazil <mjazil@holtzmanvogel.com>

Sent: Saturday, April 29, 2023 4:27 PM

To: Portorreal, Newton (x2854) <<u>nportorreal@pbwt.com</u>>; Michael Beato <<u>mbeato@HoltzmanVogel.com</u>>; Zack Bennington <<u>zbennington@HoltzmanVogel.com</u>>; Gary V. Perko <<u>gperko@HoltzmanVogel.com</u>>; Jason Torchinsky <<u>itorchinsky@HoltzmanVogel.com</u>>; Cam Norris <<u>cam@consovoymccarthy.com</u>>; Taylor Meehan

<taylor@consovoymccarthy.com>; ashley.davis@dos.myflorida.com; McVay, Brad R.
brad.mcvay@dos.myflorida.com>

Cc: Diskant, Gregory L. (x2710) <<u>gldiskant@pbwt.com</u>>; Baker, H. Gregory (x2871) <<u>hbaker@pbwt.com</u>>;

<u>~katelin@scsj.org</u> <<u>katelin@scsj.org</u>>; Li, Alvin (x2184) <<u>ali@pbwt.com</u>>; <u>HMC@bedellfirm.com</u>; <u>MEL@bedellfirm.com</u>;

Djang, Catherine (x2817) < cdjang@pbwt.com>

Subject: RE: Common Cause v. Byrd - Rule 45 Notice of Subpoena

Caution: External Email!

Newton-

We'll be representing Mr. Bryan in this matter. Please let me know if you have time to discuss the subpoena directed at him sometime next week; a 15–30-minute conversation should be enough.

Thanks,

Мо



Mohammad O. Jazil

Partnei

Tallahassee,FL

- m 850.274.1690
- o 850.391.0503

email bio in

Holtzman Vogel

HOLTZMAN VOGEL BARAN TORCHINSKY & JOSEFIAK PLIC

DC • VA • FL • AZ holtzmanvogel.com





PRIVILEGED AND CONFIDENTIAL

This communication and any accompanying documents are confidential and privileged. They are intended for the sole use of the addressee. If you receive this transmission in error, you are advised that any disclosure, copying, distribution, or the taking of any action in reliance upon this communication is strictly prohibited. Moreover, any such disclosure shall not compromise or waive the attorney-client, accountant-client, or other privileges as to this communication or otherwise. If you have received this communication in error, please contact me at the above email address. Thank you.

DISCLAIMER

Any accounting, business or tax advice contained in this communication, including attachments and enclosures, is not intended as a thorough, in-depth analysis of specific issues, nor a substitute for a formal opinion, nor is it sufficient to avoid tax-related penalties. If desired, Holtzman Vogel Baran Torchinsky & Josefiak PLLC would be pleased to perform the requisite research and provide you with a detailed written analysis. Such an engagement may be the subject of a separate engagement letter that would define the scope and limits of the desired consultation services.

From: Portorreal, Newton (x2854) < <u>nportorreal@pbwt.com</u>>

Sent: Monday, April 17, 2023 11:23 AM

To: Mohammad O. Jazil <<u>mjazil@holtzmanvogel.com</u>>; Michael Beato <<u>mbeato@HoltzmanVogel.com</u>>; Zack Bennington <<u>zbennington@HoltzmanVogel.com</u>>; Gary V. Perko <<u>gperko@HoltzmanVogel.com</u>>; Jason Torchinsky <<u>itorchinsky@HoltzmanVogel.com</u>>; Cam Norris <<u>cam@consovoymccarthy.com</u>>; Taylor Meehan <<u>taylor@consovoymccarthy.com</u>>; <u>ashley.davis@dos.myflorida.com</u>; McVay, Brad R. <<u>brad.mcvay@dos.myflorida.com</u>>

Cc: Diskant, Gregory L. (x2710) <<u>gldiskant@pbwt.com</u>>; Baker, H. Gregory (x2871) <<u>hbaker@pbwt.com</u>>; ~katelin@scsj.org <katelin@scsj.org>; Li, Alvin (x2184) <ali@pbwt.com>; HMC@bedellfirm.com; MEL@bedellfirm.com;

Djang, Catherine (x2817) < cdjang@pbwt.com>

Subject: Common Cause v. Byrd - Rule 45 Notice of Subpoena

Counsel,

Please see the attached Notices and copies of subpoenas.

Very truly yours,

Newton Portorreal, Jr.

He | Him | His Associate

Patterson Belknap Webb & Tyler LLP 1133 Avenue of the Americas New York, NY 10036

T 212.336.2854

nportorreal@pbwt.com

Privileged/Confidential Information may be contained in this message. If you are not the addressee indicated in this message (or responsible for delivery of the message to such person), you may not copy or deliver this message to anyone. In such case, you should destroy this message and kindly notify the sender by reply email. Please advise immediately if you or your employer do not consent to receiving email messages of this kind.	
Privileged/Confidential Information may be contained in this message. If you are not the addressee indicated in this message (or responsible for delivery of the message to such person), you may not copy or deliver this message to anyone. In such case, you should destroy this message and kindly notify the sender by reply email. Please advise immediately if you or your employer do not consent to receiving email messages of this kind.	
Privileged/Confidential Information may be contained in this message. If you are not the addressee indicated in this message (or responsible for delivery of the message to such person), you may not copy or deliver this message to anyone. In such case, you should destroy this message and kindly notify the sender by reply email. Please advise immediately if you or your employer do not consent to receiving email messages of this kind.	