FILED
2023 Jun-30 PM 05:40
U.S. DISTRICT COURT
N.D. OF ALABAMA

## IN THE UNITED STATES DISTRICT COURT NORTHERN DISTRICT OF ALABAMA SOUTHERN DIVISION

JAMES THOMAS, et al.,

Plaintiffs,

VS.

JOHN H. MERRILL, et al.,

Defendants.

Case No.: 2:21-cy-01531-AMM

UNOPPOSED MOTION

# PLAINTIFFS' CONSENT MOTION TO FILE THIRD AMENDED COMPLAINT

Plaintiffs hereby file the attached third amended complaint pursuant to Federal Rule of Civil Procedure 15(a)(2) based upon the written consent of Defendants. The amendments primarily reflect Plaintiffs' decision to forego their constitutional challenges to five State Senate districts and eight State House districts, and the dismissal of one of the individual plaintiffs, James Thomas, who lives in districts Plaintiffs no longer challenge.

## DATED this 30th day of June 2023.

/s/ LaTisha Gotell Faulks
LaTisha Gotell Faulks (ASB-1279-163J)
AMERICAN CIVIL LIBERTIES
UNION OF ALABAMA
P.O. Box 6179
Montgomery, AL 36106-0179
(334) 265-2754
tgfaulks@aclualabama.org

## /s/ Deuel Ross

Deuel Ross\*
NAACP LEGAL DEFENSE &
EDUCATIONALFUND, INC.
700 14th Street N.W. Ste. 600
Washington, DC 20005
(202) 682-1300
dross@naacpldf.org

Leah Aden\*
Stuart Naifeh\*
Kathryn Sadasivan (ASB-517-E48T)
NAACP LEGAL DEFENSE & EDUCATIONAL FUND, INC.
40 Rector Street, 5th Floor
New York, NY 10006
(212) 965-2200
laden@naacpldf.org
snaifeh@naacpldf.org
ksadasivan@naacpldf.org

David Dunn\*
HOGAN LOVELLS US LLP
390 Madison Avenue
New York, NY 10017
(212) 918-3000

### Respectfully submitted,

/s/ Davin M. Rosborough
Davin M. Rosborough\*
Julie A. Ebenstein\*
Dayton Campbell-Harris\*
AMERICAN CIVIL LIBERTIES
UNION FOUNDATION
125 Broad St.
New York, NY 10004
(212) 549-2500
drosborough@aclu.org
jebenstein@aclu.org
dcampbell-harris@aclu.org

#### /s/ Sidney Jackson

Sidney Jackson (ASB-1462-K40W) Nicki Lawsen (ASB-2602-C00K) WIGGINS, CHILDS, PANTAZIS, FISHER & GOLDFARB 301 19th Street North Birmingham, AL 35203 (205) 314-0500 sjackson@wigginschilds.com nlawsen@wigginschilds.com

## /s/ Jack Genberg

Jack Genberg\*
SOUTHERN POVERTY LAW
CENTERPO Box 1287
Decatur, GA 30031
(404) 521-6700
jack.genberg@splcenter.org

Jessica L. Ellsworth\*
Shelita M. Stewart\*
HOGAN LOVELLS US LLP
555 Thirteenth Street, NW
Washington, DC 20004
(202) 637-5600

## david.dunn@hoganlovells.com

Blayne R. Thompson\*
HOGAN LOVELLS US LLP
609 Main St., Suite 4200
Houston, TX 77002
(713) 632-1400
blayne.thompson@hoganlovells.com

jessica.ellsworth@hoganlovells.com shelita.stewart@hoganlovells.com

Michael Turrill\*
Harmony R. Gbe\*
HOGAN LOVELLS US LLP
1999 Avenue of the Stars
Suite 1400
Los Angeles, CA 90067
(310) 785-4600
michael.turrill@hoganlovells.com
harmony.gbe@hoganlovells.com

## Attorneys for Plaintiffs

Anthony Ashton\*
Anna-Kathryn Barnes\*
NATIONAL ASSOCIATION FOR
THE ADVANCEMENT OF
COLORED PEOPLE(NAACP)
4805 Mount Hope Drive
Baltimore, MD 21215
(410) 580-5777
aashton@naacpnet.org
abarnes@naacpnet.org

Attorneys for Plaintiff Alabama State Conference of the NAACP

<sup>\*</sup>Admitted pro hac vice

## **CERTIFICATE OF SERVICE**

I hereby certify that I have electronically filed a copy of the foregoing with the Clerk of Court using the CM/ECF system which provides electronic notice of filing to all counsel of record.

This the 30th day of June, 2023.

/s/ Davin M. Rosborough

### IN THE UNITED STATES DISTRICT COURT NORTHERN DISTRICT OF ALABAMA SOUTHERN DIVISION

KHADIDAH STONE, LAQUISHA CHANDLER, EVAN MILLIGAN, GREATER BIRMINGHAM MINISTRIES, and the ALABAMA STATE CONFERENCE OF THE NAACP,

Plaintiffs,

VS.

WES ALLEN, in his official capacity as Secretary of State of Alabama, and JIM MCCLENDON and CHRIS PRINGLE, in their official capacities as Co-Chairs of the Alabama Permanent Legislative Committee on Reapportionment,

Defendants.

No. 2:21-cv-01531-AMM

#### THIRD AMENDED COMPLAINT

- 1. The State of Alabama carries a sordid record of using racial discrimination to maintain the political power of its white citizens. While Alabama's elected officials have made important changes over the past fifty years—mostly as a result of court orders or U.S. Department of Justice intervention—Defendants continue to run afoul of the law when it comes to redistricting, even after a three-judge court struck down 12 state legislative districts as unconstitutional racial gerrymanders in the last, 2010, redistricting cycle.
- 2. Despite deploying new tricks and tools to justify their actions during redistricting, Defendants cannot conceal their use of race as a predominant factor in drawing many state legislative districts. Those districts are not drawn in a way that is narrowly tailored to comply with

Section 2 of the Voting Rights Act ("VRA") or justified by any other compelling governmental interest.

- 3. Considering race in drawing district lines, including as a predominant factor, may be permissible and indeed necessary in many areas of Alabama to ensure compliance with Section 2 of the VRA, but that was not what Defendants carried out in this cycle. Rather, the challenged districts use race as a means to maintain power through the packing and cracking of Black voters in certain districts while paying lip service to non-discriminatory districting obligations by purporting to have ignored race in the initial draft maps and nominally and inconsequentially unpacking Black voters in some districts.
- 4. Behind this subterfuge, the challenged districts employ race as a primary tool in determining district lines. They do so without proper regard for what Section 2 actually requires—analyzing whether there is racially polarized voting in different localities and, if so, drawing effective districts for Black voters and other voters of color without unnecessarily diminishing their political influence in neighboring districts. Instead, Alabamians were prevented from participating in a secretive map drawing process, and at the eleventh hour, presented with racially gerrymandered maps.
- 5. The Legislature enacted Alabama Senate Districts 7, 18, 19, 20, 25, and 26 (enacted in SB1) (the "Challenged Senate Districts"), and State House Districts 52, 54, 55, 57, 58, 59, 60, 61, 62, 63, 70, 71, and 72 (enacted in HB2) (the "Challenged House Districts" and together with the Challenged Senate Districts, "the Challenged Districts"), using race as a predominant factor in a manner not narrowly tailored to comply with Section 2 of the VRA or any other compelling governmental interest. As a result, these districts violate the Fourteenth Amendment of the United States Constitution and must be enjoined.
  - 6. SB 1 also denies Black Alabamians an equal opportunity to participate in the

political process and elect candidates of choice in violation of Section 2 of the VRA by unnecessarily packing Black voters into State Senate District 26 in Montgomery while carving white residents out of the district and into District 25. The plan does so even though (1) votingage Black Alabamians ("BVAP")<sup>1</sup> are sufficiently numerous and geographically compact to be a majority of the voting-age population in an additional State Senate District in Montgomery; (2) the voting patterns of Black voters in these regions are politically cohesive; and (3) white voters in this region of Alabama vote sufficiently as a bloc to typically defeat the candidates preferred by Black voters.

- 7. Under the totality of the circumstances, including Alabama's current practices and ongoing history of racial discrimination in voting, the continuing effect of racial discrimination on Black people in areas like education, employment, and health, continuing racial appeals by political candidates, and the Legislature's lack of responsiveness to the Black community, SB 1 prevents Black voters from participating equally in the political process and electing candidates of choice.
- 8. Accordingly, SB 1 violates Section 2 of the VRA and must be enjoined in favor of a remedial plan that completely cures the illegal vote dilution by including an additional State Senate district in Montgomery where Black voters have a fair opportunity to elect candidates of their choosing.

#### **JURISDICTION AND VENUE**

9. This Court has jurisdiction to hear this case under 28 U.S.C. §§ 1331, 1343, and

<sup>&</sup>lt;sup>1</sup> "African American" or "Black" includes Hispanic Black people and people who are "Any Part Black," i.e., persons who identify as Black or another race on the Census. The "Black Voting Age Population" includes all individuals who are 18 years of age or older and who identify as Any Part Black. In *Georgia v. Ashcroft*, 539 U.S. 461, 473 n.1 (2003), the U.S. Supreme Court declared that, where, as here, "the case involves an examination of only one minority group's effective exercise of the electoral franchise . . . it is proper to look at all individuals who identify themselves as black."

- 1357 because the matters in controversy arise under the Constitution and laws of the United States, as well as under 42 U.S.C. §§ 1983 and 1988.
- 10. The Court has jurisdiction to grant declaratory and injunctive relief under 28 U.S.C.§§ 2201 and 2202.
- 11. The Court has personal jurisdiction over the Defendants, who are all citizens of Alabama.
- 12. A three-judge panel is requested pursuant to 28 U.S.C. § 2284(a), as this action challenges "the constitutionality of the apportionment of congressional districts or the apportionment of any statewide legislative body."
- 13. Venue is proper in this Court under 28 U.S.C. § 1391(b) because a substantial part of the events giving rise to the claims occurred in this district and because at least one Defendant resides in this district and all Defendants are Alabama residents.

#### **PARTIES**

- 14. Plaintiff Laquisha (Que) Chandler is a registered voter who lives in Tuscaloosa, Alabama, in State House District 71. She is and will continue to be irreparably harmed by living and voting in unconstitutionally racially gerrymandered districts.
- 15. Plaintiff Khadidah Stone is a registered voter who lives in Montgomery, Alabama, in State Senate District 26. She is and will continue to be irreparably harmed by living and voting in an unconstitutionally racially gerrymandered district.
- 16. Plaintiff Evan Milligan is a registered voter who lives in Montgomery, Alabama, in State Senate District 26. He is and will continue to be irreparably harmed by living and voting in an unconstitutionally racially gerrymandered district.
- 17. Plaintiff Greater Birmingham Ministries ("GBM") was founded in 1969 in response to the challenges posed by the mid-twentieth century Civil Rights movement and its transformative

impact in Birmingham, Alabama, and across the United States. GBM seeks to address urgent human rights and social justice needs in the greater Birmingham area. GBM is a multi-faith, multi-racial, non-profit membership organization that provides emergency services to people in need and engages people to build a strong, supportive, engaged community and a more just society for all people.

- 18. GBM is dedicated to advancing social justice through political participation across Alabama. GBM actively opposes state laws, policies, and practices that result in the exclusion of vulnerable groups or individuals from the democratic process. Toward that end, GBM regularly communicates with its members and works to register, educate, and increase voter turnout and efficacy, particularly among Black, Latinx, and low-income people and people with disabilities.
- 19. GBM has around 5,000 individual members located primarily throughout the greater Birmingham, Alabama area. GBM also has members in other areas of Alabama including Mobile, Tuscaloosa, Montgomery, and Madison Counties. Many GBM members are Black, Latinx, and/or low-income registered voters and/or voters with disabilities. GBM has members who are registered voters and live in State Senate Districts 18, 19, 20, and 26, and State House Districts 52, 54, 55, 57, 58, 59, 60, 70, 71, and 72. If not enjoined, these members will be harmed by living and voting in unconstitutionally racially gerrymandered districts.
- 20. Plaintiff Alabama State Conference of the N.A.A.C.P. ("Alabama NAACP") is a state subsidiary of the National Association for the Advancement of Colored People, Inc. The Alabama NAACP is the oldest and one of the most significant civil rights organizations in Alabama, and it works to ensure the political, educational, social, and economic equality of African Americans and all other Americans. Two central goals of the Alabama NAACP are to eliminate racial discrimination in the democratic process, and to enforce federal laws and constitutional provisions securing voting rights. Toward those ends, the Alabama NAACP has participated in

lawsuits to protect the right to vote, regularly engages in efforts to register and educate African American voters, and encourages African Americans to engage in the political process by turning out to vote on Election Day.

- 21. The Alabama NAACP is a membership organization with approximately 5,000 members across the State, approximately 95% of whom identify as Black. It has members who are registered voters and live in each and every one of the challenged districts as well as in areas in Montgomery where the VRA compels the drawing of a new State Senate district where Black voters can elect a candidate of choice.
- 22. Plaintiffs Chandler, Stone, and Milligan will be collectively referred to as the "Individual Plaintiffs." Plaintiffs GBM and Alabama NAACP will be collectively referred to as the "Organizational Plaintiffs."
- 23. Defendant Wes Allen is sued in his official capacity as Alabama Secretary of State. As Secretary of State, Defendant Allen is the chief elections official in the State of Alabama. He must provide uniform guidance for election activities in the State and certify the elections of members to the Alabama Legislature and Congress. Ala. Code §§ 17-1-3, 17-12-21. Defendant Allen also has responsibility for certifying the names of primary and general election candidates for the State Legislature as well as issuing Certificates of Election following tabulation vote results. Ala. Code §§ 17-13-5(b), 17-9-3(b), 17-12-21.
- 24. Defendants Jim McClendon and Chris Pringle are sued in their official capacities as Co-Chairs of the Alabama Permanent Legislative Committee on Reapportionment ("the Committee") that was responsible for the 2021 maps challenged here. In that capacity, Defendants McClendon and Pringle prepared and developed redistricting plans for the State following the decennial census and presided over the meetings of the Committee. The Committee was tasked with making a "continuous study of the reapportionment problems in Alabama seeking solutions"

thereto" and reporting its investigations, findings, and recommendations to the Legislature as necessary for the "preparation and formulation" of redistricting plans for the Senate and House districts in the State of Alabama. Ala.Code §§ 29-2-51, 29-2-52. Defendants McClendon and Pringle led the drawing of the challenged districts. They will likely lead efforts to re-draw the districts to remedy their unconstitutionality if the Court orders the State to do so.

#### STATEMENT OF FACTS

25. On November 4, 2021, Governor Kay Ivey signed into law HB 2 and SB 1 of the 2021 Special Session of the Alabama Legislature which, respectively, redistricted the Alabama State House of Representatives districts and State Senate Districts for the next decade. Before turning to these enactments directly, some background is warranted.

#### Recent History of State Legislative Redistricting in Alabama

- 26. Alabama has "historically had difficulty with reapportionment." *Kelley v. Bennett*, 96 F. Supp. 2d 1301, 1308 (M.D. Ala. 2000), *rev'd on other grounds*, *Sinkfield v. Kelley*, 531 U.S. 28, 29 (2000). Prior to 1960, the Legislature failed to reapportion for 50 years—diluting the votes of residents of rapidly growing counties. As a result, Alabama's entire legislative apportionment scheme was struck down for violating the principle of One-Person-One-Vote. *Reynolds v. Sims*, 377 U.S. 533, 568 (1964).
- 27. Following *Reynolds* and the 1970 Census, the Legislature failed to redistrict and a three-judge federal court was forced to draw new district lines to protect voters' rights under the Fourteenth Amendment. *Sims v. Amos*, 336 F. Supp. 924, 940 (M.D. Ala. 1972).
- 28. In the 1980s, the United States Attorney General denied preclearance under Section 5 of the VRA to maps drawn by the Legislature to redistrict State House and Senate seats, finding the maps improperly retrogressive for Black voters, with specific examples cited in Jefferson County and the cities of Tuscaloosa and Mobile. *See* U.S. Dep't of Justice Ltr. to Ala. Attorney

General Graddick, May 6, 1982.<sup>2</sup> A three-judge panel allowed the 1982 elections to proceed under an interim plan. Id. at 238. The Legislature adopted a new plan in early 1983, which the court accepted. Burton v. Hobbie, 561 F. Supp. 1029, 1035 (M.D. Ala. 1983).

- 29. In the 1990s, the Legislature again failed to redistrict itself in an expeditious manner. By 1993, several plans were in circulation, but the Legislature had not yet agreed to one. Kelley v. Bennett, 96 F. Supp. 2d 1301, 1309 (M.D. Ala. 2000). The State eventually entered a consent decree to resolve a VRA lawsuit filed in state court on behalf of Black voters. *Id.* at 1308. That consent decree imposed a map that created several new majority-Black State House and Senate districts. *Id*.
- 30. In the 2000 cycle, for the first time in many decades, the Legislature adopted a state legislative plan, without court assistance, that survived legal challenges.
- 31. In the 2010 cycle, the Alabama Legislative Black Caucus and the Alabama Democratic Conference challenged state legislative districts as unconstitutional racial gerrymanders. After the district court initially rejected their claims, the Supreme Court of the United States reversed and remanded the case to a three-judge panel to allow plaintiffs to challenge individual districts as racial gerrymanders, rather than the statewide plan. Ala. Legislative Black Caucus v. Alabama, 575 U.S. 254, 262 (2015). On remand, the district court found that race was a predominant factor in the drawing of 14 of the 36 challenged districts. The court analyzed those districts under strict scrutiny and held that 12 were unconstitutional racial gerrymanders and enjoined their use in all future elections. Ala. Legislative Black Caucus v. Alabama, 231 F. Supp. 3d 1026, 1348–49 (M.D. Ala. 2017). Generally, districts did not survive strict scrutiny where the State offered insufficient evidence that they were narrowly tailored to comply with the Voting

 $<sup>^2\</sup> https://www.justice.gov/sites/default/files/crt/legacy/2014/05/30/AL-1520.pdf.$ 

Rights Act. Many of the unconstitutional districts instead had Black population shares far higher than necessary to enable Black voters to elect their candidates of choice. *Id*.

32. The Legislature adopted remedial plans that were signed into law by the Governor in May 2017 and were approved by the court for use in the 2018 and 2020 elections.

#### **Redistricting Criteria**

- 33. The Alabama Constitution requires the redrawing of State House of Representatives and Senate districts every decade based on the results of the decennial census. Ala. Const. Art. IX, §§ 198–200.
- 34. The Alabama Constitution sets the number of districts and requires that districts are contiguous and do not cross county lines except where otherwise necessary to comply with federal legal requirements. Ala. Const. Art. IX, §§ 198-200; see also Reynolds v. Sims, 377 U.S. 533 (1964). Where the whole-county proviso "can be applied without bringing about a conflict with federal constitutional requirements, the proviso remains operative." Sims v. Baggett, 247 F. Supp. 96, 101 (1965).
- 35. The specific requirement regarding county splits is important given the significant role counties play in the Alabama State Legislature. Alabama counties lack any direct grant of home rule power, meaning that they must work through the Legislature to enact many local laws and set many local policies. In practice, the legislative delegations from each county plays the primary role in the enactment of legislation for their respective counties, with other legislators generally deferring to the delegation's position on local laws and local issues.
- 36. On May 5, 2021, the Committee enacted guidelines for the current redistricting cycle. The guidelines represent that they are based on requirements under the U.S. Constitution, Alabama Constitution, and policies that "are embedded in the political values, traditions, customs, and usages of the State of Alabama."

- 37. The criteria for redistricting set by the Committee begin with requirements under the U.S. Constitution and federal law, including compliance with the one-person, one-vote requirement. The Committee instructed that legislative districts must be drawn to achieve "substantial equality of population," not exceeding an overall deviation range of plus or minus 5%, and must comply with Section 2 of the VRA, meaning that districts have "neither the purpose nor the effect of diluting minority voting strength." The Committee further stated that districts cannot be drawn "in a manner that subordinates race-neutral districting criteria to considerations of race, color, or membership in a language minority group, except that race, color, or membership in a language-minority group may predominate over race-neutral districting criteria to comply with Section 2 of the Voting Rights Act, provided there is a strong basis in evidence in support of such a race-based choice." Notably, this last criterion does not call for the Legislature to use race for Section 2 compliance in a narrowly tailored manner.
  - 38. Each district must also be "contiguous and reasonably compact," under the criteria.
  - 39. The criteria next require compliance with the Alabama Constitution, including that:
    - a. Districts are "drawn to reflect the democratic will of all the people concerning how their governments should be restructured;"
    - b. Districts are drawn based on total population except that voting-age population may be considered to comply with Section 2 of the VRA and other laws;
    - c. The number of Senate districts is set at 35 and House districts at 105;
    - d. All districts must be single-member districts; and
    - e. All districts must be contiguous with each other.
- 40. The criteria next require compliance with redistricting policies that are "embedded in the political values, traditions, customs, and usages of the State of Alabama . . . to the extent that they do not violate or subordinate the foregoing policies prescribed by the Constitution and laws of the United States and of the State of Alabama," including:

- a. Avoiding contests between incumbents where possible;
- b. Permitting contiguity by water but not point-to-point or long-lasso contiguity;
- c. Respect for "communities of interest, neighborhoods, and political subdivisions to the extent practicable," with a community of interest "defined as an area with recognized similarities of interests, including but not limited to ethnic, racial, economic, tribal, social, geographic, or historical identities;"
- d. Minimization of the number of counties in each district; and
- e. Preservation of the cores of existing districts.
- 41. The Committee did not provide an order of importance for each of the criteria, except that "equality of population among districts and compliance with the Voting Rights Act of 1965" take priority when they conflict with other criteria.

#### The 2021 Legislative Process for Redistricting

- 42. On August 12, 2021, the U.S. Census Bureau released the results of the 2020 Census. Alabama's population grew by 5.1% between 2010 and 2020. Alabama's current population identifies as 63.1% non-Hispanic white, 26.9% as any part Black, 5.3% as Hispanic or Latino, 2.3% as any part American Indian/Alaska Native, and 2% as any part Asian. Communities of color drove this population growth. The Black population grew by 3.5%, the Hispanic/Latino population grew by 42.3%, and the Asian-American population grew by 43.4%, while the white population shrunk by 1%. The population identifying as solely Native American shrank as well, while the proportion of Alabamians identifying as multi-racial tripled.
- 43. Once census data was released, the Committee, under the leadership of Defendants McClendon and Pringle, began to develop redistricting plans for State Senate and State House of Representatives districts. *See* Ala. Code § 29-2-50(2).
- 44. The Committee consists of members of both the State House and Senate, with the Speaker of the House appointing one House member from each of the seven congressional districts

and four additional House members and the Lieutenant Governor appointing one Senator from each of the seven congressional districts and four additional Senators. *See* Ala. Code § 29-2-51(c). The 2021 Committee includes 21 members—15 of whom are white and six of whom are Black.<sup>2</sup>

- 45. All Committee meetings must be open to the public, and the Committee must provide a "[r]easonable opportunity" for members of the public to give comments and input regarding redistricting.
- 46. Between September 1 and 16, 2021, well before the Committee released any draft maps or proposals, the Legislative Reapportionment Office held 28 public hearings across the State. All but one hearing—held at 6:00 pm at the Statehouse in Montgomery—were held between the normal workday hours of 9:00 a.m. to 5:00 p.m.
- 47. Although Committee Co-Chair Sen. Jim McClendon said that the public hearings served "to try to give the opportunity for any citizen to have input into the process," before the public hearings even began, he told the press that the new maps would not cause "any surprises for the candidates or for the voters," suggesting that the contours of the maps had already been decided and that the public input process was, at best, a formality rather than a meaningful opportunity for public input.

<sup>&</sup>lt;sup>2</sup> Ala. Legis., *Permanent Legislative Committee on Reapportionment*, http://www.legislature.state.al.us/aliswww/ISD/JointIntCommResults.aspx?OID\_COMM=1300 &COMMITTEE=PERMANENT%20LEGISLATIVE%20COMMITTEE%20ON%20REAPPO RTIONMENT (last visited Nov. 13, 2021). An additional Republican committee member left the Legislature in July 2021. *See* Eddie Burkhalter, *Governor appoints Rep. Bill Poole as state finance director*, Ala. Pol. Rep. (July 16, 2021),

https://www.alreporter.com/2021/07/16/governor-appoints-rep-bill-poole-as-state-finance-director/.

- 48. On October 19, 2021, Plaintiffs Alabama NAACP and Greater Birmingham Ministries, along with other advocacy organizations, sent a letter to the Committee reminding them of their obligations under Section 2 and the Constitution, highlighting the Committee's obligation to conduct a racial-polarization analysis, and sharing that based on the organizations' own racial-polarization analyses, voting continues to be highly polarized but that districts packed with high Black voting age populations are not necessary for Black voters to have an influence in elections.<sup>4</sup>
- 49. Governor Ivey called a Special Legislative Session on redistricting in Alabama to begin on October 28, 2021.
- 50. On October 26, 2021, the Committee held its first public meeting of this redistricting cycle. The maps proposed by the Committee were not available to the public until the day before—October 25, 2021— long after the last of the public redistricting hearings. A member of the Committee, Rep. Chris England, published the proposed maps on Twitter. Upon information and belief, the Committee itself did not release the maps to the public until the day of the Committee meeting and many Committee members did not see the full proposed maps beyond their own districts and those surrounding until the day before the meeting. Beyond the Committee, the Committee Co-Chairs and their staff met with each incumbent legislator or their staff in person or online and individual legislators only viewed and provided feedback on draft maps of their districts, not maps of the entire state.

<sup>&</sup>lt;sup>3</sup> Mike Cason, *Alabama lawmakers begin task of drawing new political districts*, AL.com (Aug. 31, 2021), https://www.al.com/news/2021/08/alabama-lawmakers-begin-task-of-drawing-new-political-districts.html.

<sup>&</sup>lt;sup>4</sup> October 19, 2021 Letter to Committee, https://www.naacpldf.org/wp-content/uploads/Letter-to-AL-Reapportionment-Committee-20211019-1-1.pdf (last visited Nov. 13, 2021).

- 51. The Co-Chairs asserted that the Committee's lawyer, Dorman Walker, reviewed the maps and determined that they all complied with Section 2 and the Fourteenth Amendment to the U.S. Constitution, but did not explain what analysis had been undertaken to reach that conclusion. Mr. Walker has been the Committee's lawyer for 25 years, including when a federal court held that 12 districts were unconstitutional racial gerrymanders. Sen. McClendon explained that Mr. Walker told him that racial-polarization analysis was only done—by an unnamed consultant in Georgia—for certain state legislative districts where "it looked like there might possibly be a racial issue," rather than analyzing every district. Sen. McClendon did not elaborate on any criteria used to determine which of the districts were sufficiently "questionable" to require racial-polarization analysis. No such analysis was provided to Committee members before or during the meeting. Committee members only received demographic and population data for each district, and neither Mr. Walker nor the Georgia consultant attended the Committee meeting.
- 52. Rep. Laura Hall moved to postpone any vote on the proposed maps until the Committee members and the public had time to review the maps and accompanying racial-polarization analysis. That motion failed along racial lines.
- 53. It is illustrative that no racial-polarization analysis was conducted for Congressional District 7—the single majority-minority congressional district in the state. Defendant Pringle told the Committee that Mr. Walker said that such analysis was unnecessary because the district has a Black voting age population ("BVAP") of around 54%, but did not explain the significance of that number, and when Rep. England asked Sen. McClendon to explain the relationship between a BVAP of 54% and the actual or potential results of a racial-polarization study, Defendant McClendon replied, "I got no clue."
- 54. Some Committee members expressed concern that the maps applied the whole-county proviso selectively, along racial lines, creating an extreme number of county splits in

<sup>&</sup>lt;sup>5</sup> Chris England (@RepEngland70), Twitter (Oct. 25, 2021, 12:30 p.m.), https://twitter.com/RepEngland70/status/1452674045804167169.

majority-minority Jefferson County and in Tuscaloosa County, which is now approximately 40% people of color. Rep. England suggested that larger metropolitan areas—where the largest number of Black Alabamians and Alabamians of color reside—were being divided to dilute the voices of the residents of those counties. He made the point that House District 72, for example, reaches from Bibb County through Hale and Greene Counties, and then not just into Tuscaloosa County, but well into the predominantly Black west side of the city of Tuscaloosa. Those Black residents would be represented by a member who lives an hour and a half away, unlike the predominantly white districts around Tuscaloosa.

- of Tuscaloosa to the point where it's very difficult to say" that people who live inside the city limits have as much influence as people that live outside them. Rep. England explained that it appeared that in areas with significant percentages of people of color, "you dove into cities just to capture [] the Black population and to pack them into districts... to make sure that their influence[] does not spread outside to potentially impact an election . . . ." He then requested racial-polarization studies for the House districts around Tuscaloosa and to see the results of the studies done on any other districts in the State. Upon information and belief, these studies still have not been released.
- 56. In the end, the House and Senate maps were passed out of Committee along racial lines, with all 15 white members voting in favor and all 6 Black members opposed.
- 57. On October 28, 2021, the Alabama House of Representatives and the Senate convened in a special session dedicated to redistricting.
- 58. The Senate first took up the State Senate and Board of Education maps while the House considered the State House and congressional maps.

- 59. On October 29, the Senate General Fund and Appropriations Committee reviewed the State Senate map.
- 60. Defendant McClendon specified that the Senate map had a maximum deviation of plus or minus 5%. Although the map drawers "tr[ied] to respect counties," the map contained 19 county splits.
- 61. Senator Singleton asked Sen. McClendon why seven senators represented a single county—Jefferson County. Defendant McClendon replied that "that's more of the rule than the exception," particularly in high population areas. Senator McClendon explained that the map drawers made these splits to obtain "the necessary votes to get this bill passed." Sen. McClendon did not disagree when Sen. Singleton clarified that the county splits were not "about whether or not we legally need to do this or not," but more about getting enough votes. After less than five minutes of consideration, the Committee gave the State Senate map a favorable report.
- 62. The House State Government Committee reviewed the State House and congressional maps at the same time. Multiple times throughout the Committee meeting, Rep. Pringle noted that he had not seen full plans from outside groups, including the Alabama NAACP and Greater Birmingham Ministries. Defendant Pringle stated that he was "running analysis" on maps from outside groups but did not specify when that analysis would be complete.
- 63. Rep. Grimsley inquired whether the map split up precincts. Although Rep. Pringle stated that he did not draw Rep. Grimsley's district "along racial lines," Rep. Grimsley equated the precincts included with racial lines. When Rep. Grimsley asked Rep. Pringle to fix the issue of splitting precincts across racial lines, Rep. Pringle moved on to another questioner.
- 64. Defendant Pringle also asserted that when the maps were drawn, "they were race neutral." "There was no race up on the screen." "Race was not in the equation." Yet he also

responded to a question from a voter about packing and cracking the Black community by explaining the Committee's obligation under the VRA to ensure that they neither "intentionally or unintentionally diminish the ability of a protected class of minority citizens from electing or defeating the candidate of their choosing." Rep. Pringle also noted a difference between political and racial gerrymandering, which he considered "a totally different subject," and when the voter replied that he did not see the difference between parties and race in this context, Rep. Pringle told the voter that "[t]his is like peeling an onion" and that his time for questioning had expired.

- 65. Rep. Hollis asked Rep. Pringle to explain how the State Government Committee took up the bill after the Reapportionment Committee voted it out the previous day. Specifically, Rep. Hollis explained that "a lot of people in the public" would not know how to access the maps, which were only put online a day before.
- 66. Evan Milligan asked Defendant Pringle whether the Reapportionment Committee conducted racial polarization studies on any of the maps. Rep. Pringle replied that such studies were conducted on "some of the districts that we were concerned about," but that they "were still working on it." Mr. Milligan asked Rep. Pringle for a timeline of these analyses. Again, Rep. Pringle offered no detail. "We're working on it," he said. Mr. Milligan suggested that the Committee lacked the necessary data to determine whether either State Legislative map violated federal law. Defendant Pringle did not reply.
- 67. Without having any public racial polarization analyses, the Committee gave the State House map a favorable report.
- 68. On November 1, the full Senate considered the State Senate map. Throughout the floor debate, Defendant McClendon emphasized that a primary concern in drawing the maps was whether the Senate would pass them. He maintained the importance of drawing a passable map

even when another senator suggested that the Supreme Court might hold that the maps are unconstitutional.

- 69. Sen. Smitherman told Sen. McClendon that he had not received a copy of the proposed Senate map, or even a map of his district. He asked that everyone be given copies of the map so they "can understand just what [they're] voting for." He specifically requested a map with street- or precinct-level data as opposed to a map of counties with only the senators' names on them.
- 70. Sen. Smitherman again questioned why Jefferson County has seven senators when, population-wise, it should only have 4.7. He noted that the Senate map did not reduce the number of splits in Jefferson County even though the map reduced the number of splits in multiple other counties. Sen. Singleton echoed the concern over "unnecessary splits" in Jefferson County. The Senate nonetheless passed the State Senate map.
  - 71. Meanwhile, the full House of Representatives debated the State House map.
- 72. Rep. Mary Moore discussed how Jefferson County was districted in a manner that split communities of interest. As a result, voters in some districts have "little, if anything, in common." Rep. England asked Rep. Pringle what the primary objective was that he had in drawing the maps. "To comply with the Committee Guidelines," Rep. Pringle replied. Rep. England asked Rep. Pringle, "when it matters the most, constitutional principles override political ones. Would you say that's correct?" Rep. Pringle responded that he is "not an attorney" so he could not answer the question.
- 73. The House adopted a substitute State House map sponsored by Defendant Pringle, which made very minor changes to the original map. The House passed the State House map, as substituted, 68-35.

- 74. The next day, the House State Government Committee considered the State Senate map already passed by the Senate.
- 75. Multiple voters raised that the Reapportionment Committee had not conducted sufficient racial-polarization analyses, did not draw enough majority-minority districts, and split up communities of interest.
- 76. One voter criticized the public-hearing process. She noted that 27 out of 28 public hearings were held during work hours. "Many hearings were closed within minutes of starting." The last hearing, for example, lasted only four minutes and 40 seconds. It closed while people were still typing out their questions.
- 77. Regardless, the State Government Committee gave the Senate bill a favorable report.
- 78. The full Senate considered the State House map the next day. Defendant McClendon presented the map to the Senate. He claimed that racial data "was removed from the screen" when the districts were initially drawn with "race blindness" in mind, but did not address how race was ultimately considered for VRA-compliance or otherwise before being finalized. Sen. Singleton highlighted that Rep. Pringle made changes to the map after the Reapportionment Committee approved it. He found it "pretty disturbing" that Rep. Pringle made the changes without consulting the Committee and that Sen. McClendon could not explain what the changes were.
- 79. Sen. McClendon requested that the Senate not "get involved" in the House's business. He added that the Senate previously has voted on maps and proposals "with not a lot of detail" and that "nobody has seen before, except maybe one person or two people."
- 80. The Senate carried over debate on the State House map until November 3. After approving the congressional map, the Senate approved the House map by a vote of 25-7.

- 81. Meanwhile, the full House of Representatives approved the State Senate map 76-26-1 with essentially no debate.
- 82. Governor Ivey signed the State House and Senate maps into law on November 4, 2021.

Eleven State Senate Districts and Twenty-One State House Districts are Racially Gerrymandered in violation of the Fourteenth Amendment to the U.S. Constitution

State Senate Districts 7, 18–20, and 25–26 are Racially Gerrymandered.

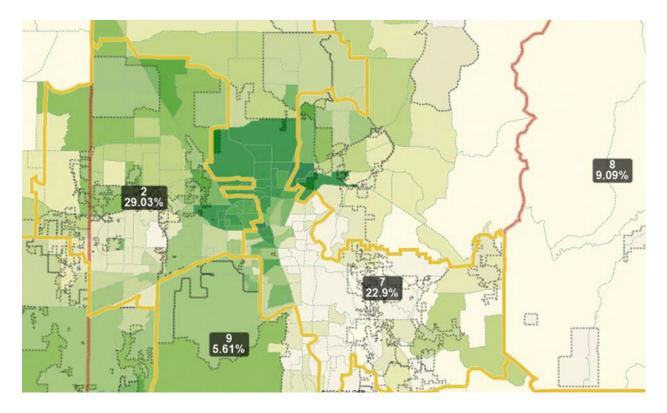
83. The Challenged Senate Districts, which are clustered in and around the State's largest cities and largest concentrations of Black voters, reflect the use of race as a predominant redistricting factor, packing voters in a manner not justified by the VRA or cracking communities to prevent voters of color from electing candidates of choice.

State Senate District 7

- 84. Race was the predominant factor in drawing State Senate District 7 in the Huntsville/Madison County area, but it was not employed in a narrowly tailored manner to advance compliance with Section 2 of the VRA or any other compelling governmental interest. District 7 begins in the Northwest portion of Madison County along the Tennessee border to the north and Limestone County to the west, and then becomes much narrower, snaking south to capture some of the center of the city of Huntsville, splitting the City of Huntsville and the Black community there into three parts, and then running east all the way to the border of Jackson County.
- 85. Other indicators further establish race as the predominant factor in drawing Senate District 7. For one, the district is among the least compact in the Senate, consistent with its highly irregular shape. Moreover, by cutting through the Black community and splitting communities of interest and then taking a sharp eastern turn to capture heavily white communities rather than more

racially diverse communities in Huntsville, the lines themselves indicate that race is the reason for the unusual shape of District 7 above and beyond any other factors.

86. The figure below reveals how District 7 surgically carves out some but not all of the Black population of central and north Huntsville, splitting the other parts of those communities into Districts 2 and 8.6



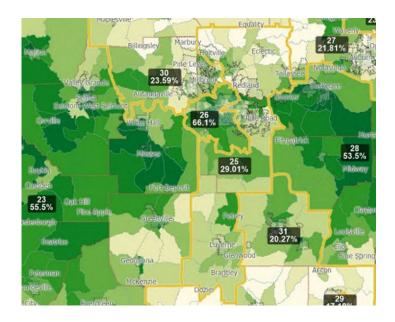
87. No compelling governmental interest, including compliance with Section 2 of the VRA, justifies the use of race to crack Black voters among three districts and impair such voters from having a meaningful chance at electing candidates of choice. Indeed, District 7 appears to violate the principles the Committee bound itself to by splitting a community of interest in the center of Huntsville. Had the Committee followed its own districting principles and prioritized race only

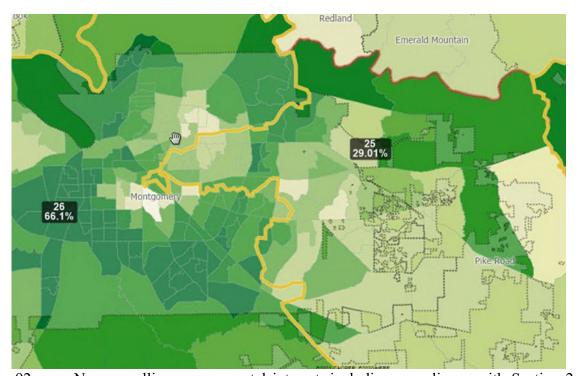
<sup>&</sup>lt;sup>6</sup> In this and other figures, district lines appear in yellow, county lines in red, and municipalities in dotted lines. Green shading indicates the concentration of the Black voting age population, with darker areas indicating a higher BVAP percentage. District numbers appear in black boxes, with the number below the district number showing BVAP for that district.

In a narrowly tailored manner to consider VRA compliance, Black voters could form an effective plurality, if not majority, in Huntsville. Yet the irregular lines drawn for District 7 appeardesigned to prevent that very possibility.

State Senate Districts 25 and 26

- 88. Race was the predominant factor in drawing both State Senate Districts 25 and 26, and it was not employed in a narrowly tailored manner to advance compliance with Section 2 of the VRA or any other compelling governmental interest.
- 89. District 25 stretches from the northern edge of Elmore County down to the southern edge of Crenshaw County. Instead of following the county line, District 25 splits away from the southwest border of Elmore County, leaving the remaining portion of the County in another district. Along its path, it picks up the eastern and southern parts of Montgomery County. Its shapebecomes irregular in Montgomery, where a pronounced divot reaches in to capture white communities on the east side of the City of Montgomery; it becomes increasingly narrow as the district moves south through the city, then juts under District 26 before continuing south into Crenshaw. All but a few of its precincts are majority white and it has a BVAP of 29%. District 25is one of the least compact in the State.
- 90. District 26 includes much of the City of Montgomery except the portion that District 25 has carved out on the east side. District 26 has a BVAP of 66.1% and contains all but two of the City's precincts made up of a majority of Black residents.
- 91. The figures below reveal how these districts work together to pack Black voters into District 26 and draw white voters into neighboring District 25. The first figure shows a broaderview of the region; the second figure shows a closer view of the central juncture between Districts 25 and 26.





92. No compelling governmental interest, including compliance with Section 2 of the VRA, justifies the use of race to pack Black voters into one district and white voters into another, thereby diluting the voting power of Black voters in the Montgomery area. An effectiveness analysis—an examination that identifies whether and to what degree voting is racially polarized and analyzes based on votes for Black-preferred candidates and turnout percentages acrosselections

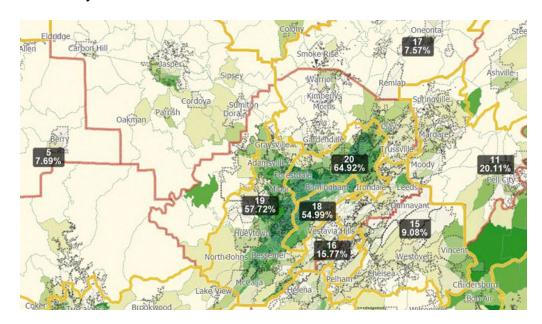
what percentage BVAP is required for Black voters to usually elect candidates of choicein that region—shows that District 26 is drawn with a BVAP that is more than 15% higher than necessary for Black voters to elect their candidates of choice.

State Senate Districts 18, 19, 20

- 93. Race was the predominant factor in drawing State Senate Districts 18, 19, and 20 in the Birmingham area, but it was not employed in a narrowly tailored manner to advance compliance with Section 2 of the VRA or any other compelling governmental interest.
- 94. District 20 has a BVAP of 63.8%, District 19 a BVAP of 65.7%, and District 18 a BVAP of 53.8%. These districts all capture the center, majority-Black core of Jefferson County and include all the majority-Black precincts in Jefferson County. All of the precincts in the four other districts in Jefferson County are majority-white and all four of those districts take in portions of other counties.
- 95. District 20 has only 2 majority-white precincts. District 19 is carefully drawn to avoid overwhelmingly white Vestavia Hills and Cahaba Heights. District 18 takes in all of the restof the majority-BVAP precincts in Jefferson County.
- 96. While some differences in racial composition between districts are expected due to segregated housing patterns, residential demographic differences cannot account for the stark racial disparities between the challenged Senate districts in Jefferson County and the other Senatedistricts in the county. Districts 18, 19, and 20 were designed to pack almost all of Jefferson County's Black precincts into three districts and so as to allow the creation of districts comprised of overwhelmingly white voters on the perimeters of the county which then necessarily need to cross county lines to include sufficient population. In turn, these majority-white districts pull in heavily white parts of neighboring counties. Given Alabama's lack of home rule, the effect of these district lines is that Jefferson County's State Senate delegation will likely be majority white, diluting the voice of Black voters and other voters

of color in Jefferson County's local affairs, eventhough the county as a whole is majority minority.

- 97. Jefferson County's ideal number of Senate districts based on its population is 4.7, a number that could be achieved with four districts lying entirely within the county and another that takes in part of another county. Drawn that way, it would be almost impossible to avoid havingthree out of five of the county's delegation elected from majority-minority districts. But instead, Jefferson has seven Senate districts, four of which are split across county lines, further emphasizing the departure from the Committee's declared districting principles in Jefferson County.
- 98. The figure below reveals how the three challenged districts draw in all of the Black population centers of the county, leaving the edges for majority-white precincts and allowing those other districts to cross county lines.



99. No compelling governmental interest, including compliance with Section 2 of the VRA, justifies the use of race to pack Black voters into District 18, 19, and 20. These districts are drawn at levels approximately 10-20% higher than necessary for Black voters to elect candidates of choice. This deliberate grouping of Black voters into the challenged districts in this proportion not narrowly tailored to comply with the VRA.

#### State House Districts 52, 54–55, 57–63, and 70–72 are Racially Gerrymandered.

100. The Challenged House Districts reflect the use of race as a predominant redistricting factor, packing voters in a manner not justified by the VRA or cracking communities to prevent voters of color from electing candidates of choice.

Districts 52, 54, 55, 57, 58, 59, 60

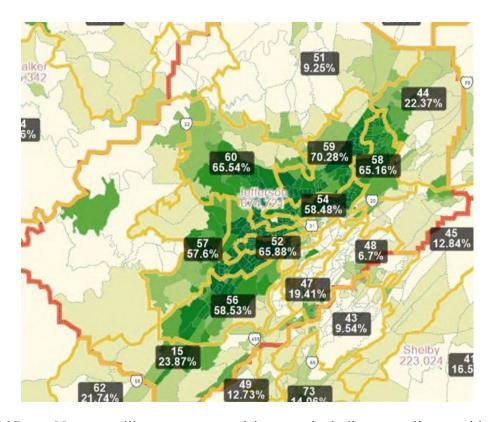
- 101. Race was the predominant factor in drawing State House Districts 52 and 54–55, and 57–60, and it was not employed in a narrowly tailored manner to advance compliance with Section 2 of the VRA or any other compelling governmental interest.
- All eight of these districts are located within Jefferson County and all have BVAP percentages above 55%, ranging from 55.5% up to 70.3%. Specifically, District 52 has a 65.9% BVAP, District 54 has a 55.5% BVAP, District 55 has a 60.7% BVAP, District 57 has a 57.6% BVAP, District 58 has a 65.2% BVAP, District 59 has a 70.3% BVAP, and District 60 has a 65.5% BVAP. A number of these districts have low compactness scores, especially Districts 52, 54, 55, 57, and 59.
- 103. These districts all stretch along the center, majority-Black core of Jefferson Countyby aligning on the same diagonal as the county's Black population and avoiding any population beyond the center core of the County. These eight districts capture <u>all</u> of the majority-Black

precincts in Jefferson County except one, despite the existence of nine other House districts in whole or in part within Jefferson County. Five of those nine other districts in Jefferson County besides the challenged districts include portions of other counties.

104. While some differences in racial composition between the districts are to be expected due to segregated housing patterns, residential demographic differences alone cannot account for the stark racial disparities between the challenged House districts in Jefferson Countyand the other districts in the county. Rather, Districts 52 and 54–55, and 57–60 were designed to pack almostall of Jefferson County's districts into these eight districts and thereby result in the creation of overwhelmingly white

districts on the perimeters of the county which then necessarily cross countylines. In turn, these white districts are drawn to include heavily white parts of neighboring countiesand dilute the voice of Black voters and other voters of color in majority-minority Jefferson County's local affairs.

- Moreover, Jefferson County's ideal number of House districts is 14.1 based on its population—potentially achieved by drawing fourteen districts entirely within the county and another that spills into another county. But instead, Jefferson has seventeen House districts in the County, five of which cross county lines, further emphasizing the departure from the Committee'sown districting principles at play for these districts. Given Alabama's lack of home rule, the effectof these district lines is that Jefferson County's State House delegation will likely be majority white, diluting the voice of Black voters and other voters of color in Jefferson County's local affairs, even though the county as a whole is majority minority. This practice disproportionately empowers the state's white, rural population at the expense of people of color living in urban areas.
- 106. The figure below reveals how these eight districts draw in all of the Blackpopulation centers of the county, leaving the edges of the county, which are majority-white, for majority-white districts and allowing those other districts to cross county lines.



107. No compelling governmental interest, including compliance with Section 2 of the VRA, justifies the use of race to pack Black voters into House Districts 52 and 54–55, 60. These districts are drawn at levels approximately 10-25% higher than necessary for Black voters to electrondidates of choice. This haphazard lumping of Black Alabamians into the challenged districts is not narrowly tailored to comply with the VRA.

House Districts 61, 62, 63, 70, 71, 72

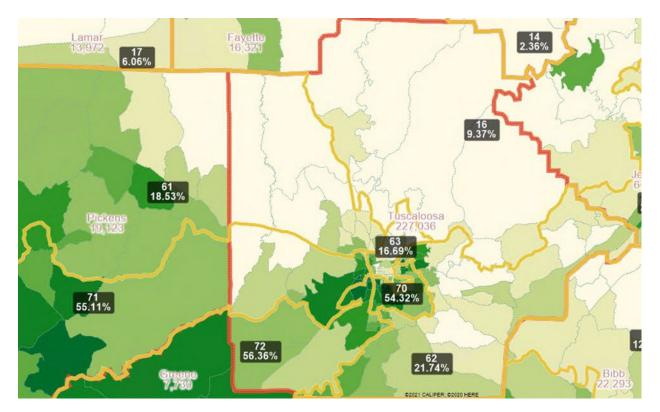
- 108. Race was the predominant factor in drawing State House Districts 61–63 and 70–72, and it was not employed in a narrowly tailored manner to advance compliance with Section 2of the VRA or any other compelling governmental interest.
- 109. These six districts all exist in whole or in part in Tuscaloosa County. Districts 63 and 70 exist mostly within the City of Tuscaloosa, with the former including the mostly white parts of the city and the latter including almost all majority-Black or majority-minority precincts.
  - 110. District 71 has a highly irregular, dragon-like shape. It pulls in part of Marengo

County. It runs along the Mississippi border to include all of 74%-Black Sumter County, then moves into Calhoun County and includes precincts with predominantly Black populations there. Finally, it turns east to include a few precincts with majority-white populations to get to TuscaloosaCounty, where it also includes precincts with majority-Black populations on the west side of Tuscaloosa. District 61 runs parallel to District 71 on its northern edge, starting at the Mississippiborder in Calhoun County, taking in a few majority-BVAP precincts near the state border, and then grabbing heavily white VAP areas of Calhoun County and northern Tuscaloosa County.

- Districts 62 and 72 share the southern portion of Tuscaloosa County, but are divided in ways that were plainly based on racial considerations. District 62 includes the southeastern portion of Tuscaloosa County and consists entirely of majority-white precincts except for one as it enters Holt and the City of Tuscaloosa on its eastern edge. District 72 consists of all of Greene and Hale Counties in the western Black Belt—at 80.5% and 56.6% BVAP, respectively—jutting out on its east side to encompass the parts of Bibb County that have the highest BVAP, and on itsnorthwest side, turning northeast into Tuscaloosa County to reach toward the City of Tuscaloosa and include more majority BVAP precincts.
- Districts 70, 71, and 72 unnecessarily pack Black Alabamians including by pullingin areas with predominantly Black populations in Tuscaloosa in unnecessary ways. District 70 has a BVAP of 54.3%, District 71 has a BVAP of 55.1%, and District 72 has a BVAP of 56.4%. Meanwhile, Districts 61, 62, and 63 are drawn to agglomerate the whiter parts of Tuscaloosa. District 61 has a BVAP of 18.5%, District 62 has a BVAP of 21.7%, and District 63 has a BVAP of 16.7%. Districts 61, 71, and 72 all create county splits, and Districts 62 and 71 are extremely non-compact.
- 113. Tuscaloosa County's ideal number of House districts based on its population is 4.74—which could be achieved by drawing four districts entirely within the county and another that spills into another county. Instead, Tuscaloosa has seven House districts in the County, four of which

cross into other counties, further emphasizing the departure from the Committee's own districting principles at play for these districts.

114. The figure below reveals the significant extent to which these six districts' bordersare determined primarily by racial demographics, particularly within Tuscaloosa County.



115. No compelling governmental interest, including compliance with Section 2 of the VRA, justifies the use of race to pack Black voters into House Districts 70–72 and white voters into Districts 61–63. Districts 70–72 are drawn at BVAP levels approximately 6-12% higher thannecessary for Black voters to elect candidates of choice. This haphazard lumping of Black voters into several districts while carving out white voters is not narrowly tailored to comply with the VRA.

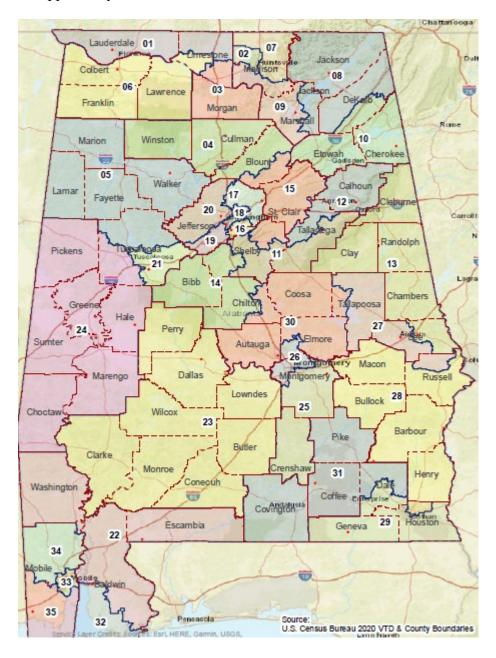
## The State's Failure to Create an Additional District in Which Black Voters Can Elect Candidates of their Choice in Montgomery Violates Section 2 of the Voting Rights Act

In order to establish liability under Section 2 of the Voting Rights Act, Plaintiffs must satisfy the three *Gingles* preconditions and demonstrate that "the totality of the circumstances results in an unequal opportunity for minority voters to participate in the political process and to elect representatives of their choosing as compared to other members of the electorate." *Ga. State Conf. of NAACP v. Fayette Cnty. Bd. of Comm'rs*, 775 F.3d 1336, 1342 (11th Cir. 2015) (citing *Thornburg v. Gingles*, 478 U.S. 30 (1986)).

## Gingles I: The Committee Could Have Drawn An Additional Majority-Black State Senate District with Reasonably Compact Black Populations in Accordance with Traditional Districting Principles.

- 117. Alabama's Black population is sufficiently large and geographically compact to constitute majorities of the voting age population in at least one additional Alabama State Senate district.
- 118. The enacted plan unnecessarily packs Black voters in Montgomery into District 26, and surgically extracts communities with higher percentages of white VAPs from the core of Montgomery into District 25. But per the demonstrative map below, District 25 can be redrawn in a reasonably compact manner in accordance with traditional districting principles such that it would have a BVAP of 51.59% while preserving District 26 as a majority-BVAP district with a BVAP of 51.65% and not eliminating any other majority-BVAP districts in the State.
- 119. The map below shows demonstrative District 25 as an additional, reasonably compact State Senate district comprised of a majority of Black voters. The map has permissible population deviations of no more than  $\pm 5\%$  for each district, splits fewer counties than the enacted plan, pairs no incumbents, has comparable compactness scores to the enacted plan, and satisfies other traditional redistricting criteria. Black voters in these districts are members of communities of interests with a

shared history, political beliefs, cultural values, and economic interests. Their history includes a shared legacy of achievement and discrimination, and shared goals for livable wages, quality healthcare, and greater economic opportunity.



Gingles II and III: Voting Remains Racially Polarized in Alabama Across the State, including in Montgomery, Such That Despite Cohesion Among Black Voters, the White Majority Consistently Votes as a Bloc to Defeat Black Voters' Candidates of Choice.

- 120. Voting is racially polarized across the state. "The surest indication of race- conscious politics is a pattern of racially polarized voting." *United States v. Marengo Cnty. Comm'n*, 731 F.2d 1546, 1567 (11th Cir. 1984).
- 121. Numerous federal courts in Alabama have found that the state's elections are racially polarized, including just this year and as agreed by the State's expert in that area. *See Milligan v. Merrill*, No. 2:21-CV-1291-AMM, 2022 WL 265001, at \*2 (N.D. Ala. Jan. 24, 2022), *aff'd sub nom. Allen v. Milligan*, 143 S. Ct. 1587 (2023); *see also Ala. State Conf. of NAACP v. Alabama*, No. 2:16-CV-731-WKW, 2020 WL 583803, at \*17 (M.D. Ala. Feb. 5, 2020) (accepting the undisputed statistical evidence proving the existence of racially polarized voting statewide); *United States v. McGregor*, 824 F. Supp. 2d 1339, 1345-46 & n.3 (M.D. Ala. 2011) (finding that voting is racially polarized across Alabama); *ALBC I*, 575 U.S. at 277 (noting the existence of racially polarized voting, politicians can predictably manipulate elections—either by drawing districts or setting an issue for a referendum—to minimize or cancel out minority voters' ability to elect their preferred candidates." *McGregor*, 824 F. Supp. 2d at 1346 (internal citation, quotation marks, and alterations omitted).
- There is a causal relationship between racial bloc voting and the state's history of racial discrimination. "Racial bloc voting by whites is attributable in part to past discrimination, and the past history of segregation and discrimination affects the choices of voters at the polls." *Brown v. Bd. of School Comm'rs of Mobile Cnty.*, 542 F. Supp. 1078, 1094 (S.D. Ala. 1982), *aff'd* 702 F.2d 1103 (11th Cir. 1983), *aff'd* 464 U.S. 1005 (1983).
- 123. Analysis of voting patterns in Montgomery County in state legislative elections, congressional elections, and elections for statewide office all show consistent patterns of white and

Black voters consistently voting as a bloc, with the former consistently defeating the latter's preferred candidates in districts without BVAP majorities.

- 124. For example, in Montgomery County, in statewide elections over the last decade, including for President, U.S. Senate, Governor, and other offices, at least 85% and usually over 90% of Black voters in Montgomery have consistently supported the same candidates, while white voters' support for those candidates consistently fell below 20%. In the 2018 state legislative elections, over 80% of Black voters supported Black candidate David Sadler for Senate District 25, while less than 20% of white voters supported him. Sadler was defeated by white and white-preferred candidate Will Barfoot in that election.
- 125. In races in the current majority-white SD 25, Black candidates and Black-favored candidates have never won election to the state Senate over the past decade-plus.
- 126. Voting in primary elections in Alabama is also racially polarized. That is, even when voters are choosing among candidates from the same party, race influences their vote. For example, in the 2008 Democratic presidential primary, Black people overwhelmingly voted for Barack Obama, whereas most white voters supported Hillary Clinton or other white candidates.

<u>The Totality of the Circumstances Demonstrate that SB 1 Prevents Black Voters in Alabama from Participating in the Political Process on Equal Terms and Electing Representatives of Choice.</u>

127. To undertake the totality-of-the-circumstances determination, courts use the nine factors drawn from a report of the Senate Judiciary Committee accompanying the 1982 amendments to the VRA, i.e., the "Senate Factors." *Ga. State Conf. of NAACP v. Fayette Cnty. Bd. of Comm'rs*, 775 F.3d 1336, 1342 (11th Cir. 2015). But courts are not limited to solely considering these factors,

<sup>&</sup>lt;sup>7</sup> Plaintiffs do not address Senate Factor 2 concerning racially polarized voting separately in this section, but rather rely on the evidence from the previous section supporting such a finding and the fact that racially polarized voting occurs even in partisan primary elections.

nor is there a requirement that "any particular number of factors be proved, or that a majority of them point one way or the other." *Id.* (internal citations and quotation marks omitted).

- 128. Although district courts must perform this totality-of-the-circumstances analysis, "it will be only the very unusual case in which the plaintiffs can establish the existence of the three *Gingles* factors but still have failed to establish a violation of § 2 under the totality of circumstances." *Id.* (citation omitted).
- 129. Under the totality of the circumstances, the failure to draw an additional majority-Black Senate District in Montgomery denies Black voters an equal opportunity to participate in the political process and elect candidates of choice.

Senate Factors 1 and 3: Alabama Has an Extensive and Ongoing History of Voting Discrimination and Has Used Voting Practices and Procedures That Enhance the Opportunity for Discrimination Against Black Voters.

- 130. In five of the six decennial redistricting cycles between 1960 and 2010, courts or the U.S. Department of Justice found that Alabama's congressional map or state legislative maps discriminated against Black voters in violation of the Constitution or the VRA.
- 131. Prior to 1960, the Legislature failed to reapportion for 50 years—diluting the votes of residents in rapidly expanding counties. As a result, Alabama's entire legislative apportionment scheme was struck down for violating the principle of one person, one vote. *Reynolds v. Sims*, 377 U.S. 533, 568 (1964). On remand, a three-judge court found that, in devising remedial maps to correct the malapportionment, the "Legislature intentionally aggregated predominantly Negro counties with predominantly white counties for the sole purpose of preventing the election of Negroes to [State] House membership." *Sims v. Baggett*, 247 F. Supp. 96, 108–09 (M.D. Ala. 1965).
- 132. Following *Reynolds* and the 1970 Census, the Legislature again failed to redistrict and a three-judge federal court was forced to draw new district lines. *Sims v. Amos*, 336 F. Supp. 924, 940 (M.D. Ala. 1972). The court rejected the Alabama Secretary of State's proposed map because of its

racially "discriminatory effect" on Black voters. Id. at 936.

- of the VRA to State House and Senate maps drawn by the Legislature because of their discriminatory effect on Black voters in Jefferson County and the Black Belt. U.S. Dep't of Justice Ltr. to Ala. Attorney General Graddick, May 6, 1982, https://www.justice.gov/sites/default/files/crt/legacy/2014/05/30/AL-1520.pdf. Shortly thereafter, a three-judge court rejected Alabama's proposed interim remedial state maps inpart because Alabama's maps "had the effect of reducing the number of 'safe' black districts" in and near Jefferson County. *Burton v. Hobbie*, 543 F. Supp. 235, 238 (M.D. Ala. 1982).
- 134. After the 1990 census, the State entered a consent decree to resolve a VRA lawsuit filed on behalf of Black voters. *See Brooks v. Hobbie*, 631 So.2d 883, 884 (Ala. 1993).
- 135. Most recently, after the 2010 census, Black voters and legislators successfully challenged a dozen state legislative districts as unconstitutional racial gerrymanders. *See Ala. Legis*. *Black Caucus v. Alabama* ("*ALBC II*"), 231 F. Supp. 3d 1026, 1348-49 (M.D. Ala. 2017).
- 136. Alabama's history of discrimination dates to the state's admission to the union. Before the Civil War, Black people were barred from voting in the state. After the passage of the Reconstruction Acts and Amendments, Alabama was forced to allow Black men access to the franchise, and the 1867 Alabama Constitution granted every male person over the age of 21—who satisfied the citizenship and residency requirements—the right to vote. This meant that for the first time in Alabama's history, Black people voted and held public office.
- 137. In response, white leaders reformed the Democratic party with the intent of "redeeming" the State and re-establishing white supremacy. This was accomplished by using violence to deter Black people from political participation and, once the Redeemers returned to political office, passing racially discriminatory laws to cement their control.

- 138. Between 1868 and 1872, the Ku Klux Klan maintained an active membership in Alabama's rural areas and suppressed the Black vote by beating and killing Republican leaders, burning their homes, lynching Black Americans, and sending bands of armed white men on horseback to break up Republican political rallies and intimidate voters.
- 139. In 1874, Democratic candidates were elected to public office in large numbers, mainly due to the party's use of violence against and intimidation of Black voters. On election day,in Eufaula, Alabama, members of a white paramilitary group known as the White League killed several unarmed Black Republican voters and drove away thousands of voters from the polls.
- 140. The following year, in 1875, the Alabama legislature adopted a new state constitution and passed a series of local laws and ordinances designed to strip Black Americans of the civil rights they enjoyed briefly during Reconstruction.
- 141. Violent intimidation of Black voters continued throughout the 1880s and 1890s, and by the twentieth century white leaders in Alabama had declared Black disenfranchisement a policy goal. At the 1901 Constitutional Convention, 155 white male delegates gathered in Montgomery with the express intention "to establish white supremacy in the State."
- 142. The Convention ratified changes to the constitution that required literacy tests as a prerequisite to registering to vote and mandated payment of an annual \$1.50 poll tax, which was intended to and had the effect of disenfranchising Black voters. *United States v. Alabama*, 252 F.Supp. 95, 99 (M.D. Ala. 1966).
- 143. After the passage of the 1901 Constitution, the number of Black registered voters in Alabama dropped from 180,000 to 3,000.
- 144. Alabama's discriminatory voter registration system, combined with continued violent intimidation, successfully suppressed Black voting in the state for several more generations, with no significant federal intervention until the passage of the VRA in 1965.

- 145. In 1964 and 1965, Alabama's discrimination and brutality against Black voters was on full display in Selma, where Dallas County Sheriff Jim Clark, Alabama state troopers, and vigilantes violently assaulted peaceful Black protesters attempting to gain access to the franchise.
- 146. On March 7, 1965, in what became known as Bloody Sunday, state troopers viciously attacked and brutally beat unarmed peaceful civil rights activists crossing the Edmund Pettus Bridge in Selma, where less than 5 percent of Black voters were registered to vote. Bloody Sunday helped pave the way for the passage of the VRA in 1965 and Alabama was declared a "covered" state under Section 4(b) of the Act.
- Between 1965 and 2013, at least 100 voting changes proposed by Alabama state, county, and city officials were either blocked or altered pursuant to Section 5 of the VRA. U.S. Dep't of Justice, Civil Rights Division, Voting Section, *Voting Determination Letters for Alabama*, https://www.justice.gov/crt/voting-determination-letters-alabama (last updated May 18, 2020). This includes at least 16 objections between 1969 and 2008 in cases where a proposed state or local redistricting plan had the purpose or would have the effect of diminishing the ability of Black voters to elect their candidates of choice. *Id.*; *see* 52 U.S.C. § 10304(b).
- Beyond redistricting, Alabama has employed voting practices that impair Black electoral success. In 1986, for instance, a court found that the state laws requiring numbered posts for nearly every at-large voting system in Alabama had been intentionally enacted to dilute Blackvoting strength, and that numbered posts had the effect of diluting Black voting strength in at-large elections. *Dillard v. Crenshaw Cnty.*, 640 F. Supp. 1347, 1357 (1986). The court also found that from the late 1800s to the 1980s, Alabama had purposefully manipulated the method of electing local governments to prevent Black citizens from electing their preferred candidates. *Id*.
- 149. Ultimately, a defendant class of 17 county commissions, 28 county school boards, and 144 municipalities were found to be employing at-large election systems designed and motivated by

racial discrimination. These cases resulted in settlement agreements requiring about 180 Alabama jurisdictions to adopt new election systems including single-member districts, limited voting, and cumulative voting systems, in an attempt to purge the state's election systems of intentional discrimination. *See* James Blacksher, et. al., *Voting Rights in Alabama: 1982-2006*, 17 S. Cal. Rev. L. & Soc. Just. 249, 264 (2008).

- the State Legislature under Section 2. *See, e.g., Jones v. Jefferson Cnty/ Bd. of Educ.*, No. 2:19-cv-01821, 2019 WL 7500528, at \*4 (N.D. Ala. Dec. 16, 2019) (finding that the at-large multimember district used to elect board members violated Section 2 of the VRA); *Ala. StateConf. of the NAACP v. City of Pleasant Grove*, No. 2:18-cv-02056, 2019 WL 5172371, at \*1 (N.D. Ala. Oct. 11, 2019) (ordering changes to the city's at-large voting system to remedy an alleged violation of the VRA).
- 151. Black voters have successfully challenged other discriminatory Alabama voting laws under Section 2 of the VRA and the Constitution in federal court. *See, e.g.*, *People First of Alabama v. Merrill* ("*People First*"), 491 F. Supp. 3d 1076, 1106-1107 (N.D. Ala. 2020); *Harris v. Siegelman*,695 F. Supp. 517, 530 (M.D. Ala. 1988). For example, the Supreme Court struck down Alabama's discriminatory misdemeanant disfranchisement law, *Hunter v. Underwood*, 471 U.S. 222 (1985),and a state law permitting certain discriminatory annexations, *Pleasant Grove v. United States*, 479 U.S. 462, 466-67 (1987).
- 152. In the wake of *Shelby County v. Holder*, Alabama is the only state in the nation where federal courts have ordered more than one political subdivision to be re-subjected to preclearance review under Section 3(c) of the VRA. *See Jones*, 2019 WL 7500528, at \*4-5; *Allen v. City of Evergreen*, No. 13-0107, 2014 WL 12607819, at \*2 (S.D. Ala. Jan. 13, 2014).
- 153. Since the VRA's passage, "the Justice Department has sent election observers to Alabama nearly 200 different times," and "between 1965 and 2013, more than 100 voting changes

proposed by the State or its local jurisdictions were blocked or altered under Section 5 of the Voting Rights Act." *Milligan*, 2022 WL 265001, at \*70.

154. Alabama also continues to use majority vote requirements, which hinder the opportunity for Black voters to elect candidates of choice on equal terms. Until 2021, some Alabama municipalities used at-large elections with numbered posts, several of which courts have struck down or altered in recent years.

Senate Factor 5: Black Alabamians Continue to Bear the Effects of Past Socioeconomic Discrimination Which Hinders their Ability to Participate Effectively in the Political Process.

- 155. Alabama has a long history of official and private discrimination which predates the state's admission to the union and has been well documented by the federal courts since at least the 1960s. As one federal court explained, Alabama has had an "unrelenting historical agenda, spanning from the late 1800s to [today], to keep its black citizens economically, socially, and politically downtrodden, from the cradle to the grave." *Dillard*, 640 F. Supp. at 1357.
- Alabamians lag behind white residents in many crucial aspects of public life, including employment, income, educational attainment, and access to healthcare. Black Alabamians also disproportionately bear the brunt of the consequences of the state's criminal legal system. All of this discrimination and its vestiges hinder Black Alabamians' ability to participate effectively in the political process.
- after the Supreme Court's decision in *Brown v. Board of Education*. In 1956, after a federal court ordered the segregated University of Alabama to admit a Black woman named Autherine Lucy, white people gathered on campus, burned a cross, and marched through town chanting, "Hey, hey,ho, ho, Autherine has got to go!" Frye Gaillard, *Cradle of Freedom: Alabama and the Movement that Changed America*, 40 (Tuscaloosa: University of Alabama Press, 2004).

- 158. Desegregation litigation continues in Alabama today. A December 2014 report found that 54 Alabama school districts remain under desegregation orders as they still have not satisfied their constitutional obligations to integrate public schools and eliminate the vestiges of racial discrimination. *People First*, 491 F. Supp. 3d at 1108. For example, in 2018, in a case challenging the attempt by the City of Gardendale, which is 85% white, to form a school district separate from Jefferson County's more racially diverse district, the Eleventh Circuit affirmed a finding that "race was a motivating factor" in the city's effort. *Stout v. Jefferson Cnty. Bd. of Ed.*,882 F.3d 988, 1007–09 (11th Cir. 2018).
- 159. Alabama's constitution contained, until at least 2022, language that mandates separate schools for Black and white students after a majority of voters rejected repeal attempts in 2004 and 2012. Although the provision has not been enforceable for decades, its underlying prejudice continues to shape ongoing educational inequality.
- Alabama was the first state ever to be subjected to a statewide injunction prohibiting the state from discriminating on the basis of race in the operation of its public schools. *Lee v. Macon Cnty. Bd. of Ed.*, 267 F. Supp. 458 (M.D. Ala.), *aff'd sub nom. Wallace v. United States*, 389 U.S. 215 (1967). The order resulted from the court's finding that the State Board of Education, through Governor George Wallace, had previously wielded its powers to maintain segregation across the state. *Id.* For decades, state officials ignored their duties under the statewide desegregation order. *See Lee v. Lee Cnty. Bd. of Educ.*, 963 F. Supp. 1122, 1128–30 (M.D. Ala. 1997). The state did not satisfy its obligations to remedy the vestiges of segregation under this order until as late as 2007. *Lee v. Lee Cnty. Bd. of Educ.*, 476 F. Supp. 2d 1356 (M.D. Ala. 2007).
- 161. Alabama's institutions of higher education similarly remain plagued by the "vestiges of segregation," decades after Alabama colleges and universities were court-ordered to desegregate. *Knight v. Alabama*, 787 F. Supp. 1030 (N.D. Ala. 1991). In 1991, a trial court in *Knight v. Alabama* found that Alabama remained obligated to eliminate the lingering and continued effects of segregation

and discrimination in the University of Alabama and Auburn University, as well as their proposed satellites, to try to recruit Black students to those schools, and to recruit white students to the state's Historically Black Colleges and Universities (HBCUs). In 1995, the trial court issued a remedial decree analogous to the statewide injunction issued in *Lee v. Macon*, the implementation of which the court would oversee for over a decade. *Knight v. State of Ala.*, 900 F. Supp. 272 (N.D. Ala. 1995). And Alabama did not satisfy its obligations under the *Knight* order until as late as 2006. *Knight v. Alabama*, 469 F. Supp. 2d 1016 (N.D. Ala. 2006).

- 162. Today, after increasing for many years, Black student enrollment in the state's higher education institutions has drastically declined. For example, Black enrollment at Auburn University peaked 14 years ago with Black students making up 8.7 percent of the student body. In 2021, the number of Black students in the freshman class at Auburn was a mere 3.2%. Drake Pooley, *Why Has Black Enrollment Fallen at an Elite Southern University?* N.Y. Times (Sept. 17, 2021).
- 163. In 2016, all 76 of the schools labeled "failing" by Alabama were majority-Black schools, and Black students constituted 91% of those Alabama students who were enrolled in "failing" public schools.
- 164. More than 16% of Black adults in Alabama over the age of 25 have not completed high school, compared to 11.4% of white adults. For the same age group, only 17.3% of Black Alabamians hold a bachelor's degree or a higher qualification, compared to 28.3% of white adults. U.S. Census Bureau, Table S0201, 1-year 2018 American Community Survey.
- Alabama also has a persistent history of denying its Black residents' equal access to employment opportunities. More than one quarter (27.7%) of Black Alabamians live in poverty compared to only 11.3% of white Alabamians. *Id*.
- 166. The unemployment rate among Black people over the age of 16 in Alabama is morethan double the rate among white residents of the same age. And of those adults who are employed, Black

Alabamians are more likely to work in lower paying jobs than white workers: 20.7% of Black employees work in service occupations compared to 14.8% of whites. *Id*.

- 167. In Alabama, Black households also have fewer economic resources. The median household income for Black families is \$33,503 compared to \$58,257 for white households. *Id*.
- 168. Black Alabamians are significantly more likely to rent their home and to lack a vehicle than white Alabamians. About one in eight Black households (12.7%) lack access to a vehicle, while only 3.9% of white households lack a vehicle. *Id.* While 76.1% of white Alabamiansare homeowners, only 49.9% of Black Alabamians own their homes. *Id.*
- 169. About 19% of Black households lack a computer, smartphone, or tablet versus only about 11% of white households. *Id.* Black families are also less likely to have broadband internet access—29.6% compared to 17.2% of white households. *Id.*
- 170. Rampant and overt discrimination in education works in tandem with discrimination against Black people in employment in Alabama. In 2019, there were 2,108 claims of employment discrimination submitted to the U.S. Equal Employment Opportunity Commission ("EEOC") from Alabama, of which 45.1% were based on race the highest percentage of any state in the United States. U.S. Equal Employment Opportunity Commission, 2019 EEOC Charge Receipts for AL, https://www.eeoc.gov/statistics/enforcement/charges-by-state/AL; United States Census Bureau, Quick Facts, http://www.census.gov/quickfacts/table/PST045215/00,01. Alabama's race-based claims accounted for 2.9% of the race-based claims received by the EEOC in the entire country and Alabama's color-based claims represented 2.2% of the EEOC's color-based claims in the country, even though in 2020 Alabama accounted for only 1.5% of the national population.
- 171. Income and education are independently important, but both also have a significant impact on political participation rates, which remains persistently lower among Black than amongwhite Alabamians.

- Racial discrimination also exists in the healthcare system. Alabama has one of the highest maternal mortality rates in the country. In 2019, the infant mortality rate for Black infants was 12.0 deaths per 1,000 live births, which is more than twice the white infant mortality rate of 5.6 deaths. Ala. Public Health, *Alabama Infant Mortality Rate Shows Slight Uptick in 2019*, Dec. 16, 2020, https://www.alabamapublichealth.gov/news/2020/12/16.html. As a gynecologic oncologist in Mobile recently stated, "It is more lethal to be Black and pregnant in Alabama than in some poor countries." Eyal Press, *A Preventable Cancer Is on the Rise in Alabama*, The New Yorker (Mar. 30, 2020), https://www.newyorker.com/magazine/2020/04/06/a-preventable-cancer-is-on-the-rise-in-alabama.
- 173. The life expectancy of Black Alabamians (72.9 years) is significantly shorter thanthat of white Alabamians (76 years). In Alabama's Black Belt, researchers have found that Black women, compared to white women, are more than twice as likely to die from cervical cancer. *Id*.
- 174. In Lowndes County—part of the Montgomery statistical metropolitan area—scientists at the National School of Tropical Medicine at Baylor College of Medicine documented high rates of hookworm infections among residents from exposure to raw sewage and inadequate wastewater management. A disease long thought to have been eradicated in the United States, hookworm infections cause anemia, iron deficiencies, cognitive delay, and stunted growth in children. The peer-reviewed study published in the *American Journal of Tropical Medicine and Hygiene* found that more than one in three Lowndes County residents tested positive for traces of hookworm. Equal Justice Initiative, *Researchers FindHookworm Infection Linked to Extreme Poverty in Rural Alabama*, https://eji.org/news/researchers-find-hookworm-infection-linked-extreme-poverty-rural-alabama/.
- 175. On November 9, 2021, the U.S. Department of Justice announced an investigation into the wastewater disposal and infectious disease and outbreaks programs of the Alabama Department of Public Health and the Lowndes County Health Department. The investigation is examining whether the Alabama and Lowndes County Health Departments operate their onsite wastewater disposal

program and infectious diseases and outbreaks program in a manner that discriminates against Black residents in violation of Title VI of the Civil Rights Act of 1964. *See* U.S. Dep't of Justice Office of Public Affairs, *Justice Department Announces Environmental Justice Investigation into Alabama Department of Public Health and Lowndes County Health Department* (last updated Nov. 9, 2021), https://www.justice.gov/opa/pr/justice-department- announces-environmental-justice-investigation-alabama-department-public.

176. The COVID-19 public health crisis that began in 2019 and the deaths associated with the novel and deadly respiratory virus have fallen most heavily on Black Alabamians as a result of centuries of discrimination against Black people in all areas of life in Alabama, including in health, income, and employment. Kesha Moore, COVID-19 Vaccinations In Alabama: Protecting and Perpetuating Racial Divide, **NAACP** Legal Defense Fund (Apr. 2021), https://www.naacpldf.org/naacp-publications/ldf-blog/covid-19-vaccinations-in-alabama-protectingand-perpetuating-a-racial-divide/. The continued effects of discrimination in Alabama are further evidenced by the fact that Black Alabamians have the highest rates of COVID-19 cases and disproportionately account for COVID-19 deaths. The COVID Tracking Project Alabama: All Race & Ethnicity Data, The Atlantic, https://covidtracking.com/data/state/alabama/race-ethnicity (last updated March 7, 2021).

177. These "disparities hinder Black Alabamians' opportunity to participate in the political process today." *Milligan*, 2022 WL 265001, at \*71. Because "white Alabamians tend to have more education and therefore higher income" than Black Alabamians, "they tend to be better able than Black Alabamians to afford a car, internet service, a personal computer, or a smart phone; take time off from work; afford to contribute to political campaigns; afford to run for office; [and] have access to better healthcare," and "[e]ducation has repeatedly been found to correlate with income [and] independently affects citizens' ability to engage politically." *Id.* (cleaned up).

178. Not surprisingly, significant racial disparities in voter turnout and voter registration rates remain, with the 2020 election in Alabama revealing that 70.6% of Non-Hispanic white people and 61% of Black people were registered to vote, and a similar disparity in voter turnout.

#### Senate Factor 6: Overt and Subtle Racial Appeals Continue in Political Campaigns.

- 179. In the last decade, both overt and subtle racial appeals have defined political campaigns in Alabama. In 2011, at a town hall meeting, Alabama Congressman Mo Brooks statedthat "[he] will do anything short of shooting [undocumented immigrants]" to remove them from the United States. He has also repeatedly claimed that "Democrats are waging a 'war on whites,'" which is an "obvious and overt appeal[] to race." *Milligan*, 2022 WL 265001, at \*72.
- 180. In the 2017 special election for the U.S. senate seat vacated by Jeff Sessions, then-candidate Roy Moore told a group of people in Jackson, Alabama that the VRA created new rightsand "today we've got a problem." When asked to speak about a time when America was great, Moore replied, "I think it was great at the time when families were united—even though we had slavery—they cared for one another . . . Our families were strong, our country had direction."
- In the 2018 election for Chief Justice of the Alabama Supreme Court, at least two campaign ads run by Chief Justice Tom Parker were characterized by racial appeals. In one of his campaign ads, Chief Justice Parker, a white candidate, declared that he opposes "the leftist mob tr[ying] to destroy our society" and featured a clip of Congresswoman Maxine Waters. *Ala. State Conf. of NAACP*, 2020 WL 583803, at \*56. A court recently found that this statement alongside images of Congresswoman Waters, a Black congresswoman from California who had no reason to appear in an ad for an Alabama judicial election, shows that "one of the motives of the ad was to draw attention to race." *Id.* In another of Justice Parker's ads, he targeted immigrant communities: "It's an invasion. What happens if they make it to Alabama?" *Id.* The ad then showed what appeared to be people of color trying to cross the southern border and concluded with a declaration that Justice Parker "stand[s] up

for what we believe" and "stand[s] with us." Id.

182. In 2020, former congressman and then Senate candidate Bradley Byrne released a video "of a white man narrating as images of prominent persons of color (and only persons of color) are juxtaposed with images of the 9/11 terrorist attacks, in or on or hovering above a crackling fire," which "could be understood as a racial appeal." *Milligan*, 2022 WL 265001, at \*72.

#### Factor 7: Black Alabamians Remain Woefully Underrepresented in Public Office.

- 183. Black people in Alabama remain underrepresented, as a proportion of the population, in public office.
- 184. Even though Black people comprise approximately 27% of Alabama's population, only one of seven or approximately 14% of Alabama's congressional representatives is Black. The number of majority-Black congressional districts has remained constant since 1992, before which there had never been a Black congressional representative from Alabama in the twentieth century. Likewise, only 7 of 35 or 20% of Alabama's state senators are Black.
- 185. None of the current statewide elected officials are Black. Only two Black people have ever been elected to statewide office. In both instances, the office was associate justice of the Alabama Supreme Court. In 1982 and 1988, the late Justice Oscar W. Adams, Jr. was elected to two consecutive terms; and, in 1994, Justice Ralph D. Cook won an unopposed statewide election. In 2000, both Justice Cook and the then-recently appointed Justice John England, a Black person, lost elections to white candidates.
- 186. As of 2015, there were 757 local Black elected officials in Alabama, making up only 16.7% of elected offices.
- 187. Alabama has never had a Black governor or a Black senator representing the state in the U.S. Senate.

- 188. There are currently no Black Republicans in either the state Senate or in any statewide elective positions.
- 189. "[N]early all of [the] success [of Black candidates] is attributable to the creation of majority-Black districts to comply with federal law." *Milligan*, 2022 WL 265001, at \*69.

#### Senate Factor 8: Elected Officials are Unresponsive to the Needs of Black Alabamians.

- 190. Black Alabamians' lack of representation in public office has contributed to the failure of elected officials to respond to the particularized needs of the Black community. The Alabama Legislature rejected requests to expand Medicaid under the Affordable Care Act despitethe racial gap in insurance coverage. Expanding Medicaid would have insured an additional 220,000 Alabamians, particularly benefiting Black residents. This disparity in healthcare and insurance coverage contributed to the vulnerability of Black Alabamians when the novel coronavirus surfaced in early 2020. *People First*, 491 F. Supp. 3d at 1109.
- 191. Alabama's elected officials have also been unresponsive to the needs of Black Alabamians in other areas of government services. In 2014, following the Supreme Court's decision in Shelby County v. Holder, Alabama's photo identification law went into effect; and in 2015, the State announced that it was closing 31 of 75 driver license offices throughout Alabama. The planned closures overwhelmingly affected Black Alabamians, as the State specifically concentrated closures in the Black Belt. This decision was ultimately reversed as part of a settlement after the U.S. Department of Transportation determined that the closures had discriminated against Black people in violation of Title VI of the Civil Rights Act. See Mem. Agreement Between the U.S. Department of Transportation and the Alabama Law Enforcement Agency (Dec. 22, 2016), https://www.transportation.gov/sites/dot.gov/files/docs/ALEA US DOTSigned MOA 0.PDF.

Senate Factor 9: The justifications for drawing the current Senate Districts in Montgomery are Tenuous.

192. As explained above, under the current configuration of Senate districts in Montgomery, traditional districting principles can justify neither the State's packing of Black voters into District 26 in much higher numbers than necessary to elect candidates of choice, nor the surgical extraction of white populations from the city core into District 25. Plaintiffs' exemplar map demonstrates how compliance with traditional districting principles can produce a map not defined by packing.

Black Alabamians Do Not Hold a Roughly Proportional Number of State Senate Seats Compared to their Population.

193. Evidence of "proportionality—defined as the relationship between the number of majority-minority voting districts and the minority group's share of the relevant population—is *always* relevant evidence in determining vote dilution, but is *never* itself dispositive." *Johnson v. De Grandy*, 512 U.S. 997, 1025 (1994) (O'Connor, J. concurring).

194. In Alabama, Black voters form majorities in 8 of 35 State Senate Districts, or approximately 22.85% of districts. By contrast, Black Alabamians make up 27.16% of the State's population. Therefore, there is a deficit of almost 4.5% between majority-Black VAP Senate seats and the Black population, meaning a lack of rough proportionality exists.

#### **CLAIMS FOR RELIEF**

#### **Count One**

# SB1's violations the Fourteenth Amendment to the U.S. Constitution U.S. Const. amend. XIV; 42 U.S.C §1983 (Racial Gerrymandering)

195. The allegations contained in the preceding paragraphs are alleged as if fully set forth herein.

196. The Fourteenth Amendment to the U.S. Constitution provides in relevant part: "No

State shall make or enforce any law which shall abridge the privileges or immunities of citizens of the United States; nor shall any State deprive any person of life, liberty, or property, without due process of law; nor deny to any person within its jurisdiction the equal protection of the laws." U.S. Const. amend. XIV, § 2.

- 197. State Senate Districts 7, 18–20, and 25–26 were drawn using race as a predominant factor in determining their boundaries, as detailed above.
- 198. The use of race in the challenged districts was not narrowly tailored to advance compliance with Section 2 of the Voting Rights Act because Black voters and other voters of colorwere either packed into districts in numbers substantially higher than necessary to elect candidates of choice or cracked across multiple districts to prevent the formation of a majority-minority district or minority-opportunity district.
- 199. Because these districts separate individuals because of their race in a manner not narrowly tailored to advance a compelling governmental interest, they harm Individual Plaintiffs and Organizational Plaintiffs' members who live in the challenged districts and violate the rights guaranteed to them by the Equal Protection Clause of the Fourteenth Amendment to the Constitution of the United States.

# Count Two HB2's violations of the Fourteenth Amendment to the U.S. Constitution U.S. Const. amend. XIV; 42 U.S.C §1983 (Racial Gerrymandering)

- 200. The allegations contained in the preceding paragraphs are alleged as if fully set forth herein.
- 201. The Fourteenth Amendment to the U.S. Constitution provides in relevant part: "No State shall make or enforce any law which shall abridge the privileges or immunities of citizens of the United States; nor shall any State deprive any person of life, liberty, or property, without due

process of law; nor deny to any person within its jurisdiction the equal protection of the laws."

- U.S. Const. amend. XIV, § 2.
- 202. State House of Representatives Districts 52, 54–55, 57–63, and 70–72 were drawn using race as a predominant factor in determining their boundaries, as detailed above.
- 203. The use of race in the challenged districts was not narrowly tailored to advance compliance with Section 2 of the Voting Rights Act because Black voters and other voters of colorwere either packed into districts in numbers substantially higher than necessary to elect candidates of choice or cracked across multiple districts to prevent the formation of a majority-minority district or minority opportunity district.
- 204. Because these districts separate individuals because of their race in a manner not narrowly tailored to advance a compelling governmental interest, they harm Individual Plaintiffs and Organizational Plaintiffs' members who live in the challenged districts and violate the rights guaranteed to them by the Equal Protection Clause of the Fourteenth Amendment to the Constitution of the United States.

## Count Three SB1's violations of Section 2 of the Voting Rights Act of 1965 52 U.S.C §10301 (Vote Dilution)

- 205. The relevant allegations contained in the preceding paragraphs are alleged as if fully set forth herein.
- 206. Voting in Alabama is racially polarized. Black voters in Alabama, including in Montgomery, are politically cohesive and overwhelmingly support the same candidates in legislative and statewide elections. By contrast, the white majority usually votes as a bloc in legislative and statewide elections with the usual result of defeating Black voters' candidates of choice.
  - 207. In addition, Black voters in Alabama are sufficiently numerous and geographically

compact enough to form nine majority-BVAP Alabama Senate districts.

- 208. Moreover, considering the totality of the circumstances in Alabama, Plaintiffs, Black Alabamians, and organizations of which they are a part have less opportunity than other members of the Alabama electorate to participate in the political process and to elect representatives of their choice to the Alabama Senate.
- 209. Among other factors, there is a long history and ongoing pattern of discrimination in voting, education, employment, health, and other areas in Alabama that effect Black voters' ability to participate equally in the political process, Black voters are underrepresented in the state's legislative delegation, recent political campaigns have been characterized by overt and subtle racial appeals, the Legislature has been unresponsive to the particular concerns of Black voters, and the justifications for drawing the State Senate districts in Montgomery to pack Black voters are tenuous.
- 210. These facts, as well as the particular circumstances surrounding the adoption of SB 1 by the Alabama Legislature, demonstrate that the Legislature adopted the 2021 Alabama Senate redistricting plan with the intent and the result of diluting Black voter strength in violation of Section 2 of the VRA, 52 U.S.C. § 10301.
- 211. Plaintiffs have no adequate remedy at law other than the judicial relief sought in this case. The failure to temporarily and permanently enjoin the conduct of elections under SB 1 and order the creation of an additional majority-minority state Senate district in SD 25 will irreparably harm Plaintiffs by subjecting them to racial vote dilution.

#### PRAYER FOR RELIEF

WHEREFORE, Plaintiffs respectfully request that the Court:

- A. Declare the challenged districts adopted in SB 1 and HB 2 to be unconstitutional as violating the Fourteenth Amendment to the United States Constitution as racial gerrymanders;
- B. Declare the State Senate districting plan adopted in SB 1 a violation of Section 2 of the Voting Rights Act of 1965;
- C. Preliminarily and permanently enjoin the Defendants and their agents from holding elections in the challenged districts adopted in HB 2 and SB 1 and any adjoining districts necessary to remedy the constitutional and Voting Rights Act violations;
- D. Set a reasonable deadline for the State of Alabama to adopt and enact constitutional and VRA-compliant districting plans for State House and State Senate that remedy the unconstitutional gerrymanders and Voting Rights Act violations;
- E. Award Plaintiffs their costs, expenses, disbursements, and reasonable attorneys' fees incurred in bringing this action pursuant to and in accordance with 52 U.S.C. § 10310(e) and 42 U.S.C. § 1988(b);
- F. Retain jurisdiction over this matter until all Defendants have complied with all orders and mandates of this Court;
- G. Retain jurisdiction over this matter and require all Defendants to subject future State House and State Senate redistricting plans for preclearance review from this court or the U.S. Attorney General under Section 3(c) of the VRA, 52 U.S.C. § 10302(c);
- H. Grant such other and further relief as the Court may deem just and proper.

#### DATED this 30th day of June 2023.

#### /s/ LaTisha Gotell Faulks

LaTisha Gotell Faulks (ASB-1279-I63J) AMERICAN CIVIL LIBERTIES UNION OF ALABAMA P.O. Box 6179 Montgomery, AL 36106-0179 (334) 265-2754 tgfaulks@aclualabama.org kwelborn@aclualabama.org

#### /s/ Deuel Ross

Deuel Ross\*
NAACP LEGAL DEFENSE &
EDUCATIONALFUND, INC.
700 14th Street N.W. Ste. 600
Washington, DC 20005
(202) 682-1300
dross@naacpldf.org

Leah Aden\*
Stuart Naifeh\*
Kathryn Sadasivan (ASB-517-E48T)
NAACP LEGAL DEFENSE &
EDUCATIONALFUND, INC.
40 Rector Street, 5th Floor
New York, NY 10006
(212) 965-2200
laden@naacpldf.org
snaifeh@naacpldf.org
ksadasivan@naacpldf.org

David Dunn\*
HOGAN LOVELLS US LLP
390 Madison Avenue
New York, NY 10017
(212) 918-3000
david.dunn@hoganlovells.com

#### Respectfully submitted,

#### /s/ Davin M. Rosborough

Davin M. Rosborough\*
Julie A. Ebenstein\*
Dayton Campbell-Harris\*
AMERICAN CIVIL LIBERTIES
UNION FOUNDATION
125 Broad St.
New York, NY 10004
(212) 549-2500
drosborough@aclu.org
jebenstein@aclu.org
dcampbell-harris@aclu.org

#### /s/ Sidney Jackson

Sidney Jackson (ASB-1462-K40W)
Nicki Lawsen (ASB-2602-C00K)
WIGGINS, CHILDS, PANTAZIS, FISHER & GOLDFARB
301 19th Street
North Birmingham, AL 35203
(205) 314-0500
sjackson@wigginschilds.com
nlawsen@wigginschilds.com

#### /s/ Jack Genberg

Jack Genberg\*
SOUTHERN POVERTY LAW CENTER
PO Box 1287
Decatur, GA 30031
(404) 521-6700
jack.genberg@splcenter.org

Jessica L. Ellsworth\*
Shelita M. Stewart\*
HOGAN LOVELLS US LLP
555 Thirteenth Street, NW
Washington, DC 20004
(202) 637-5600
jessica.ellsworth@hoganlovells.com
shelita.stewart@hoganlovells.com

Blayne R. Thompson\*
HOGAN LOVELLS US LLP
609 Main St., Suite 4200
Houston, TX 77002
(713) 632-1400
blayne.thompson@hoganlovells.com

Michael Turrill\*
Harmony R. Gbe\*
HOGAN LOVELLS US LLP
1999 Avenue of the Stars
Suite 1400
Los Angeles, CA 90067
(310) 785-4600
michael.turrill@hoganlovells.com
harmony.gbe@hoganlovells.com

### Attorneys for Plaintiffs

Anthony Ashton\*
Anna-Kathryn Barnes\*
NATIONAL ASSOCIATION FOR THE
ADVANCEMENT OF COLORED PEOPLE
(NAACP)
4805 Mount Hope Drive
Baltimore, MD 21215
(410) 580-5777
aashton@naacpnet.org
abarnes@naacpnet.org

Attorneys for Plaintiff Alabama State Conference of the NAACP

\*Admitted pro hac vice

# **CERTIFICATE OF SERVICE**

I hereby certify that I have electronically filed a copy of the foregoing with the Clerk of Court using the CM/ECF system which provides electronic notice of filing to all counsel of record.

This the 30th day of June, 2023.

/s/ Davin Rosborough